Zuse Institute Berlin



Takustr. 7 14195 Berlin Germany

Gregor $Hendel^1$

Adaptive Large Neighborhood Search for Mixed Integer Programming

¹ 0000-0001-7132-5142

ZIB Report 18-60 (December 2018)

Zuse Institute Berlin Takustr. 7 14195 Berlin Germany

Telephone: +49 30-84185-0 Telefax: +49 30-84185-125

E-mail: bibliothek@zib.de URL: http://www.zib.de

ZIB-Report (Print) ISSN 1438-0064 ZIB-Report (Internet) ISSN 2192-7782

Adaptive Large Neighborhood Search for Mixed Integer Programming

Gregor Hendel*

December 18, 2018

Abstract

Large Neighborhood Search (LNS) heuristics are among the most powerful but also most expensive heuristics for mixed integer programs (MIP). Ideally, a solver learns adaptively which LNS heuristics work best for the MIP problem at hand in order to concentrate its limited computational budget.

To this end, this work introduces Adaptive Large Neighborhood Search (ALNS) for MIP, a primal heuristic that acts a framework for eight popular LNS heuristics such as Local Branching and Relaxation Induced Neighborhood Search (RINS). We distinguish the available LNS heuristics by their individual search domains, which we call neighborhoods. The decision which neighborhood should be executed is guided by selection strategies for the multi armed bandit problem, a related optimization problem during which suitable actions have to be chosen to maximize a reward function. In this paper, we propose an LNS-specific reward function to learn to distinguish between the available neighborhoods based on successful calls and failures. A second, algorithmic enhancement is a generic variable fixing priorization, which ALNS employs to adjust the subproblem complexity as needed. This is particularly useful for some neighborhoods which do not fix variables by themselves. The proposed primal heuristic has been implemented within the MIP solver SCIP. An extensive computational study is conducted to compare different LNS strategies within our ALNS framework on a large set of publicly available MIP instances from the MIPLIB and Coral benchmark sets. The results of this simulation are used to calibrate the parameters of the bandit selection strategies. A second computational experiment shows the computational benefits of the proposed ALNS framework within the MIP solver SCIP.

1 Introduction

Mixed integer programming (MIP) is a powerful modeling paradigm with numerous relevant industrial applications in scheduling, production planning, traffic optimization [8] and countless more. For solving their models, many practitioners rely on state-of-the-art commercial or noncommercial general purpose MIP solvers such as CPLEX [12], XPress [35], SCIP [1, 22], or CBC [10], all of which employ a variant of the branch-and-bound algorithm [13, 29]. As the branch-and-bound algorithm by itself may be quite slow to provide good solutions, a rich set of *primal heuristic algorithms* has been proposed to improve the primal convergence [5] of the solvers. Primal heuristics can be further classified [2] into rounding algorithms, diving and objective

^{*}Zuse Institute Berlin, Takustr. 7, 14195 Berlin, Germany, hendel@zib.de

diving heuristics and feasibility-pump [2, 18] procedures, and finally Large Neighborhood Search (LNS) heuristics such as *Relaxation Induced Neighborhood Search* (RINS) [14]. LNS heuristics typically restrict the search space of an input MIP instance to a particular neighborhood of interest. The resulting *auxiliary problem* (cf. Definition 1) is again a MIP, which is then partially solved by a branch-and-bound algorithm under reasonable working limits, and eventual solutions are kept for the main search process. Many different LNS techniques have been proposed in recent years [15, 14, 33, 21, 6, 17]. Their computational effort makes it impractical to apply all of them frequently within the solver. Since a priori, it is unclear which approach might work best for a concrete problem instance, the solver ideally learns during the solving process which LNS heuristics should be applied, and more importantly, which ones can be deactivated.

Following this line of thought, we propose Adaptive Large Neighborhood Search (ALNS) for MIP. We address in particular the question how to select from the set of available neighborhoods, which are introduced in Section 2. In Section 3, we propose a suitable reward function for LNS heuristics to learn to discriminate between the neighborhoods during the search. We also propose a generic variable fixing scheme that can be used to extend the set of fixed variables within a selected neighborhood to reach a target fixing rate. This has a particular impact on LNS heuristics that do not fix variables by themselves and may hence be too expensive on larger problems, such as, e.g., Local Branching [15] (cf. Section 2.2).

The framework is obliged to trade off between exploration and exploitation, because only one neighborhood is selected and evaluated at a specific call. Such a selection scenario is also referred to as *multi armed bandit problem*, in which a player tries to maximize their reward by playing one available action at a time and observing the particular reward of this action only. We review three selection algorithms for the multi-armed bandit problem in Section 4. Two numerical experiments are presented in Section 5, a first one to tune the selection process of the ALNS heuristic, and a second experiment to show that ALNS improves the MIP performance of SCIP on a large set of publicly available benchmark instances from the collections of MIPLIB [7, 3, 27] and Cor@1 [11].

1.1 Related Work

The notion of an Adaptive Large Neighborhood Search has already been coined in the literature, particularly in the context of Constraint Programming, where ALNS is usually tailored to a particular application. The authors [28] were the first to describe an adaptive LNS technique for single-mode scheduling problems, which selects from a finite set of so-called search operators, which are a CP analogue to the neighborhoods for general MIP (see Section 2). Building upon their method, ALNS has also been applied for different types of Vehicle Routing Problems, see [32] for an overview. Throughout the remainder of this article, we will shortly write "ALNS" to denote our proposed "ALNS for MIP".

A different, MIP specific approach to learn how to run heuristics has been recently proposed in [26]. Their work uses logistic regression to predict the probability of success for different diving heuristics. The prediction is based on state information about the current node and the overall search. Their approach is fundamentally different from our proposed method in that it learns one regression for each individual diving heuristic, but does not attempt to prioritize between them.

The first use of bandit related ideas inside MIP solvers [34] concerns the integration of a node selection rule into CPLEX. This node selection approach balances exploration and exploitation of the solution process inspired by a successful method for game search trees, which is related to the Upper Confidence Bounds selection algorithm [9], which is explained in Section 4.1.

2 Large Neighborhood Search Heuristics for MIP

T

We propose Adaptive Large Neighborhood Search in the context of mixed-integer programs (MIPs). A MIP *P* is an optimization problem of the form

min
$$c^{T}x$$

s.t. $Ax \ge b$
 $l \le x \le u$
 $x \in \{0,1\}^{n_b} \times \mathbb{Z}^{n_i - n_b} \times \mathbb{Q}^{n - n_i}$
(MIP)

in *n* variables and *m* linear constraints, which are defined by a matrix $A \in \mathbb{Q}^{m,n}$ and a *right hand side* $b \in \mathbb{Q}^m$. Every variable x_j , $j \in \{1, ..., n\}$ has an *objective coefficient* $c_j \in \mathbb{Q}$ and *a lower and upper bound* denoted by $l_j \in \mathbb{Q} \cup \{-\infty\}$ and $u_j \in \mathbb{Q} \cup \{+\infty\}$, respectively. Finally, without loss of generality, the first n_i variables are further constrained that they must take integer solution values. These are called the *integer variables* of *P*. An important subset of the integer variables are the $n_b \leq n_i$ binary variables with a $\{0,1\}$ -domain. The shorthand notations for binary variables and nonbinary integer variables, which are called *general integer variables*, are $N_b = \{1, ..., n_b\}$ and $N_i = \{n_b + 1, ..., n_i\}$, respectively. Binary variables are often used to model highly relevant yes/no-decisions in an optimization scenario such as, e.g., if a facility should be built at a certain location. Therefore, binary variables often receive a prioritized treatment by the neighborhoods in Sections 2.1 and 2.2. Every point of \mathbb{Q}^n satisfying all of the above constraints is called a *solution* of *P*, and the set of all solutions of *P* is denoted by \mathscr{S}_P .

Dropping all integrality restrictions yields the *LP relaxation* of *P*. It is well known that (MIP) in the presented general form is \mathcal{NP} -hard to solve, which is why all modern MIP solvers employ some form of *branch-and-bound* algorithm [29, 13]. In essence a clever enumeration, the branch-and-bound algorithm repeatedly partitions the search space of an input MIP *P*, mainly guided by integer variables with noninteger (fractional) values in the solution x^{lp} to its LP relaxation. Since the LP relaxation has fewer constraints than *P* and hence a broader feasible region, its optimal objective value $c^T x^{lp}$ is a lower bound to the *optimal value* c^* of *P*. If, in addition, the LP solution satisfies the integrality requirements $x_j^{lp} \in \mathbb{Z} \ \forall j \in \{1, \dots, n_i\}$, then $c^T x^{lp} = c^*$ and x^{lp} is an optimal solution for *P*. The minimum lower bound of all unprocessed subproblems is called the *dual bound* and denoted by c^{dual} .

In practice, however, the LP relaxation mostly provides feasible solutions only at deeper levels, ie. later stages of the search tree. Many different primal heuristic algorithms have been proposed to overcome this weakness, which are highly diverse in the computational effort they require. Starting from simple and fast heuristics [24] that attempt to construct feasible solutions by rounding the LP solution, a higher computational effort is usually required by diving or feasibility-pump [18] like procedures, which solve modified LP relaxations. At the most expensive end of the scale lies the

class of *Large Neighborhood Search* (LNS) heuristics that solve an *auxiliary problem* with branch-and-bound techniques.

Definition 1 (Auxiliary problem) Let P be a MIP with n variables. For a polyhedron $\mathcal{N} \subseteq \mathbb{Q}^n$ and objective coefficients $c_{aux} \in \mathbb{Q}^n$, a MIP P^{aux} defined as

$$\min\left\{c_{aux}^T x \mid x \in \mathscr{S}_P \cap \mathscr{N}\right\} \tag{1}$$

is called an auxiliary problem of P. The polyhedron \mathcal{N} is called neighborhood.

In other words, P^{aux} has the same number of variables (columns) as the original MIP P. Its solution set is a subset of \mathscr{S}_P . Hence, every solution to P^{aux} is a solution for P. Definition 1 requires \mathscr{N} to be a polyhedron, i.e., it should be expressed by a finite set of inequalities. The definition includes $\mathscr{N} = \mathbb{Q}^n$. Each neighborhood has its associated auxiliary objective function, which can be different from the main objective function of P.

There are only a few different types of neighborhoods typically used. All LNS heuristics have in common that they solve auxiliary problems around a set of reference points to either provide a first solution or, as in most cases, an improvement to the current incumbent solution. One of the most common classes of neighborhoods is derived by considering a set of reference points and fixing integer variables whose values are integer and agree on all those points.

Definition 2 (Fixing neighborhood) *Let P be a MIP with n variables and n_i \le n integer variables. Let \mathcal{M} \subseteq \{1, ..., n_i\} and x^* \in \mathbb{Q}^n. A fixing neighborhood*

$$\mathscr{N}^{fix}(\mathscr{M}, x^*) := \left\{ x \in \mathbb{Q}^n \, | \, x_j = x_j^* \, \forall j \in \mathscr{M} \right\}$$

fixes the subset \mathcal{M} to their values in x^* .

Definition 3 (Matching set) For $k \ge 1$, let $X = \{x^1, \ldots, x^k\} \subset \mathbb{Q}^n$ with $x^i \ne x^{i'} \quad \forall i \ne i' \in \{1, \ldots, k\}$. The matching set

$$\mathscr{M}^{=}(X) := \left\{ j \in \{1, \dots, n_i\} \, | \, x_j^i = x_j^1 \, \forall i \in \{1, \dots, k\} \right\}$$

describes all integer variable indices whose values agree on X. We call X the set of reference points.

Combining Definitions 2 and 3 is very popular for constructing auxiliary problems. Starting from a set of reference points $X = \{x^1, ..., x^k\}$, a fixing neighborhood is obtained with the help of the matching set of X. Since all points in X agree on their matching set $\mathcal{M}^{=}(X)$, the same fixing neighborhood is obtained regardless of the an-chor point

$$\mathscr{N}^{\mathrm{fix}}\left(\mathscr{M}^{=}(X), x^{1}\right) = \mathscr{N}^{\mathrm{fix}}\left(\mathscr{M}^{=}(X), x^{i}\right) \quad \forall i \in \{1, \dots, k\}.$$

It should be noted that whenever a set of reference points *X* contains at least one solution $x \in \mathscr{S}_P$, the auxiliary MIP defined by the fixing neighborhood of the matching set is feasible because $x \in \mathscr{S}_P \cap \mathscr{N}^{\text{fix}}(\mathscr{M}^=(X), x)$.

The task of finding an improving solution can be easily incorporated into Definition 1. Assume that an incumbent solution $x^{inc} \in \mathscr{S}_P$ and a dual bound c^{dual} are

already available, and let a given neighborhood $\mathcal{N} \subseteq \mathbb{Q}^n$ contain some nonimproving solutions. For $\delta \in (0, 1)$, every solution $x \in \mathscr{S}_P$ that satisfies

$$c^T x \leq (1 - \delta) \cdot c^T x^{\text{inc}} + \delta \cdot \underbrace{c^{\text{dual}}}_{< c^T x^{\text{inc}}} < c^T x^{\text{inc}}$$

is clearly an improving solution. The set of solutions that are better than x^{inc} by at least δ is contained in the *improvement neighborhood*

$$\mathscr{N}^{\mathrm{obj}}(\boldsymbol{\delta}, x^{\mathrm{inc}}) := \left\{ x \in \mathbb{Q}^n \, | \, c^T x \leq (1 - \boldsymbol{\delta}) \cdot c^T x^{\mathrm{inc}} + \boldsymbol{\delta} \cdot c^{\mathrm{dual}} \right\}.$$

Therefore, refining the original neighborhood as

$$\mathscr{N}' = \mathscr{N} \cap \mathscr{N}^{\mathrm{obj}}\left(\boldsymbol{\delta}, x^{\mathrm{inc}}\right)$$

filters out all nonimproving solutions, regardless of the choice of c_{aux} . The choice of δ is an important control parameter to weigh between the difficulty (and feasibility) of the sub-MIP and the desired amount of improvement. The above neighborhood notions suffice to describe several popular LNS heuristics.

2.1 Fixing Neighborhood LNS Heuristics

RINS [14] Relaxation Induced Neighborhood Search (RINS) is one of the first LNS approaches. The idea of RINS is to fix integer variables whose solution values agree in the solution x^{lp} of the LP relaxation at the current, local node, and the current incumbent solution x^{inc} . After the choice of a suitable improvement δ , the neighborhood of the auxiliary MIP of RINS is

$$\mathscr{N}_{\text{RINS}} := \mathscr{N}^{\text{fix}} \left(\mathscr{M}^{=} \left(\left\{ x^{\text{lp}}, x^{\text{inc}} \right\} \right), x^{\text{inc}} \right) \cap \mathscr{N}^{\text{obj}} \left(\delta, x^{\text{inc}} \right).$$

Crossover [33] Another improvement heuristic is the *Crossover* heuristic, which is inspired by the recombination of solutions within genetic algorithms. Crossover selects $k \ge 2$ already known, feasible solutions $X = \{x^1, \ldots, x^k\} \subseteq \mathscr{S}_P$ as reference points. *X* does not necessarily contain x^{inc} . The *crossover neighborhood* fixes

$$\mathscr{N}_{\mathrm{Cross}} := \mathscr{N}^{\mathrm{fix}} \left(\mathscr{M}^{=} (X), x^{1} \right) \cap \mathscr{N}^{\mathrm{obj}} (\delta, x^{\mathrm{inc}}).$$

The authors suggest to use k = 2 solutions that are randomly selected from all available solutions, using a bias towards solutions with better objective.

Mutation [33] Furthermore, the authors suggest a second LNS heuristic called *Mu*tation that fixes a random subset of integer variables of the incumbent solution. For a randomly chosen subset $\mathscr{M}^{\text{rand}} \subseteq N_b \cup N_i$, the *mutation neighborhood* is defined as

$$\mathscr{N}_{Muta} := \mathscr{N}^{\text{fix}} \left(\mathscr{M}^{\text{rand}}, x^{\text{inc}} \right) \cap \mathscr{N}^{\text{obj}} \left(\delta, x^{\text{inc}} \right).$$

In order to control the difficulty of the sub-MIP, the obvious input to the mutation neighborhood is a number or percentage of integer variables that should be fixed. Mutation is the only neighborhood for which this number can be controlled directly: all previous neighborhoods depend on the cardinality of their matching set. **RENS** [6] Starting from an LP relaxation solution x^{lp} , the *Relaxation Enforced Neighborhood Search* (RENS) neighborhood focusses on the feasible roundings of x^{lp} and can be written as

$$\mathscr{N}_{\text{RENS}} := \left\{ x \in \mathbb{Q}^n \mid \left\lfloor x_j^{\text{lp}} \right\rfloor \le x_j \le \left\lceil x_j^{\text{lp}} \right\rceil, j \in \{1, \dots, n_i\} \right\}.$$

Similarly to the RINS heuristic, the aim of RENS is to construct feasible solutions that are close to the LP relaxation solution and therefore have a near-optimal solution value.

2.2 LNS Heuristics Using Constraints and Auxiliary Objective Functions

All approaches presented so far fix a set of integer variables using one or several reference points. *Local Branching* [15] is the first LNS heuristic that uses a different neighborhood.

Local Branching [15] Instead of fixing a set of variables and solving for improving solution values on the remaining variables, the neighborhood of Local Branching is restricted to a ball around the current incumbent solution. More formally, Let *P* be a MIP with $n_b \ge 1$ binary variables. Based on the L_1 -norm or Manhattan metric for $x \in \mathbb{Q}^n$, the *binary norm*¹ of *x* is defined as

$$||x||_b := \sum_{j=1}^{n_b} |x_j|.$$

Let $x^{\text{inc}} \in \mathscr{S}_P$ be an incumbent solution for P, and let $d_{\text{max}} > 0$ denote a distance cutoff parameter. The *local branching neighborhood* is the restriction

$$\mathcal{N}_{\text{LBranch}} := \left\{ x \in \mathbb{Q}^n \mid \left\| x - x^{\text{inc}} \right\|_b \le d_{\max} \right\} \cap \mathcal{N}^{\text{obj}}(\delta, x^{\text{inc}})$$

The reason for preferring the binary norm over the regular norm or the norm taking all integer variables is practicality. The binary norm can be expressed as a linear constraint without introducing auxiliary variables.

Proximity Search [17] A dual version of Local Branching has been introduced as *Proximity Search*. Using the binary norm, Proximity seeks to minimize the binary norm $||x - x^{\text{inc}}||_b$ through an auxiliary objective coefficient vector $c_{\text{Proxi}} = c_{\text{Proxi}}(x^{\text{inc}})$ defined as

$$(c_{\text{Proxi}})_j := \begin{cases} 0 & \text{if } j > n_b \\ 1 & \text{if } x_j^{\text{inc}} = 0 \\ -1 & \text{if } x_j^{\text{inc}} = 1 \end{cases}$$

over the entire set of improving solutions:

$$\mathcal{N}_{\text{Proxi}} := \mathcal{N}^{\text{obj}}(\boldsymbol{\delta}, x^{\text{inc}}).$$

¹Strictly speaking, $\|\cdot\|_{b}$ is a seminorm because nonzero vectors can have binary norm of 0.

Zero Objective The second LNS heuristic that uses an auxiliary objective function different from the original objective function is *Zero Objective*. If an incumbent solution x^{inc} is available, Zero Objective searches the entire set of improving solutions $\mathcal{N}_{\text{Zeroobj}} := \mathcal{N}^{\text{obj}}(\delta, x^{\text{inc}})$ but uses $c_{\text{Zeroobj}} := 0$ as auxiliary objective function. If no incumbent is available, $\mathcal{N}_{\text{Zeroobj}} = \mathbb{Q}^n$. Zero Objective thereby reduces the search for an (improving) solution to a feasibility problem.

DINS [21] Distance Induced Neighborhood Search (DINS) combines elements of the Crossover, Local Branching, and RINS heuristics. Similarly to RINS, the intuition is that improving solutions are located between the current incumbent solution x^{inc} and the solution to the node LP relaxation x^{lp} . With the intention of reducing the *integer distance*

$$\left\| x^{\mathrm{inc}} - x^{\mathrm{lp}} \right\|_i := \sum_{j=1}^{n_i} |x_j^{\mathrm{inc}} - x_j^{\mathrm{lp}}|,$$

let $J := \{j | |x_j^{\text{inc}} - x_j^{\text{lp}}| \ge 0.5\} \subseteq N_i$ denote the index set of general integer variables with a difference of at least 0.5 between the two reference points. The *J*-neighborhood of DINS is

$$\mathcal{N}_J := \{ x \in \mathbb{Q}^n \, | \, |x_j - x_j^{\text{lp}}| \le |x_j^{\text{inc}} - x_j^{\text{lp}}|, \, j \in J \}$$

This neighborhood restricts lower and upper bounds of the general integer variables. Let $\mathscr{T} \subseteq \mathscr{S}_P$ denote a subset of currently available solutions, containing x^{inc} , to the MIP at hand. The DINS neighborhood can be written as a combination of a total of five neighborhoods

$$\begin{split} \mathscr{N}_{\text{DINS}} &:= \mathscr{N}_{J} \\ & \cap \mathscr{N}^{\text{fix}} \left(N_{i} \setminus J, x^{\text{inc}} \right) \\ & \cap \mathscr{N}^{\text{fix}} \left(N_{b} \cap \mathscr{M}^{=}(\{x^{\text{lp}}, x^{\text{root}}\} \cup \mathscr{T}), x^{\text{inc}} \right) \\ & \cap \mathscr{N}_{\text{LBranch}} \\ & \cap \mathscr{N}^{\text{obj}}(\delta, x^{\text{inc}}). \end{split}$$

The set of general integer variables outside of *J* is fixed to the values in the incumbent solution. Binary variables that have not changed between the root LP relaxation solution x^{root} and x^{lp} are fixed if they have taken the same value in all solutions in \mathscr{T} . Finally, the search is further restricted to a certain binary distance around the current incumbent solution through an additional local branching neighborhood. Among the possible choices for \mathscr{T} , the implementation of DINS for this work uses a set of up to five available solutions with best objective.

There is further work on LNS approaches that are not covered here. Note that the only heuristics that do not use an incumbent solution are RENS and Zero Objective. In [16], an extension of Local Branching has been proposed that starts from an infeasible reference point. Such points are quickly produced by rounding or with a few iterations of the Feasibility Pump [18]. In addition to the local branching constraint, the auxiliary problem of [16] is extended by additional variables to model and penalize the violation of constraints, inspired by the phase 1 of the Simplex algorithm. A recent approach called Alternating Criteria Search [31] also starts from infeasible reference points, and alternates between auxiliary problems with artificial feasibility objective and the original objective function of the input MIP in a parallel setting. The necessary

diversification is obtained by fixing subsets of integer variables indexed by a random consecutive index set. Such a fixing scheme is a variant of Mutation [33] discussed in Section 2.1. The heuristics presented in [19] formulate and solve auxiliary problems only for the set N_i of general integer variables as a final post processing step after fixing all binary variables based on available, global problem structures such as cliques and implications between binary and integer variables.

3 Adaptive Large Neighborhood Search for MIP

The proposed Adaptive Large Neighborhood Search heuristic has as input the set of 8 available neighborhoods from Section 2 denoted by \mathscr{H} (the set of actions). Table 1 gives a quick overview of the neighborhoods used, as well as their individual preconditions. In each call to the heuristic, ALNS basically performs the following steps.

- 1. Select a promising neighborhood $h_t \in \mathscr{H}$ and its associated auxiliary objective function $c_{\text{aux},t}$ via a *bandit selection strategy*.
- 2. Setup and solve the auxiliary problem given by $(h_t, c_{\text{aux},t})$.
- 3. Reward the neighborhood and update the bandit selection strategy for the next selection.

Different bandit selection strategies and their individual update procedures are subject of Section 4. The solution process of the auxiliary problem uses a strict limit on the number of branch-and-bound nodes to terminate the subproblem quickly and keep the overall computational effort small. It may still be very expensive to solve auxiliary problems if the neighborhood is large, especially since some neighborhoods do not fix integer variables directly. In Section 3.1, a generic approach is explained for fixing additional variables to reach any desired target fixing rate and hence reduce the subproblem complexity. Details on the dynamic adjustment of the target fixing rate and node limit are given in Section 3.2. Finally, Section 3.3 introduces the scoring mechanism to reward the selected neighborhood. Note that this work refers to the proposed scoring mechanism as "reward", but does not mention "penalties". Penalties are readily obtained by assigning small rewards.

3.1 Fixing and Unfixing Variables

Every neighborhood in Section 2 fixes a subset of integer variables to the values of a solution $x^{\text{sol}} \in \mathscr{S}_P$. The *fixed set* of a neighborhood \mathscr{N} is defined as

$$\mathscr{M}^{\mathrm{fix}} := \left\{ j \in \{1, \dots, n_i\} \, | \, \mathscr{N} \subseteq \left\{ x \in \mathbb{Q}^n \, | \, x_j = x_j^{\mathrm{sol}} \right\} \right\}.$$

The size of the fixed set is denoted by $n^{\text{fix}} = |\mathscr{M}^{\text{fix}}|$. Every neighborhood (action) $h \in \mathscr{H}$ operated by ALNS has a *target fixing rate* $\phi_{h,t} \in [0, 1)$ that changes over time as will be explained in Section 3.2. It may happen that a selected neighborhood h_t does not reach its specified target fixing rate, ie.

$$n^{\text{fix}} < \phi_{h_t,t} \cdot n_i,$$

or that it fixes much more integer variables and hence restricts the search space more than necessary. ALNS treats both cases very similarly by using a generic variable fixing priorization to sort the set of possible (un)fixings.

Table 1: Overview of the neighborhoods that are used in ALNS. See Section 2 for information and references.

Neighborhood	Description	Preconditions
RINS	Fixes matching values in incum- bent and LP relaxation solution	Feasible LP relaxation at curren node, incumbent solution
Crossover	Fixes matching values in 2 or more randomly chosen, available solutions	Sufficiently many solutions
Mutation	Fixes random subset of variables to values in incumbent solution	Incumbent solution
RENS	Restricts the auxiliary problem to the feasible roundings around the current LP relaxation solution	Feasible LP relaxation at curren node
Local Branching	Limits the maximal binary dis- tance from the incumbent solu- tion	Incumbent solution, MIP with bi nary variables
Proximity Search	Finds an improving solution that minimizes the binary distance from the incumbent	Incumbent solution, MIP with bi nary variables
Zero Objective	Reduces search for an (improv- ing) solution to a feasibility prob- lem	MIP with nonzero objective function
DINS	Sophisticated combination of RINS, Crossover, and Local Branching	Incumbent solution

In the first case, $\phi_{h_t,t} \cdot n_i - n^{\text{fix}}$ additional integer variables from $\overline{\mathscr{M}^{\text{fix}}} = \{1, \dots, n_i\} \setminus \mathscr{M}^{\text{fix}}$ have to be selected. For two variables $x_j, x_{j'} \in \overline{\mathscr{M}^{\text{fix}}}$ with reference solution values $x_j^{\text{sol}}, x_{j'}^{\text{sol}}$, the fixing $x_j = x_j^{\text{sol}}$ is preferred over $x_{j'} = x_{j'}^{\text{sol}}$, if, in decreasing order of priority,

- 1. x_j has a smaller distance than $x_{j'}$ from \mathscr{M}^{fix} in the *variable constraint graph* (see below).
- 2. The reduced costs for fixing $x_j = x_j^{\text{sol}}$,

$$c_j^{\text{red}} \cdot \left(x_j^{\text{sol}} - x_j^{\text{root}_j} \right) < c_{j'}^{\text{red}} \cdot \left(x_{j'}^{\text{sol}} - x_{j'}^{\text{root}_{j'}} \right)$$

are smaller than those for fixing $x_{j'} = x_{j'}^{\text{sol}}$.

3. The *pseudo costs* (see below) for fixing $x_j = x^{\text{sol}}$ are smaller than for $x_{j'} = x_{j'}^{\text{sol}}$,

$$\Psi_j\left(x_j^{\text{sol}} - x_j^{\text{root}}\right) < \Psi_{j'}\left(x_{j'}^{\text{sol}} - x_{j'}^{\text{root}}\right).$$

4. Randomly.

The rationale behind this variable priorization is to first keep the auxiliary problem connected by considering the *variable constraint graph*. For a given MIP *P*, the variable constraint graph G_P has the variables and constraints $\{v_j | j \in \{1,...,n\}\} \cup$ $\{w_j | j \in \{1,...,m\}\}$ as nodes. The edges $E(G_P)$ correspond to the nonzero entries of the matrix *A*:

$$E(G_P) = \{ (v_i, w_i) \, | \, a_{ij} \neq 0 \}.$$

Distances in G_P are breadth first distances. If the original problem has a block structure, the variable priorization concentrates additional fixings on those blocks with a nonempty intersection in \mathcal{M}^{fix} . Related ideas are used, e.g., in presolving for detecting independent subproblems [20], or within the *Graph-Induced Neighborhood Search* (GINS) released with SCIP 4.0 [30].

The cost based scores in steps 2 and 3 both penalize a deviation of the potential fixing from an LP solution at the root node of the branch-and-bound search. The first associated penalty uses reduced costs. Reduced costs are recorded after every solved LP at the root node of the solving process. If they are higher than any previously recorded reduced costs for x_j , they are stored together with the corresponding LP solution value $x_j^{\text{root}_j}$. Therefore, the LP solution values used to compare the potential fixings of x_i and $x_{i'}$ may come from different LP solutions.

The pseudo-cost score treats the fixing as a branching and estimates the potential gain in the dual bound. Both variables are compared on the same, namely the final root LP solution on which the solution process started branching. *Pseudo costs* [4] are a common aggregate of branching information on the variables. Given the average increase Ψ_j^+ (Ψ_j^-) per unit fractionality of the dual bound after branching upwards (downwards) on a variable x_j for $j \in \{1, ..., n_i\}$, the pseudo costs of j are a function

$$\begin{aligned}
\Psi_{j} : & \mathbb{Q} \to \mathbb{Q}_{\geq 0} \\
z & \mapsto \begin{cases} \Psi_{j}^{+} \cdot z, & \text{if } z \geq 0 \\ -\Psi_{j}^{-} \cdot z, & \text{if } z < 0. \end{cases}
\end{aligned} \tag{2}$$

As an example, assume that a binary variable x_j has an LP solution value $x_j^{lp} = 0.4$ and an incumbent solution value of 1. Assume that the average dual bound increase has been $\Psi_j^- = 10$ for branching down on x_j and $\Psi_j^+ = 5$ for branching up. The pseudo costs for the fixing $x_j = x_j^{sol}$ can be calculated as $\Psi_j(x_j^{sol} - x_j^{lp}) = \Psi_j^+ \cdot 0.6 = 3$. If the solution value had been 0 instead of one, the corresponding pseudo cost score is $\Psi_j(0-x_j^{lp}) = -\Psi^- \cdot (-0.4) = 4$ for branching down on x_j .

Only slight details are changed if the neighborhood was too restrictive, such that $n^{\text{fix}} - \phi_{h_{t,t}} \cdot n_i$ variables from \mathscr{M}^{fix} should be selected and unfixed (relaxed). Distances are now computed in the variable constraint graph starting from $\widetilde{\mathscr{M}^{\text{fix}}}$, and variables with a small distance are preferably relaxed to keep the auxiliary problem connected. Similarly to before, variables are relaxed preferably if they have a large reduced cost score or, in case a tie occurs, a large pseudo cost score. Finally, if none of the scores discriminate between two variables, the preference is given by a random score assigned to each variable. Generic (un-)fixing within ALNS is only applied if the target fixing rate $\phi_{h_{t,t}}$ is missed by a tolerance of 10%, i.e. only if $n^{\text{fix}} \notin [(\phi_{h_{t,t}} - 0.1) \cdot n_i, (\phi_{h_{t,t}} + 0.1) \cdot n_i]$.

3.2 Dynamic Limits

Good limits on the computational budget of an LNS heuristic are essential to make it useful inside a MIP solver. To this end, a tradeoff must be made between the intensity of the search inside the auxiliary problem and the runtime. For this work, the complexity of the subproblem and the budget are adapted dynamically between the individual calls to ALNS.

All of the following dynamic decisions consider the auxiliary problem $P^{aux}(t)$ at the *t*-th round of ALNS (t = 0, 1, ...) and its *solution status* $s(P^{aux}(t))$ which can be one of

- *inf*, if $P^{aux}(t)$ was infeasible,
- *opt*, if $P^{aux}(t)$ was solved to optimality
- sol, if $P^{aux}(t)$ provided an improving solution for P
- *nosol*, if no improving solution was found searching $P^{aux}(t)$.

Target fixing rate $\phi_{h,t}$ The first dynamic adjustment of the auxiliary problem complexity over time is described in [33], together with the introduction of the Crossover and Mutation LNS heuristics (cf. Section 2), which have been implemented as neighborhoods available to ALNS. The authors of [33] control the complexity of an auxiliary problem $P^{\text{aux}}(t)$ by specifying the amount of integer variables that should be fixed by a neighborhood. The intuition is that the complexity of $P^{\text{aux}}(t)$ decreases with increasing fixing rate. In the notation of the present work, the amount of fixed integer variables is specified by means of the target fixing rate $\phi_{h,t} \in [0,1)$ of a neighborhood $h \in \mathcal{H}$ during round *t* of ALNS.

For $h \in \mathcal{H}$, let $T_h(t)$ denote the number of times that *h* has been selected, including round *t*. The fixing rate is modified according to the status in round *t* as

$$\phi_{h,t+1} = \begin{cases} \phi_{h,t}, & \text{if } h \neq h_t \text{ or } s\left(P^{\text{aux}}(t)\right) = sol ,\\ \max\{0.1, \phi_{h,t} - 0.75^{T_h(t)} \cdot 0.2\}, & \text{if } s\left(P^{\text{aux}}(t)\right) \in \{\text{inf}, opt\}\\ \min\{0.9, \phi_{h,t} + 0.75^{T_h(t)} \cdot 0.2\} & \text{if } s\left(P^{\text{aux}}(t)\right) = nosol \end{cases}$$

If $P^{\text{aux}}(t)$ was too easy for the solver, ie. it could be solved to optimality or infeasibility within a given node budget, the fixing rate for the next iteration is decreased. If no new solution was found, the target fixing rate is increased. If a solution was found within the node limit, but the search could not be completed, the fixing rate is kept. The additive change of the fixing rate is 0.2 initially, which is multiplied with 0.75 after every update step, exactly as in [33]. The use of max and min ensures that the target fixing rate stays within 10 % and 90 %. In our implementation, those two values are parametrized and can be individually set for every neighborhood. Every neighborhood *h* is initialized with a conservative target fixing rate of $\phi_{h,1} = 0.9$ (respectively the user-defined maximum value), see Section 5 for details.

Node limit v_t^{lim} The main budget limitation of ALNS is a limit on the number of branch-and-bound nodes. The node limit v_{t+1}^{lim} for the next round of ALNS is adjusted based on the results of the auxiliary problem of round *t* as follows.

$$\mathbf{v}_{t+1}^{\lim} = \begin{cases} \mathbf{v}_t^{\lim}, & \text{if } s\left(P^{\operatorname{aux}}(t)\right) \in \{opt, inf, sol\}\\ \min\{\lfloor \mathbf{v}_t^{\lim} \cdot 1.05 \rfloor + 1, 5000\}, & \text{if } s\left(P^{\operatorname{aux}}(t)\right) = nosol \end{cases}$$

Similarly to other LNS heuristics in SCIP, ALNS uses an affine linear function of the branch-and-bound nodes v^{bb} in the main search to limit the search effort inside auxiliary problems. Concretely, the next round *t* of ALNS is called as soon as the main search has made sufficient search progress such that

$$\kappa_0 + \frac{u(t-1)+1}{(t-1)+1} \cdot \kappa_1 \cdot v^{\text{bb}} - \sum_{i=1}^{t-1} (100+v_i) \ge v_t^{\text{lim}}.$$
(3)

Here, κ_0 and κ_1 are positive coefficients, and u(t-1) denotes the total number of improving solutions found by the end of round t-1. In 3, the linear growth of the budget is increased or decreased based on the total number of improving solutions that ALNS provided. With this strategy, ALNS slowly fades out if it does not find improving solutions. The last term expresses the total node budget used so far with an additional 100 nodes to account for the setup costs of $P^{\text{aux}}(i)$.

3.3 A Reward Function for Neighborhoods

All of the bandit selection strategies presented in Section 4 require the definition of a suitable reward function. Intuitively, the reward should always be higher for neighborhoods that improve over the current incumbent solution, but also depend on the achieved objective quality. Furthermore, a neighborhood that failed fast should be rewarded higher than an unsuccessful neighborhood whose execution required more of the budget. In order for some of the selection strategies from Section 4 to work correctly, we require that a reward should be in the interval [0,1]. A reward of 0 is the worst possible score, i.e., the maximum penalty.

Let $h_t \in \mathscr{H}$ denote the selected neighborhood in round t > 0, and let $c^{\text{old}} := c^T x^{\text{inc}}$ denote the objective before the execution of h_t , if an incumbent solution $x^{\text{inc}} \in \mathscr{S}_P$ is available, or $c^{\text{old}} := \infty$, otherwise. Similarly, c^{new} is the objective of the best known solution after running h_t . Further, let v_t^{lim} and v_t denote the node limit and amount of nodes used by h_t , respectively, and let $n^{\text{fix}}(t)$ denote the number of integer variables fixed by h_t . Two reward functions are combined to reward both the presence of a new incumbent solution and the objective improvement. The former is expressed by the *solution reward*

$$r^{\text{sol}}(h_t, t) := \begin{cases} 1, & \text{if } s\left(P^{\text{aux}}(t)\right) \in \{opt, sol\}, \\ 0, & \text{else.} \end{cases}$$

The improvement in solution quality is measured by the closed gap reward

$$r^{\mathrm{gap}}(h_t,t) := \frac{c^{\mathrm{old}} - c^{\mathrm{new}}}{c^{\mathrm{old}} - c^{\mathrm{dual}}},$$

which evaluates to 0 if no improving solution could be found, and is 1 if the new solution has an objective that is equal to the dual bound, i.e. that is optimal for P. As a convention, the closed gap reward is 1 if the neighborhood could contribute the first solution to the problem. Since most neighborhoods require a known solution as input (cf. 1), this is only possible with RENS and Zero Objective.

Since the time measurement in SCIP is not deterministic, we approximate the *effort* $\xi(t)$ spent on the search of the auxiliary problem by using the number of nodes as

$$\xi(t) = \left(1 - \frac{n^{\text{fix}}(t)}{n_i}\right) \frac{v_t}{v_t^{\text{lim}}}$$

In order to compensate for different target fixing rates between different heuristics, $\xi(t)$ uses a scaling by the remaining number of free integer variables. The effort lies in the interval [0,1]. It is $\xi(t) = 1$ if and only if the node limit was exhausted ($v_t = v_t^{\lim}$) and no integer variables were fixed by the neighborhood. We propose to use the effort in two ways. If a neighborhood fails to produce a better solution, the last of the three individual reward functions is the *failure reward*

$$r^{\text{fail}}(h_t, t) := \begin{cases} 1, & \text{if } s(P^{\text{aux}}(t)) \in \{opt, sol\}, \\ 1 - \xi(t), & \text{else,} \end{cases}$$

which uses the effort directly and becomes smaller depending on the effort spent in an auxiliary problem, if no improving solution was found. With two additional convex combination parameters $\eta_1, \eta_2 \in [0, 1]$, the reward function of ALNS combines all three rewards as

$$r^{\text{alns}}(h_t, t) := \eta_1 r^{\text{fail}}(h_t, t) + (1 - \eta_1) \cdot \frac{\eta_2 r^{\text{sol}}(h_t, t) + (1 - \eta_2) r^{\text{gap}}(h_t, t)}{1 + \xi(t)}$$
(4)

The first control parameter η_1 separates the reward between runs that were successful and runs that failed to improve the incumbent solution. The second parameter η_2 adjusts between the solution and the closed gap rewards. The result, which is again a reward in the interval [0, 1], is scaled by the effort involved to reward fast neighborhoods higher. Figure 1 depicts the individual elements of the ALNS reward function visually. For the computational experiments, $\eta_1 = 0.5$ and $\eta_2 = 0.8$ were used.

4 Selection Strategies for Multi Armed Bandit Problems

The goal of the present work is a framework that selects among the LNS heuristics presented in Section 2 and that tries to maximize their utility under a shared computing

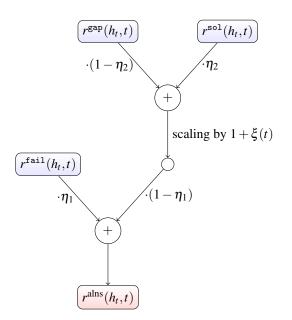


Figure 1: Diagram of the proposed reward function.

budget. Such a sequential decision process from a finite set of actions (heuristics) with unknown outcome appears in the literature as *Multi Armed Bandit Problem* [9].

The basic multi armed bandit problem can be described as a game, which is played over multiple rounds. In every round t = 1, 2, ..., the player chooses one action $h_t \in \mathcal{H}$ from a finite set of available actions. In return for playing h_t , the player observes a *reward* $r(h_t,t) \in [0,1]$ for the selected action. The aim for the player is to maximize their total revenue $\sum_t r(h_t,t)$. Since only the reward of the selected action can be observed at a time, every suitable algorithmic strategy must find a good balance between exploration across all actions and exploitation of the best action seen so far.

Depending on the nature of the reward distribution, we distinguish between two main scenarios of multi armed bandit problems. In the *stochastic scenario*, the observable rewards r(h,t) for every action $h \in \mathcal{H}$ are independent, identically distributed (i.i.d.) random draws over time from a probability distribution with unknown *expected reward* $\mu_h \in [0,1]$. In the stochastic scenario, a good strategy should play an action h^* with maximum expected reward $\mu_{h^*} \ge \mu_{h'} \forall h' \in \mathcal{H}$ as often as possible.

In the *adversarial scenario*, the player faces an opponent that chooses the rewards with the goal to maximize the player's *regret*—the discrepancy between the player's revenue and the best possible revenue. The opponent may take into account all choices previously made by the player, but does not know the selected action at time t. After the player and the opponent have each made their decisions, the player receives the reward $r(h_t,t)$ for the selected action only, while the opponent is informed about the player's choice h_t . It is noteworthy that in the adversarial scenario, the opponent has an incentive to play rewards different from 0 in every round of the game because the player's regret is minimal in every round t where all actions have a reward of 0. In the adversarial scenario, a good strategy must be necessarily randomized in some way because every deterministic algorithm is easily fooled by the opponent, who can minimize the player's total revenue by assigning a reward of 0 to the player's deterministic next action, and 1 to all other actions.

Intuitively, the adversarial scenario seems much harder to approach than the stochastic scenario because the latter is indifferent to choices made by the player, and estimates of the expected rewards can be built over time. It turns out that it is possible, even for the adversarial scenario, to create strategies that yield an asymptotically optimal revenue in their respective scenario. The reader is referred to the survey [9] for more information about and variants of the following algorithms.

4.1 Strategies for the Stochastic Scenario

The assumption of the stochastic scenario is that the observable reward of each action $h \in \mathcal{H}$ is the realization of a random variable R_h around its expected value

 $\mu_h = \mathbb{E}(R_h)$. Let $T_h(t) := \sum_{i=1}^t \mathbb{1}_{h_i=h}$ denote the number of times that action *h* has been selected until round *t*. The *sample average*

$$\bar{r}_h(t) := \frac{1}{T_h(t)} \sum_{i=1}^t \mathbb{1}_{h_i=h} r(h,i)$$

is an unbiased estimator of the unknown quantity μ_h .

Algorithm 1: *ɛ*-greedy **Input:** Set of actions \mathcal{H} , parameter $\varepsilon \geq 0$ $1 t \leftarrow 0$ 2 while not stopped do $t \leftarrow t + 1$ 3 $\begin{aligned} \boldsymbol{\varepsilon}_t &\leftarrow \boldsymbol{\varepsilon} \cdot \sqrt{\frac{|\mathcal{H}|}{t}} \\ \text{Draw } \boldsymbol{v}_t &\sim \mathbb{U}\left([0,1]\right) \end{aligned}$ 4 5 if $v_t \leq \varepsilon_t$ /* Selection of next action 6 then 7 Draw $h_t \sim \mathbb{U}(\mathcal{H})$ 8 9 else $h_t \leftarrow \operatorname*{argmax}_{h \in \mathscr{H}} \bar{r}_h(t)$ 10 Update $\bar{r}_{h_t}(t+1)$ by the observed reward $r(h_t,t)$ 11

Algorithm 1 is a very simple, randomized selection strategy for the multi armed bandit problem. It uses the short notation $\mathbb{U}(X)$ to denote the *uniform distribution* over a set X. The initial lack of reward information is compensated by a randomized selection of the first few actions. The amount of random selections decreases at the speed of $\frac{1}{\sqrt{t}}$ and can be controled by the input parameter ε . With increasing *t*, it therefore becomes less and less likely to choose an action at random, whereas the probability of greedily exploiting the best action increases.

A different, deterministic approach to the stochastic scenario is based on the principle of optimism at the face of uncertainty. The approach is called *Upper Confidence Bound (UCB)* algorithm. Under the assumption that all rewards are in the interval [0, 1], it holds with a probability of at least $1 - \delta$ that

$$\bar{r}_h(t) + \sqrt{\frac{2}{T_h(t)}\ln\frac{1}{\delta}} > \mu_h.$$
(5)

*/

The quantity on the left side of Equation 5 is an upper confidence bound for μ_h at confidence level δ . With the goal to ultimately find the action h^* with maximum expected reward μ_{h^*} , the UCB algorithm selects the action that maximizes the upper confidence bound instead, while increasing the confidence level as a function of time, e.g., $1/\delta = 1 + t$. The rationale behind this is that also inferior actions become more attractive to the algorithm after they have not been selected for a while. The width of the confidence interval is further controlled by a parameter $\alpha \ge 0$. Let *H* be an ordered tuple of the elements in \mathcal{H} . The selection strategy α -UCB selects

$$h_t \in \begin{cases} \operatorname*{argmax}_{h \in \mathscr{H}} \left\{ \bar{r}_h(t-1) + \sqrt{\frac{\alpha \ln(1+t)}{T_h(t-1)}} \right\} & \text{if } t > |\mathscr{H}|, \\ \{H_t\} & \text{if } t \le |\mathscr{H}|. \end{cases}$$
(6)

The case distinction in Equation 6 is necessary to obtain a meaningful initialization of all sample means and because $T_h(|\mathscr{H}|+1) \ge 1$ for all $h \in \mathscr{H}$ is required for Equations 5 and 6 to be well defined. In the first case of Equation 6, eventual occuring ties are broken uniformly at random. The special case of $\alpha = 0$ yields a completely greedy exploration strategy that does not take into account the upper confidence bound.

4.2 A Strategy for the Adversarial Scenario

Algorithm 2 is the standard algorithmic strategy for adversarial multi armed bandit scenarios. It is briefly called Exp.3, which is an abbreviation of "Exponential Weight Algorithm for Exploration and Exploitation". In each round *t*, the next action is selected randomly from a probability distribution defined by marginal probabilities $p_{h,t}$ for each $h \in \mathcal{H}$. After receiving the reward $r(h_t, t)$, the weight update is performed in two steps. First, the cumulative reward of the selected action h_t is updated in line 7. The cumulative reward weighs the observed reward with the probability to select h_t , thereby emphasizing actions with a high reward compared to their current selection probability. Second, the probabilities for the next iteration t + 1 are computed as a convex combination of two probability distributions based on the choice of γ . In the two extreme cases $\gamma \in \{0, 1\}$, the algorithm either draws from a uniform distribution ($\gamma = 1$) in the next iteration, or from a distribution defined by the normalized exponential function of the cumulative rewards ($\gamma = 0$).

```
Algorithm 2: Exp.3
```

Input: Set of actions \mathscr{H} , convex combination parameter $\gamma \in [0, 1]$ 1 $p_{h,1} \leftarrow \frac{1}{|\mathscr{H}|}, Q_h \leftarrow 0 \forall h \in \mathscr{H}$ 2 $t \leftarrow 0$ 3 while not stopped do 4 $t \leftarrow t + 1$ 5 Draw h_t from probability distribution $p_{h,t}$ 6 Observe reward $r(h_t, t)$ 7 $Q_{h_t} \leftarrow Q_{h_t} + \frac{r(h_t, t)}{p_{h,t}}$ 8 **foreach** $h \in \mathscr{H}$ **do** 9 $\left\lfloor p_{h,t+1} \leftarrow (1 - \gamma) \frac{\exp(Q_h)}{\sum_{h'} \exp(Q_{h'})} + \frac{\gamma}{|\mathscr{H}|} \right\rfloor$

Table 2: Overview of involved parameters and values for the simulation and the MIP experiments. All SCIP parameters are preceded by heuristics/alns/. The place-holder * must be substituted by the name of a neighborhood, e.g., rens.

Symbol	SCIP parameter(s)	Section Ref.	Simulation	MIP
δ	minimprov{low,high}	2	0.01	0.01
k	crossover/nsols	2.1	2	2
d_{\max}	not parameterized	2.2	$0.2 \cdot n_b$	$0.2n_b$
$ \mathcal{T} $	dins/npoolsols	2.2	5	5
v_1^{\lim}	alns/minnodes	3.2	50	50
κ_0	alns/nodesofs	3.2	500	500
κ_1	alns/nodesquot	3.2	0.1	0.1
η_1	rewardbaseline	3.3	0.5	0.5
η_2	rewardcontrol	3.3	0.8	0.8
$\phi_{h_t,t}$	*/{min,max}fixingrate	3.1	$\{0.1, 0.3, \dots, 0.9\}$	dynamic in [0.3, 0.9]
ε	epsilon	4.1	-	0.4685844
α	alpha	4.1	-	0.0016
γ	gamma	4.2	-	0.07041455
-	banditalgo	4	-	$\{Exp.3,UCB,\varepsilon$ -greedy $\}$

5 Computational Results

The proposed ALNS framework has been implemented and tested as an additional plugin on top of SCIP 5.0, using CPLEX 12.7.1 as the underlying LP solver. All 8 neighborhoods listed in Table 1 have been incorporated into ALNS. As instance set, we use the union of three MIPLIB collections 3.0, 2003, and 2010,[7, 3, 27] and the Coral [11] instance set, totaling to 666 instances. The computational experiments for the present work are split into two parts. The first part is an offline simulation that uses reward information about all neighborhoods in each call to ALNS. This information is used to compare neighborhoods directly, and to calibrate the parameters of the bandit selection strategies from Section 4. Section 5.3 describes the results that we obtained with the ALNS framework inside of SCIP using the readily calibrated selection strategies. Since a lot of parameters have been introduced in the previous sections, Table 2 summarizes the parameter settings used for the simulation and the performance experiments in this section.

5.1 Neighborhood Comparison

The first part aims at providing a fair comparison between the neighborhoods that have been implemented in the ALNS framework. Instead of choosing a single neighborhood at each call, all neighborhoods are executed one after another, and their individual rewards are recorded. In order to ensure fairness, every found improving solution is only recorded for the reward function. SCIP does not receive a solution as this would impact consecutive neighborhoods. All dynamic decisions are deactivated for this experiment. The target fixing rate is kept fixed at 0.1 - 0.9 in steps of 0.2, with a tolerance of ± 0.1 . Recall that the additional generic fixings/unfixings are only applied if the obtained fixing rate lies outside of the tolerance interval. The experiments have been conducted on a Linux cluster using Ubuntu 16.04, with a time limit of 5h for each instance.

Not all neighborhoods can be used for all problems. Local Branching and Proximity can only be executed for instances involving binary variables. Zero Objective requires a nonzero objective function. Furthermore, DINS requires a solution pool

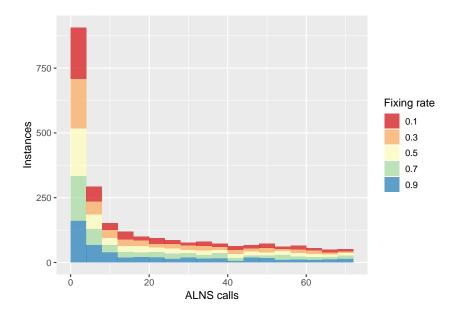


Figure 2: Histogram of call frequencies.

Table 3: Number of successful calls of ALNS

Fixing rate	Calls	Success	Succ. Rate
0.1	9037	841	0.093
0.3	9233	975	0.106
0.5	9789	1005	0.103
0.7	9925	1196	0.121
0.9	10085	1337	0.133

with at least 5 solutions, while RENS and RINS require a feasible LP relaxation at the local node. For this experiment, the ALNS framework is only executed if all those conditions are met.

Among the total set of instances, 494 instances allowed to execute all 8 neighborhoods at least once. A histogram of the number of calls is shown in Figure 2 with a bin width of 4 calls. One observes that for more than half of the instances, the heuristic is called at most eight times. This means that a UCT selection algorithm would have tried every neighborhood at most once in the real setup. On the other hand, the initialization phase has been finished on more than 200 instances. On average, ALNS was executed between 18.3 and 20.4 times per instance, depending on the fixing rate.

As one expects, the running time spent in a sub-MIP decreases with the fixing rate. Therefore, the number of times that ALNS could be executed is different for every fixing rate. Table 3 shows the number of finished calls to the framework for every tested fixing rate. It ranges from 9037 at a fixing rate of 0.1 to 10085 at 0.9. Particularly interesting are the calls where at least one of the tested neigborhoods finds a solution. The number of successful calls of an oracle neighborhood is shown in total in column "Success" and as a rate in column "Succ. Rate". The success rate of

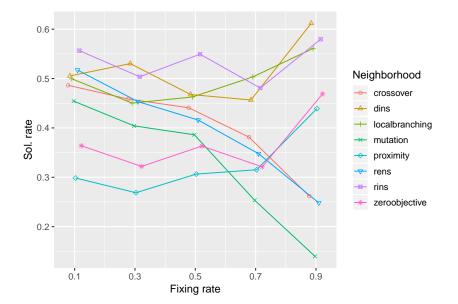


Figure 3: Solution rate by neighborhood and fixing rate.

the oracle neighborhood ranges from 9.3% to 13.3% and increases with an increasing fixing rate.

In all other calls, the selection process is only required to select a neighborhood that fails fast, but cannot contribute to the overall search process with an incumbent solution. Therefore, all results reported in the remainder of this section are reported for the subset of calls where at least one neighborhood finds a solution.

For this set of calls, Figure 3 shows the average number of solutions for every heuristic at every fixing rate. It can be observed that RINS, DINS, and Local Branching are almost consistently the top three neighborhoods across all tested fixing rates. While the solution frequency for those neighborhoods does not show monotonous trends, the solution rates for Crossover, RENS, and Mutation are decreasing with an increasing fixing rate.

The ranking between the neighborhoods is similar for the obtained rewards illustrated in Figure 4. Here, the average reward increases with the fixing rate. This is partly because the reward definition penalizes neighborhoods with a high fixing rate less strictly. A higher average reward results from an increased solution frequency, a better solution quality, and/or less effort to solve the subproblem. The neighborhood rewards at a particular fixing rate can be compared well.

As expected from the previous analysis, RINS, Local Branching, and DINS reach high average rewards. The highest increase in average reward can be observed for the Proximity and Zero Objective neighborhoods. At a high fixing rate of 0.9, RENS achieves the smallest average reward. The reward for Mutation only increases up to a fixing rate of 50%. Its reward is almost constant for all fixing rates \geq 50%. RENS lacks a reference solution for additional, generic fixings, which is why it can run less frequently than others. A possible explanation for the decreasing scores of Crossover is the random selection of reference solutions. Searching a narrow neighborhood of a reference solution far away from the incumbent may lower its chances to find a better solution. The lower scores of Mutation are remarkable because RINS and Mutation

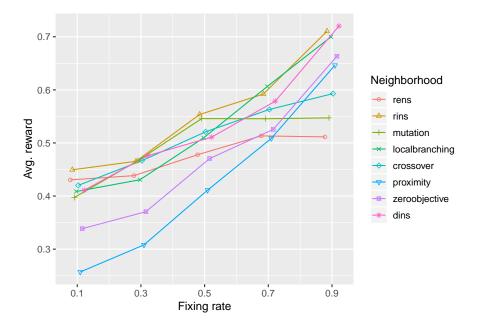


Figure 4: Avg. reward by neighborhood and fixing rate.

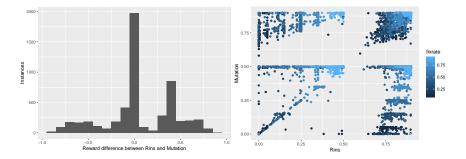


Figure 5: Reward comparison of RINS and Mutation.

use the same reference solution, namely the incumbent. RINS may even need additional generic fixings to reach higher target fixing rates, whereas the Mutation scheme always fixes the targeted percentage of integer variables. The large discrepancy in their solution rates indicates that more informed approaches such as the LP driven neighborhoods RINS or DINS are the most important fixing schemes.

One may ask the question whether a well-performing neighborhood such as RINS entirely dominates the less well-performing neighborhoods such as Mutation. Figure 5 illustrates the measured rewards for RINS and Mutation, respectively. RINS has a clear tendency to score higher, especially at larger fixing rates. However, also the execution of Mutation can be beneficial, as it reaches a higher reward in about 30% of the cases. Analogous comparisons for other pairs of neighborhoods yield similar results. Based on these observations, it is reasonable to enable all 8 neighborhoods by default, and to rely on the selection mechanism.

5.2 Simulation of the Selection Process

The rich data set from the previous section is now used for an offline calibration of the three bandit selection strategies. Each of the three bandit selection methods presented in Section 4 has a single parameter that can be calibrated for the use inside the ALNS selection process. Therefore, all three UCB, Exp.3, and ε -greedy are run on the entire collected data (all calls with and without at least one solution) with the aim to maximize the average reward obtained. Average rewards are computed over 100 repetitions of each algorithm. The simulation of the selection routines has been implemented in the programming language R.

Ideally, the selection performs better than a pure random selection for instances that allow for a certain number of calls to initialize the selection process. Note that certain parameter choices of the Exp.3 ($\gamma = 1$) and ε -greedy bandits are equivalent to a uniform random selection.

Figure 6 shows the selection quality for the three selection methods in terms of the average reward and solution rate. As in the previous section, the figures in this section refer to the subset of calls with at least one successful neighborhood. This means that the solution rate of an optimal selection algorithm would be a horizontal line with value 1.0 across all fixing rates. The first row depicts the selection quality of Exp.3 at different values of the γ parameter. Some hand-picked values $\{0.05, 0.5, 0.95\}$ are compared to $\gamma = 0.07041455$, the optimal value for γ computed by the R function optimize, and a pure random selection named "avg". At all tested values of the γ -parameter, the selection quality of Exp.3 is better than purely random. Furthermore, the experiment reveals that higher values of γ decrease the selection quality across all tested fixing rates. The choice of $\gamma = 0.95$ shows, as expected, almost the same selection quality as a pure random selection.

The best choice for ε computed by R is 0.4685844. The results for $\varepsilon = 4$ are indistinguishable from random sampling. The reason is the limited number of calls to ALNS, for which $\varepsilon_t \ge 1$ for all $t \le 71$, such that only random sampling is applied by the ε -greedy algorithm.

Finally, the average reward of the UCB selection algorithm has been maximized for the parameter choice of $\alpha = 0.0016$. Its selection quality is depicted in the last row of Figure 6. It can be noted that the average selection quality is higher for UCB and ε greedy than for Exp.3. Especially the solution rate is maximized by the UCB algorithm. The optimal values for the different parameters can be interpreted as follows. The optimal value for the γ -parameter is very close to a purely weight based Exp.3 selection strategy. The optimal value of the α -parameter shows a higher selection quality than the nearby value of $\alpha = 0$, a purely greedy selection. This is seconded by the optimal value of the ε -parameter. This shows that learning from past observations clearly helps the selection process at later stages.

Another observation is that the plots of Figure 6 seldomly cross, i.e. the ranking between different parameter choices is the same for different fixing rates. This indicates that the selection algorithm can be safely combined with an adaptive fixing rate.

The learning success of the bandit selection methods is depicted in Figure 7. It shows the average solution rate of Exp.3 as a function of the number of calls to the ALNS framework for all four different choices of the parameter γ . As a comparison serves the average solution rate per call. The picture illustrates that the solution rate for the choice of $\gamma = 0.07041455$ is better than random after a small number of calls. Furthermore, while the average solution rate stays relatively constant around 0.3, the solution rate of Exp.3 has a clear tendency to increase with the number of calls.

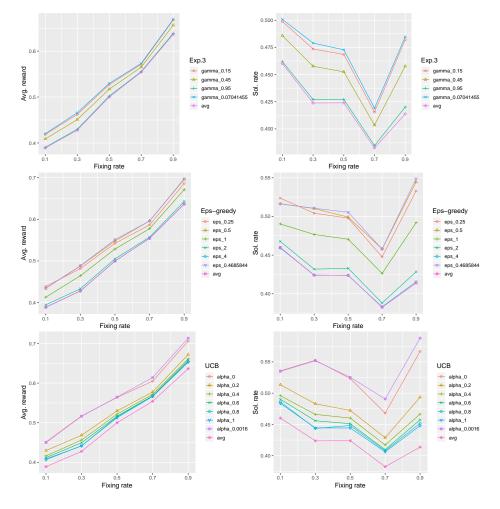


Figure 6: Comparison of selection performance for different parameter choices.

reaches a solution rate of 0.6 after 63 calls.

The two other bandit algorithms achieve this mark much earlier. The second diagram shows the solution rate by call for the ε -greedy algorithm for two choices of ε . Compared to Exp.3, the selection achieves an even better solution rate. Its margin from the average solution rate is higher. As an example, the (arbitrary) mark of a solution rate of 0.6 is first reached after 24 calls, and reliably surpassed after 40 calls to the selection routine.

The final plot shows that UCB outperforms the two other bandit selection routines. The mark of 0.6 is reached after 17 calls for the first time, and almost consistently surpassed after 30 calls. The price for this selection performance is that the first 8 observations must be spread over the 8 neighborhoods to select from, which is why UCB achieves exactly average performance at this early stage. At a later stage, UCB reaches a solution rate of 1.0 for the four rightmost observations, i.e., UCB can safely identify and select a well performing neighborhood at this stage. Recall that these plots represent average solution rates over 100 repetitions of the experiment.

As a conclusion, all three bandit selection algorithms achieve an above average selection performance, as desired. With an increasing initialization time, the learning effect becomes more pronounced. UCB achieves the best solution rate, followed by ε -greedy and Exp.3. Arguably, the good solution rate is an indication that the designed reward function, which the bandits actually receive, captures the ranking between the neighborhoods sufficiently well within the ALNS framework.

5.3 MIP Performance

This section presents the computational benefit of ALNS inside SCIP in a real setting where only one neighborhood can be called at a time. All 3 bandit selection methods have been tested and compared to SCIP with deactivated ALNS. The individual selection parameters are set to their individual optimal value as described in the previous section. The individual, existing Large Neighborhood Search heuristics RENS, RINS, and Crossover are active independently from ALNS in all four settings, as this represents the default settings of SCIP 5.0 with CPLEX 12.7.1 as LP solver. This experiment has been conducted on a Linux cluster of 32 computing nodes equipped with Intel Xeon CPU E5-2670 v2 at 2.50GHz. The time limit was 2h for every instance. In order to measure time as accurately as possible, every job has been scheduled exclusively.

Table 4 shows aggregated results for two performance measures, the solving time to optimality and the primal integral. It has been prepared using the Interactive Performance Evaluation Tools [23]. Individual outcomes for every instance and setting are found in Table 5 in the appendix. The measures are presented as shifted geometric mean time (using a shift of 1 sec.) and average primal integral. For a better quantitative assessment, relative percentage deviations from the fastest setting are shown. Table 4 summarizes the performance for the entire test bed as well as three interesting subgroups. The first subgroup "Diff" contains all instances on which activating ALNS has an effect on the solving process of SCIP for at least one selection strategy. On the complementary group "Equal", ALNS does not alter the solving process. A change in the path is detected by a change in the number of LP iterations of the main solution process. Both groups drop all instances that could be solved by none of the four settings. The last subgroup is the subset of MIPLIB 2010 [27] benchmark instances.

The overall fastest setting in this experiment is ALNS equipped with an Exp.3 selection algorithm. On the entire test bed, an approximate 2 % time improvement can be observed. Also with a UCB or ε -greedy selection, a time improvement can be

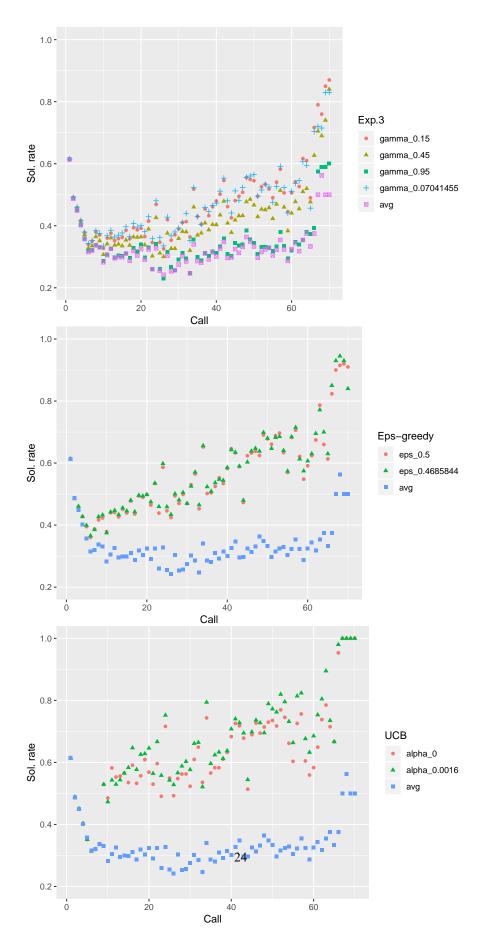


Figure 7: Average solution rate as a function of the individual call.

Group	Setting	Inst.	Tlim	Time	Rel. Time %	Integral	Rel. Int. %
All	Exp.3	665	263	358.61	-1.89	77204.62	-2.11
All	Eps-greedy	665	266	360.90	-1.26	78001.49	-1.10
All	UCB	665	264	360.17	-1.46	76516.88	-2.98
All	ALNS off	665	265	365.52	0.00	78868.44	0.00
Diff	Exp.3	110	2	136.40	-11.39	10281.80	-34.92
Diff	Eps-greedy	110	5	137.21	-10.87	12278.62	-22.27
Diff	UCB	110	3	137.55	-10.65	10046.82	-36.40
Diff	ALNS off	110	4	153.94	0.00	15797.51	0.00
Equal	Exp.3	293	0	35.05	0.19	12888.25	0.23
Equal	Eps-greedy	293	0	35.49	1.46	12876.27	0.14
Equal	UCB	293	0	35.29	0.88	12870.50	0.10
Equal	ALNS off	293	0	34.98	0.00	12858.12	0.00
MIPLIB2010	Exp.3	87	6	314.01	-4.59	21610.16	-23.68
MIPLIB2010	Eps-greedy	87	7	321.02	-2.46	23195.39	-18.08
MIPLIB2010	UCB	87	6	323.58	-1.69	21097.42	-25.49
MIPLIB2010	ALNS off	87	7	329.12	0.00	28315.92	0.00

Table 4: Performance results of ALNS with different selection algorithms

observed, albeit smaller. The time improvement is more pronounced for MIPLIB 2010, where ALNS with Exp.3 is more than 2 % faster than its bandit competitors and 4.6 % faster than SCIP without ALNS. Finally, for the set of affected instances, the ALNS time improvement (using Exp.3) is more than 11 %. A very similar time result has been obtained for the other two selection algorithms.

The primal integral is minimized by ALNS with the UCB selection strategy, closely followed by Exp.3. Overall, UCB achieves an improvement of 3 %, but the improvement is substantial for the subgroups MIPLIB2010 and Diff, where improvements of more than 25 % and 36 % are obtained, respectively. The ε -greedy selection also yields improved primal integrals for all sets of instances, especially on the set of affected instances. However, the improvements are less pronounced than for the other bandit algorithms. The subgroup "Equal" shows that the primal integral is almost not affected by ALNS if it does not affect the solution process. This indicates that the overhead caused by ALNS is negligible in case its solutions do not contribute to the overall search progress. Note that it is possible that the search is not affected even though ALNS finds a solution.

Overall, ALNS improves SCIP with all tested selection strategies with respect to both time and primal integral. The positive outcome for Exp.3 is unexpected because Exp.3 scored worse than UCB and ε -greedy in the simulation experiment. A possible explanation is the different scenario assumption of Exp.3. The important difference between the simulation and the MIP performance results is that solutions found by ALNS during the simulation experiment have been discarded and only reward information was kept. It is not unlikely that during the simulation, repeated calls to the same neighborhood resulted in the same solution. Designed for the stochastic scenario, UCB and ε -greedy aim at identifying a single, best performing neighborhood, which may give them an advantage over Exp.3 only in the simulation. The weighted randomized selection of Exp.3 may reduce the initial set of neighborhoods over time to two or three equally strong neighborhoods for an instance, or even continue using all available neighborhoods if they achieve similar rewards.

6 Conclusion

This article introduces Adaptive Large Neighborhood Search for MIP, a framework around eight well-known LNS neighborhoods from the literature. It has been implemented as a primal heuristic in SCIP and is publicly available since SCIP 5.0. The framework combines a selection procedure, which is governed by algorithms for the multi armed bandit problem, and the idea of generic additional variable fixings to adjust the complexity of the subproblems, as needed. We propose a reward function that combines the important aspects of solution quality and subproblem effort into a single number. We have used a simulation experiment to calibrate each bandit algorithm individually. Training the bandit algorithms with this reward function shows a clear trend to improve the solution rate with an increasing number of calls. As a byproduct of the simulation, we could see clear differences between the neighborhoods regarding the number of solutions they produce. Two of the neighborhoods that are most successful in our experiments, DINS and Local Branching, have been previously inactive in SCIP.

We currently see two future perspectives for this work. Adaptive algorithm selection may also be beneficial in other parts of the solver where the choice between similar methods largely affects the overall performance of the solver. In a recent article [25], promising results are presented for diving heuristics, and for dynamic switching between different pricing strategies of the Dual Simplex procedure to maximize the node throughput during the search. On the other hand, further algorithmic improvements regarding the use of auxiliary problems in general can be more easily incorporated into a single framework, such as the transfer of variable histories or conflict clauses, which may be very useful for the remaining search process.

Acknowledgements

The work for this article has been conducted within the Research Campus MODAL funded by the German Federal Ministry of Education and Research (BMBF grant number 05M14ZAM). The author would like to thank his colleagues Timo Berthold and Thomas Schlechte for their reviews and comments on earlier versions of this manuscript.

References

- [1] T. Achterberg. SCIP: Solving constraint integer programs. *Mathematical Pro*gramming Computation, 1(1):1–41, 2009.
- [2] T. Achterberg, T. Berthold, and G. Hendel. Rounding and propagation heuristics for mixed integer programming. In D. Klatte, H.-J. Lüthi, and K. Schmedders, editors, *Operations Research Proceedings 2011*, pages 71–76. Springer Berlin Heidelberg, 2012.
- [3] T. Achterberg, T. Koch, and A. Martin. MIPLIB 2003. *Operations Research Letters*, 34(4):1–12, 2006.

- [4] M. Bénichou, J.-M. Gauthier, P. Girodet, G. Hentges, G. Ribière, and O. Vincent. Experiments in mixed-integer programming. *Mathematical Programming*, 1:76– 94, 1971.
- [5] T. Berthold. Measuring the impact of primal heuristics. *Operations Research Letters*, 41(6):611–614, 2013.
- [6] T. Berthold. RENS-the optimal rounding. *Mathematical Programming Computation*, 6(1):33–54, 2014.
- [7] R. E. Bixby, S. Ceria, C. M. McZeal, and M. W. Savelsbergh. An updated mixed integer programming library: MIPLIB 3.0. *Optima*, 58:12–15, 1998.
- [8] R. Borndörfer, H. Hoppmann, and M. Karbstein. A configuration model for the line planning problem. In D. Frigioni and S. Stiller, editors, ATMOS 2013 - 13th Workshop on Algorithmic Approaches for Transportation Modeling, Optimization, and Systems, volume 33, pages 68 – 79, 2013.
- [9] S. Bubeck and N. Cesa-Bianchi. Regret analysis of stochastic and nonstochastic multi-armed bandit problems. *CoRR*, abs/1204.5721, 2012.
- [10] COIN-OR branch-and-cut MIP solver, 2016. https://projects.coin-or. org/Cbc.
- [11] Coral mip benchmark library, 2016. http://coral.ise.lehigh.edu/data-sets/mixedinteger-instances.
- [12] IBM ILOG CPLEX Optimizer, 2016. http://www-01.ibm.com/software/ integration/optimization/cplex-optimizer/.
- [13] R. J. Dakin. A tree-search algorithm for mixed integer programming problems. *The Computer Journal*, 8(3):250–255, 1965.
- [14] E. Danna, E. Rothberg, and C. L. Pape. Exploring relaxation induced neighborhoods to improve MIP solutions. *Mathematical Programming*, 102(1):71–90, 2005.
- [15] M. Fischetti and A. Lodi. Local branching. *Mathematical Programming*, 98(1-3):23–47, 2003.
- [16] M. Fischetti and A. Lodi. Repairing milp infeasibility through local branching. 35:1436–1445, 05 2008.
- [17] M. Fischetti and M. Monaci. Proximity search for 0-1 mixed-integer convex programming. *Journal of Heuristics*, 20(6):709–731, Dec 2014.
- [18] M. Fischetti and D. Salvagnin. Feasibility pump 2.0. Mathematical Programming Computation, 1(2):201–222, Oct 2009.
- [19] G. Gamrath, T. Berthold, S. Heinz, and M. Winkler. Structure-based primal heuristics for mixed integer programming. In *Optimization in the Real World*, volume 13, pages 37 – 53. 2015.
- [20] G. Gamrath, T. Koch, A. Martin, M. Miltenberger, and D. Weninger. Progress in presolving for mixed integer programming. *Mathematical Programming Computation*, 7(4):367–398, 2015.

- [21] S. Ghosh. DINS, a MIP Improvement Heuristic. In M. Fischetti and D. P. Williamson, editors, *Integer Programming and Combinatorial Optimization: 12th International IPCO Conference, Ithaca, NY, USA, June 25-27, 2007. Proceedings*, pages 310–323, Berlin, Heidelberg, 2007. Springer Berlin Heidelberg.
- [22] A. Gleixner, M. Bastubbe, L. Eifler, T. Gally, G. Gamrath, R. L. Gottwald, G. Hendel, C. Hojny, T. Koch, M. E. Lübbecke, S. J. Maher, M. Miltenberger, B. Müller, M. E. Pfetsch, C. Puchert, D. Rehfeldt, F. Schlösser, C. Schubert, F. Serrano, Y. Shinano, J. M. Viernickel, M. Walter, F. Wegscheider, J. T. Witt, and J. Witzig. The scip optimization suite 6.0. Technical Report 18-26, ZIB, Takustr. 7, 14195 Berlin, 2018.
- [23] G. Hendel. IPET interactive performance evaluation tools. https://github. com/GregorCH/ipet.
- [24] G. Hendel. New rounding and propagation heuristics for mixed integer programming. Bachelor thesis, 2011.
- [25] G. Hendel, M. Miltenberger, and J. Witzig. Adaptive algorithmic behavior for solving mixed integer programs using bandit algorithms. Technical Report 18-36, ZIB, Takustr. 7, 14195 Berlin, 2018.
- [26] E. B. Khalil, B. Dilkina, G. Nemhauser, S. Ahmed, and Y. Shao. Learning to run heuristics in tree search. In 26th International Joint Conference on Artificial Intelligence (IJCAI), 2017.
- [27] T. Koch, T. Achterberg, E. Andersen, O. Bastert, T. Berthold, R. E. Bixby, E. Danna, G. Gamrath, A. M. Gleixner, S. Heinz, A. Lodi, H. Mittelmann, T. Ralphs, D. Salvagnin, D. E. Steffy, and K. Wolter. MIPLIB 2010. *Mathematical Programming Computation*, 3(2):103–163, 2011.
- [28] P. Laborie and D. Godard. Self-adapting large neighborhood search: Application to single-mode scheduling problems. In P. Baptiste, G. Kendall, A. Munier, and F. Sourd, editors, *MISTA-07*, 08 2007.
- [29] A. H. Land and A. G. Doig. An automatic method of solving discrete programming problems. *Econometrica*, 28(3):497–520, 1960.
- [30] S. J. Maher, T. Fischer, T. Gally, G. Gamrath, A. Gleixner, R. L. Gottwald, G. Hendel, T. Koch, M. E. Lübbecke, M. Miltenberger, B. Müller, M. E. Pfetsch, C. Puchert, D. Rehfeldt, S. Schenker, R. Schwarz, F. Serrano, Y. Shinano, D. Weninger, J. T. Witt, and J. Witzig. The scip optimization suite 4.0. Technical Report 17-12, ZIB, Takustr. 7, 14195 Berlin, 2017.
- [31] L.-M. Munguía, S. Ahmed, D. A. Bader, G. L. Nemhauser, and Y. Shao. Alternating criteria search: a parallel large neighborhood search algorithm for mixed integer programs. *Computational Optimization and Applications*, 69(1):1–24, Jan 2018.
- [32] D. Pisinger and S. Ropke. A general heuristic for vehicle routing problems. Computers & Operations Research, 34(8):2403 – 2435, 2007.
- [33] E. Rothberg. An Evolutionary Algorithm for Polishing Mixed Integer Programming Solutions. *INFORMS Journal on Computing*, 19(4):534–541, 2007.

- [34] A. Sabharwal, H. Samulowitz, and C. Reddy. Guiding combinatorial optimization with UCT. In N. Beldiceanu, N. Jussien, and E. Pinson, editors, *CPAIOR*, volume 7298 of *Lecture Notes in Computer Science*, pages 356–361. Springer, 2012.
- [35] Xpress. FICO Xpress-Optimizer, 2016. http://www.fico.com/en/ Products/DMTools/xpress-overview/Pages/Xpress-Optimizer.aspx.

Appendix

Table 5: The MIP performance results from Section 5.3 for every instance. The 3 columns 2010, Diff, and Equal indicate the group membership of an instance to the respective group in Table 4.

ProblemName	2010	Diff	Equal		Т	ime (sec.)			Pri	im. Int.	
				Exp.3	UCB	<i>ɛ</i> -greedy	ALNS off	Exp.3	UCB	ε-greedy	ALNS of
10teams			~	13	13	13	12	558	588	599	60
22433			~	3	3	3	3	290	270	270	27
23588			\checkmark	6	6	6	6	212	202	222	20
30n20b8	~		\checkmark	256	254	255	254	15902	15736	15769	1581
50v-10				7200	7200	7200	7200	2921	2916	2912	297
Test3			\checkmark	5	5	5	5	195	195	195	19
alc1s1				7200	7200	7200	7200	3913	2832	3189	283
acc-tight4			√.	170	170	170	171	17000	17000	17000	1710
acc-tight5	~		~	118	116	117	116	11800	11 600	11700	1160
acc-tight6			×,	71	71	71	70	7060	7070	7100	704
aflow30a aflow40b			~	27 900	27 900	27 898	27 894	718 3868	736 3879	753 3861	71 372
air03	v		×	2	3	3	3	63	96	83	9/2
air04	./		v	27	26	27	27	262	222	252	25
air05	•			18	18	19	17	172	206	193	16
aligning				16	16	16	16	380	370	380	37
app1-2	1	1	•	5326	4415	7200	7200	177 568	135 961	309051	72000
arki001	•			7200	6777	7200	7200	392	416	434	43
ash608gpia-3col	1		1	61	61	61	61	6086	6074	6064	609
atlanta-ip				7200	7200	7200	7200	46308	51 595	42982	6587
atm20-100				7200	7200	7200	7200	720000	720 000	720000	72000
b2c1s1				7200	7200	7200	7200	17792	9487	10847	2491
bab1				7200	7200	7200	7200	1650	1 590	4326	323
bab3				7200	7200	7200	7200	720271	720122	720545	72032
bab5	\checkmark	\checkmark		677	871	1116	2819	2746	2707	2737	289
bc			\checkmark	1146	1151	1145	1143	15356	15685	15301	1530
bc1			√	254	254	251	247	6265	6306	6195	616
beasleyC3	~	\checkmark		99	76	108	72	532	504	515	55
bell3a			\checkmark	8	8	8	8	0	0	0	
bell5			\checkmark	1	1	1	1	10	10	10	
berlin_5_8_0				7200	7200	7200	7200	1223	1 2 3 2	1408	123
bg512142				7200	7200	7200	7200	36444	38919	33846	3798
biella1	\checkmark	\checkmark		722	722	234	709	2495	2521	1995	241
bienst1			√	35	36	36	35	151	170	179	14
bienst2	√.		\checkmark	342	342	343	343	471	467	500	47
binkar10_1	~	V		6	48	50	49	49	33	52	3
blend2		~		2	2	2	5 177	19	30	29	21
bley_x11 blp-ar98	~		~	177 7200	176 7200	178 7200	7200	16733 720000	16728 720000	16833 720002	1679 72000
blp-ic97				7200	7200	7200	7200	3661	4616	4613	460
bnatt350	/		\checkmark	1093	1094	1095	1 106	109300	109400	109 500	11060
bnatt400	v		v	1302	1296	1300	1 307	109,500	100700	109,500	10140
buildingenergy			•	7200	7200	7200	7200	17865	17 868	17894	1788
cap6000		1		5	5	5	5	29	66	59	2
circ10-3		•		7200	7200	7200	7200	720002	720 001	720001	72000
co-100				7200	7200	7200	7200	55008	54 391	54275	5422
core2536-691	1	~		59	49	58	108	273	249	273	35
core4872-1529				7200	7200	7 200	7200	18330	19 309	18893	1998
cov1075	\checkmark		\checkmark	135	135	135	135	166	166	167	16
csched007			1	2802	2748	2749	2740	5341	5243	5239	520
csched008			\checkmark	446	446	446	446	1454	1455	1464	142
csched010	\checkmark		\checkmark	2567	2569	2569	2567	4819	4829	4832	481
d10200				7200	7200	7200	7200	750	751	751	75
d20200				7200	7200	7200	7200	1127	1124	1121	112
dano3_3		\checkmark		69	54	69	68	535	577	535	53
dano3_4			~	82	62	82	37	457	437	477	47
dano3_5		\checkmark		158	166	183	159	376	399	376	39
dano3mip				7200	7200	7200	7200	27771	27675	27772	2775
danoint	~	\checkmark		5846	5841	5847	5957	584	585	759	59
datt256				7200	7200	7200	7200	719973	719952	719990	72004
dc1c				7200	7200	7200	7200	11541	10 906	27174	1145
dc11		,		7200	7200	7200	7200	43512	43 428	45 520	4305
dcmulti	,	V,		3	2	3	2	15	14	15	1
dfn-gwin-UUM	~	~		76	68	68	88	156	166	166	16
dg012142			,	7200	7200	7200	7200	175 566	111040	161012	18779
disctom			\checkmark	2	2	2	2	200	160	200	16
dolom1				7200	7200	7200	7200	549206	571 878	549027	54865
ds de bie				7200	7200	7200	7200	541837	542147	541870	54129
ds-big			/	7200	7200	7200	7200	510983 43	503 225 43	454460 43	498.60 8
dsbmip			~	1	1	1	1	45	43	43	2

	n. Int.	Prir			ïme (sec.)	1		Equal	Diff	2010	ProblemName
ALNS o	ϵ -greedy	UCB	Exp.3	ALNS off	<i>ɛ</i> -greedy	UCB	Exp.3				
	0	0	0	1	1	1	1	√.			egout
6 901	665 89880	649 90110	634 89667	113 7200	116 7200	113 7200	113 7200	\checkmark		~	eil33-2 eilA101-2
7	730	1 0 9 0	703	286	288	364	286		1	~	eilB101
	60	70	30	1	1	1	1	\checkmark			enigma
	0	0	0	1	1	1	1	V,		 	enlight13
	2 10	3 10	1	1	1	1	1	<i>\</i>		~	enlight14 enlight15
	4	7	3	1	1	1	1	~			enlight16
	1	0	1	1	1	1	1	√			enlight9
515	50400	51 500	50600	515	504	515	506	\checkmark			ex10
207	20755	20757	20758	7200	7200	7200	7200	,		,	ex1010-pi
39: 7200	3930 720001	4130 720001	3910 720001	39 7 200	39 7200	41 7200	39 7 200	~		~	ex9 f2000
200	237	234	245	7 200 54	57	55	57	1			fast0507
158	15984	15826	15841	7200	7200	7200	7200				fiball
	24	24	26	3	3	3	3	√			fiber
	98	94	93	8	8	8	8	V			fixnet6
291	1 20994	1 29034	1 43 809	7200	1 7 200	1 7 200	1 7 200	v			flugpl g200x740i
291.	10	0	10	1 1	1 1	1 200	1 200	~			g200x7401 gen
590	59013	51678	58915	7200	7200	7200	7200				germanrr
57	6599	4321	6482	7200	7200	7200	7200				germany50-DBM
	79	44	88	1	1	1	1	V			gesa2
-	44 20	52 10	22 12	1 5	1 5	1 5	1 5	<i>\</i>			gesa2-o gesa3
	20 90	90	60	3	3	3	3	v v			gesa3_o
807	42952	28 260	36139	3 3 5 8	1710	1264	1526		\checkmark	\checkmark	glass4
:	110	83	165	7200	7200	7200	7200			\checkmark	gmu-35-40
7200	720005	720 004	720036	7200	7200	7200	7200				gmu-35-50
35	4706 1600	4 225 2 392	3821 1355	7200 7200	7 200 7 200	7200 7200	7200 7200				gmut-75-50 gmut-77-40
29.	293	2 392	293	7200	7200	7200	7200				gnut-77-40 go19
-	9	9	9	1	1	1 1	1 200	~			gt2
7200	720000	720 000	720000	7200	7200	7200	7200				hanoi5
	22	20	20	1	1	1	1	\checkmark			haprp
12	1108	384	784 257	7 200 1 406	7 200 1 394	7200 1404	7200 1404	/			ic97_potential iis-100-0-cov
2:	256 1006	258 1 001	1004	6019	6002	6024	6020	v ./		¥	iis-bupa-cov
10	1089	1 107	1111	806	806	805	810	~		·	iis-pima-cov
4701	470244	470156	470211	7188	7189	7188	7189				in
261	26051	26051	26051	7200	7200	7200	7200				ivu06-big
1085	118778	114156	107 599	7200	7200	7200	7200				ivu52
2	288 63	282 129	280 62	7200 2977	7 200 2 340	7200 2962	7200 2347				janos-us-DDM k16x240
1.	4	4	2	1	2.540	2902	2.547	1	v		khb05250
	44	43	23	2	2	2	2		\checkmark		1152lav
109	10800	10900	10900	109	108	109	109	\checkmark			lectsched-1
2936	295109	294 531	295659	7200	7200	7200	7200	,			lectsched-1-obj
27 79	2770 8010	2780 7970	2830 8010	28 79	28 80	28 80	28 80	×			lectsched-2 lectsched-3
65	6536	6618	6573	96	96	97	96	~		1	lectsched-4-obj
43	3 5 7 5	4318	4319	4485	3445	4500	4498		\checkmark		leo1
169	21447	15996	15384	7200	7200	7200	7200				leo2
1541	119240	117481	88823	7200	7200	7200	7200				liu
144	14347 4557	14 447 4 551	14444 4526	7 200 807	7200 1019	7200 960	7 200 898		./		lotsize lrn
7200	720001	720 001	720001	7200	7200	7200	7200		•		lrsa120
	15	16	8	1	1	1	1	\checkmark			lseu
291	29190	29184	29184	7200	7200	7200	7200			√	m100n500k4r1
4	424	425	431	184	183	183	183	V		~	macrophage
196	13 9890	12 7315	13 7632	1 1 094	1 822	1 778	1 726	~	./		manna81 map06
196	9890	11764	12046	922	822 958	982	726 994		× ✓		map06 map10
33	3354	3 3 50	3 3 50	806	825	808	807	\checkmark	•		map10 map14
16	1676	1671	1681	337	351	337	346	\checkmark		\checkmark	map18
14	1410	1 409	1411	234	247	237	235	\checkmark		√	map20
6057 6851	605909 686991	605 874 685 178	492445 685128	7200 7200	7 200 7 200	7200 7200	7200				markshare1
3973	397 343	685 178 397 155	397313	7200	7200	7200	7200 7200				markshare2 markshare_5_0
3	315	317	315	1 883	1 895	1891	1878	\checkmark			mas74
	7	7	14	164	164	163	165	\checkmark			mas76
127	12769	12754	12821	7200	7200	7200	7200				maxgasflow
6 1	685 158	696 155	690 158	442 282	408	408 279	407	/	\checkmark	/	mc11 mcsched
1 150-	158 14974	155 15013	158 15003	282 7200	281 7200	279 7200	281 7200	v		v	mcsched methanosarcina
150	50	48	42	96	95	95	95	\checkmark		~	mik-250-1-100-1
40	4192	4142	4150	83	85	84	84	1		1	mine-166-5
28	2779	2856	2855	510	465	503	434		\checkmark	√	mine-90-10
7724	770608	771961	774420	7200	7200	7200	7200				mining
	25 10	10 0	25 0	1	1	1	1	<i>√</i>			misc03 misc06
1	10	71	91	8	8	8	8	×			misc06
15	1560	1 580	1490	16	16	16	15	~			mitre
10	1464	1 0 5 9	1058	7200	7200	7200	7 200				mkc
1	48	87	51	35	47	33	56		\checkmark		mkc1
	0	0	0	1	1	1	1	\checkmark			mod008
20	53	21	53	1	106	1 190	202		×,		mod010
20	1988 0	1994 0	2017	190	196	190	202	1	v		mod011 modglob
4897	290800	121615	104675	7200	7 2 0 0	7200	7 2 0 0	v			momentum1
	441953	337 153	441021	7200	7200	7200	7200				momentum3
4435	8033	21 397	7720		901	2873	787				

_

ProblemName	roblemName 2010 Diff Equal				Т	ime (sec.)		Prim. Int.				
				Exp.3	UCB	ε-greedy	ALNS off	Exp.3	UCB	ε-greedy	ALNS of	
mspp16	~		1	711	711	712	701	28 600	28 800	28500	2840	
mzzv11	¥		~	191	183	186	180	7483	7 349	7434	721	
mzzv42z		\checkmark		98	104	147	97	7325	7613	7467	727	
n15-3				7200	7200	7200	7200	148036	157 588	160244	18787	
n3-3 n3700				7200 7200	7200 7200	7 200 7 200	7200 7200	17848 35056	18766 35047	18114 33779	2128 4768	
n3705				7200	7200	7200	7200	48923	48 9 1 9	40248	4898	
n370a				7200	7 200	7200	7200	39635	39760	39649	3962	
n3div36	\checkmark		\checkmark	7153	7064	7140	7158	5 5 6 6	5 569	5568	5 5 7	
n3seq24	1	,		7200	7200	7200	7200	42413	41 152	41927	4198	
n4-3 n9-3	~	~		116 7200	129 7200	135 7200	135 7200	591 9717	671 8942	635 2574	65 697	
nag				7200	7200	7200	7200	163774	163 830	163781	16304	
neos-1053234			\checkmark	128	127	129	127	30	10	20	1	
neos-1053591		\checkmark		4	5	5	5	21	11	22	1	
neos-1056905			,	7200	7200	7200	7200	52523	65 360	88185	6990	
neos-1058477 neos-1061020		./	~	3 3777	3 3621	3 3779	3 3775	10 8252	10 8 171	10 8 2 4 0	2 825	
neos-1062641		v	1	1	1	1	1	10	30	30	325	
neos-1067731				7200	7 200	7200	7200	1002	1 0 0 1	1002	100	
neos-1096528		\checkmark		4563	4343	4542	4537	57648	56763	57428	5761	
neos-1109824	~		√.	17	17	17	17	625	635	605	60	
neos-1120495 neos-1121679			\checkmark	6 7200	6 7200	6 7200	6 7200	542 203015	553 263 262	562 263 381	52 26424	
neos-1122047			1	7200	7200	7200	7200	690	690	680	20424	
neos-1126860		~	•	1803	1781	1833	1792	1977	1959	1974	449	
neos-1151496			\checkmark	4	4	4	4	370	420	400	41	
neos-1171448		√		52	51	6	51	320	311	282	31	
neos-1171692 neos-1171737		× .		28	57	24	21	157	142	137 10038	15	
neos-11/1/3/ neos-1173026		V	1	1879 1	6810 1	7 200 1	3075 1	2390 19	10238 19	10038	605 1	
neos-1200887			\$	18	18	18	19	30	28	35	4	
neos-1208069			~	39	39	39	39	3900	3 880	3920	385	
neos-1208135			\checkmark	37	36	37	36	3 5 5 0	3470	3 5 7 0	346	
neos-1211578		,	\checkmark	2	2	2	2	8	25	25	2	
neos-1215259 neos-1215891		\checkmark	~	46 74	43 74	38 75	37 75	1408 741	1 365 771	1 343 761	1 3 3 7 4	
neos-1223462			~	259	259	259	257	25900	25 900	25900	2560	
neos-1224597			~	2	2	2	2	160	190	200	16	
neos-1228986			\checkmark	12	12	12	12	17	9	17		
neos-1281048			\checkmark	9	9	9	10	312	312	312	35	
neos-1311124 neos-1324574				7200 2748	7200 2715	7200 2717	7200 2755	17 20	16 20	16 20	1	
neos-1324374			v	7200	7200	7200	7200	10	10	10	1	
neos-1330635			\checkmark	1	1	1	1	28	51	48	5	
neos-1337307	\checkmark			7200	7200	7200	7200	7977	7987	7957	796	
neos-1346382				7200	7200	7200	7200	29	19	19	3	
neos-1354092				7200	7200 18	7200	7200	720000	720 000	720000	72000	
neos-1367061 neos-1396125	1		<i>√</i>	18 78	78	18 78	17 78	986 1605	986 1577	986 1582	98 157	
neos-1407044				7200	7 2 0 0	7200	7200	720001	720 000	720000	72000	
neos-1413153			\checkmark	5	5	5	4	203	229	237	19	
neos-1415183			~	8	8	8	8	521	489	523	48	
neos-1417043 neos-1420205			~	10	10 3	10 3	10 3	990 5	980 5	990 5	98 1	
neos-1420203			v	7200	7200	7200	7200	2835	2 848	2829	282	
neos-1420790				7200	7200	7200	7200	4985	4952	4948	495	
neos-1423785				7200	7200	7200	7200	138760	152139	153211	19672	
neos-1425699			~	1	1	1	1	0	0	0		
neos-1426662				7200	7200	7200	7200	70	82	64	10	
neos-1427181 neos-1427261				7200 7200	7200 7200	7 200 7 200	7200 7200	20 422	25 298	20 284	2 42	
neos-1429185				7200	7200	7200	7200	422	298	204	42	
neos-1429212				7200	7200	7200	7200	720003	720001	720001	72000	
neos-1429461				7200	7200	7200	7200	25	25	25	2	
neos-1430701			~	13	12	13	13	13	13	28	47635	
neos-1430811 neos-1436709				7200 7200	7200 7200	7 200 7 200	7200 7200	366219 22	356 555 22	376302 22	47635 2	
neos-1436713				7200	7200	7200	7200	266	256	260	25	
neos-1437164			\checkmark	1	1	1	1	62	91	102	6	
neos-1439395			~	1900	1903	1905	1 898	31	17	20	1	
neos-1440225			1	77	77	78	77	7740	7730	7760	774	
neos-1440447 neos-1440457			~	5 7 200	6 7200	6 7 200	5 7200	15 19	23 18	22 23	2	
neos-1440460				7200	7200	7200	7200	23	19	23	2	
neos-1441553		\checkmark		2	200	2	200	196	156	204	17	
neos-1442119				7200	7200	7200	7200	18	21	21	2	
neos-1442657				7200	7200	7200	7200	16	16	15	1	
neos-1445532				7200	7200	7200	7200	9821	9845	9884	984	
neos-1445738 neos-1445743		./		7200 41	7200 55	7200 56	7 200 55	62078 2478	69 034 2 463	69069 2497	6970 245	
neos-1445755		~		41	55 62	50 60	55 62	2478 2629	2463	2497	245 253	
neos-1445765		~		35	35	36	36	2520	2 5 5 5	2498	255	
neos-1451294			\checkmark	1424	1427	1441	1424	48283	48 511	48943	4828	
neos-1456979			\checkmark	2839	2845	2870	2836	7720	7 7 0 5	7876	765	
neos-1460246				7200	7200	7200	7200	23	23	23	2	
neos-1460265			\checkmark	1	1	1	1	91	82	51	5	
neos-1460543 neos-1460641				7200 7200	7200 7200	7200 7200	7200 7200	9423 101	9422 142	9425 127	942 14	
			1	200	200	200	200	2247	2233	2238	224	
neos-1461051												
			•	7 2 0 0	7200	7200	7200	150	150	150	15	
neos-1461051			·		7200 7200 7200	7200 7200 7200	7200 7200 7200		150 15 2242		15 1 152	

	n. Int.	Prir			me (sec.)	1		Equal	Diff	2010	ProblemName
ALNS	ϵ -greedy	UCB	Exp.3	ALNS off	ϵ -greedy	UCB	Exp.3				
47	3867	3753	3623	7200	7200	7200	7200				neos-1467467
	3 27	4 29	3	1 2	1 2	1	1 2	~			neos-1480121
	82	29 82	15 42	1	2	3	1	×			neos-1489999 neos-1516309
4	431	401	401	19	19	19	19	×			neos-1582420
21	1369	370	1524	7200	7200	7200	7200	•			neos-1593097
	65	70	71	7200	7200	7200	7200				neos-1595230
497	49783	49857	49694	595	595	596	594	\checkmark			neos-1597104
	53	43	53	1	1	1	1	\checkmark			neos-1599274
1061	108239	107 297	107279	1092	1114	1104	1104	\checkmark		√	neos-1601936
2	250	240	250	2	2	2	2	√			neos-1603512
10	990	980	990	10	10	10	10	\checkmark			neos-1603518
12 6323	1 267 632 550	1 262 632 569	1240 632446	7200 7200	7200 7200	7200 7200	7200 7200				neos-1603965 neos-1605061
4697	632550 548721	470463	632446 476171	4850	7200	4857	4915				neos-1605061 neos-1605075
4097	390	387	388	7129	7159	7110	7128	1	v		neos-1616732
1	158	158	158	7200	7200	7200	7200	•			neos-1620770
	10	10	0	6	6	6	6	\checkmark			neos-1620807
	61	21	21	7200	7 2 0 0	7200	7200				neos-1622252
4	411	452	418	35	35	35	35	\checkmark			neos-430149
15	1579	1 567	1567	310	343	353	346		\checkmark	~	neos-476283
	21	53	44	121	53	52	77		√		neos-480878
1	91	84	114	9	3	4	4		~		neos-494568
	26	26	26	7200	7200	7200	7200		,		neos-495307
3	326 10	381 10	368 10	9 1	9	9 1	8 1	/	~		neos-498623 neos-501453
	10	10	10	1	1	1	1	×			neos-501455 neos-501474
10	1095	1065	1086	199	201	200	202	\$			neos-503737
9	1000	995	1029	76	76	76	77				neos-504674
5	574	564	600	21	23	21	24		\checkmark		neos-504815
14	1 500	2430	1050	14	15	24	10		\checkmark		neos-506422
2157	215480	216040	215960	7200	7 2 0 0	7200	7200				neos-506428
10	1057	1115	1088	35	38	36	34		\checkmark		neos-512201
	102	97	83	2	2	2	2	√			neos-522351
1	151	151	160	2	2	2	2	√			neos-525149
-	0	0	0	1	1	1	1	v,			neos-530627
3 10	396 1110	379 1135	360 1131	61 67	61 68	61 68	61 68	~			neos-538867 neos-538916
5	588	588	589	25	25	25	25	×			neos-544324
2	270	273	264	21	22	22	21				neos-547911
310	30966	31 008	30820	5907	5898	5902	5865				neos-548047
740	85178	74 303	75429	7200	7200	7200	7200				neos-548251
3	321	295	319	47	49	48	49	\checkmark			neos-551991
	52	57	57	1	1	1	1	\checkmark			neos-555001
7	808	768	802	49	50	49	50	\checkmark			neos-555298
46	4582	4605	5426	2048	2039	2049	5858		~		neos-555343
113	7116	11 324	9595	4919	3658	4902	3327		√		neos-555424
1	149	119	152	4	3	3	5		V.		neos-555694
270	70	60	50	3	2	2 7 200	3 7200		~		neos-555771
270	27173 2756	27 173 2 758	27176 2758	7200 7200	7200 7200	7200	7200				neos-555884 neos-555927
1917	191 394	192 095	192119	7200	7200	7200	7200				neos-565672
1	110	140	140	8	8	8	8	1			neos-565815
	83	73	83	12	13	13	13	1			neos-570431
3	297	304	307	7200	7200	7200	7200				neos-574665
206	20500	20600	20500	206	205	206	205	\checkmark			neos-578379
12	1200	1 200	1200	7200	7200	7200	7200				neos-582605
16	1650	1650	1630	17	17	17	16	\checkmark			neos-583731
	0	0	0	7200	7200	7200	7200	,			neos-584146
1	142	138	116	3	7200	4	3	~			neos-584851
278	27 928	27 892	27892	7200	7200	7200	7200	/			neos-584866
5	579 316	605 306	619 271	28 10	28 11	28 11	28 10	× ./			neos-585192 neos-585467
3	121	179	120	653	71	281	50	v	5		neos-593853
12	1350	1 310	1280	21	22	201	21	~	•		neos-595904
2	260	210	270	5	5	5	6	V			neos-595905
4	483	453	493	20	20	20	20	\checkmark			neos-595925
1	140	140	137	13	11	11	13		\checkmark		neos-598183
2	280	273	276	134	134	134	136	\checkmark			neos-603073
255	16642	51452	33923	7200	7200	7200	7200				neos-611135
	55	55	26	17	18	17	18		\checkmark		neos-611838
	53	23	23	10	11	10	11	V,			neos-612125
	25 57	45 54	25 57	21	23	23 25	25 25	~	/		neos-612143 neos-612162
252	57 25 573	25 220	27457	22 1730	26 1735	1724	25 2547		×		neos-612162 neos-619167
232 91	23373 9184	9184	9186	7200	7200	7200	7200		v		neos-631164
29	2954	2953	2951	7200	7200	7200	7200				neos-631517
21	2160	2160	2100	7200	7200	7200	7200				neos-631694
49	4908	4 881	4431	7200	7200	7200	7200				neos-631709
505	50494	50730	50634	7200	7200	7200	7200				neos-631710
15	1490	1 4 9 0	1479	7200	7200	7200	7200				neos-631784
	59	67	37	1	1	1	1	\checkmark			neos-632335
	50	60	27	1	1	1	1	\checkmark			neos-633273
2	220	200	210	2	2	2	2	\checkmark			neos-655508
116	12771	12432	12132	6507	7200	7028	6551		\checkmark		neos-662469
17	1728	1764	1770	141	142	142	143	\checkmark		√	neos-686190
1	188	191	188	7200	7200	7200	7200				neos-691058
1	147	147	147	7200	7200	7200	7200				neos-691073
285	28998	28957	30563	1373	1376	1383	1404	\checkmark			neos-693347
278	28239	29694	28586	7200	7200	7200	7200				neos-702280
1	60	60	60	1	1	1	1	\checkmark			neos-709469
	122	121 720 000	122 720001	933 7200	6 7 200	5 7 200	38 7200		~		neos-717614 neos-738098
1 7200	720000										

ProblemName	2010	Diff	Equal		ТТ	ïme (sec.)			Pri	im. Int.	
				Exp.3	UCB	<i>ɛ</i> -greedy	ALNS off	Exp.3	UCB	<i>ɛ</i> -greedy	ALNS off
neos-775946			~	11	11	11	11	538	557	567	540
neos-777800			√.	25	23	22	18	2510	2 2 6 0	2200	1810
neos-780889			~	48	47	48	48	4800	4740	4830	4770
neos-785899 neos-785912			<i>\</i>	3 10	3 10	3 10	3 10	243 1012	263 976	253 972	273 1012
neos-785912			~	10	10	10	10	60	970	100	60
neos-787933			, ,	2	2	2	2	188	188	188	188
neos-791021				46	46	46	46	3571	3 5 8 1	3582	3521
neos-796608			1	1	1	1	1	0	0	0	0
neos-799838		\checkmark		18	21	18	24	663	684	673	720
neos-801834			\checkmark	23	23	22	22	77	78	74	76
neos-803219		×.		71	72	73	71	63	117	105	103
neos-803220		\checkmark	,	134	131	132	145	133	131	122	126
neos-806323 neos-807454			<i>√</i>	38 2	37 2	38 2	37 2	677 164	638 164	639 166	632 196
neos-807456			v	7200	7200	7 2 0 0	7200	720000	720 000	720000	720000
neos-807639			1	200	29	29	29	61	20 000	39	38
neos-807705			~	42	43	42	42	355	385	394	364
neos-808072			\checkmark	19	19	19	19	1408	1408	1407	1407
neos-808214			\checkmark	10	10	8	8	990	980	830	830
neos-810286			\checkmark	20	20	20	20	2020	2010	2010	2010
neos-810326			\checkmark	37	38	37	37	1242	1 248	1257	1236
neos-820146				7200	7200	7200	7200	720000	720 000	720000	720000
neos-820157			/	7200	7200	7200	7200	720000	720 000	720000	720000
neos-820879 neos-824661				54 22	54 22	51 22	53 22	1 209 1 078	1 189 1 068	1 1 5 1 1 0 8 0	1176 1084
neos-824661 neos-824695			* ./	22	22	7	7	332	341	334	334
neos-825075			~	1	2	2	2	127	160	147	150
neos-826224			~	7	7	8	7	382	362	392	375
neos-826250			~	2	3	3	3	138	142	168	187
neos-826650			\checkmark	1742	1738	1738	1739	19725	19615	19615	19525
neos-826694			\checkmark	5	5	5	5	247	248	248	248
neos-826812			\checkmark	2	2	2	3	143	117	113	156
neos-826841		,		7200	7200	7200	7200	50	50	50	50
neos-827015		~		457	480	482	470	13786	12739	12738	12641
neos-827175 neos-829552		./	~	3	3 111	162	3 111	216 6921	236 6936	236 7681	207 6918
neos-830439		v	\checkmark	1	1	102	1	20	30	30	10
neos-831188			~	176	175	174	174	2710	2740	2690	2690
neos-839838			1	1601	1594	1 598	1601	620	621	624	628
neos-839859		~		47	46	47	50	219	219	170	222
neos-839894				7200	7200	7200	7200	72120	45 063	72203	72120
neos-841664				7200	7200	7200	7200	1178	1 208	948	1248
neos-847051				7200	7200	7200	7200	50	52	52	44
neos-847302			,	7200	7200	7200	7200	1681	1648	1646	1660
neos-848150			~	1 7200	1 7 200	1 7 200	1 7 200	60 17584	60 17969	60	60 21044
neos-848198 neos-848589				7200	7200	7200	7200	85111	74 440	17833 74276	84 883
neos-848845			1	367	364	367	363	36700	36400	36700	36300
neos-849702	√		√	90	90	90	89	9010	8980	8950	8940
neos-850681		\checkmark		5	3	7	5	139	114	167	143
neos-856059			\checkmark	4377	4398	4408	4394	1907	1917	1920	1913
neos-859770			\checkmark	158	158	157	158	15758	15835	15706	15820
neos-860244			\checkmark	6	6	6	6	220	210	220	210
neos-860300		,	\checkmark	20	20	20	20	887	890	892	885
neos-862348		~	1	9	5	7	7	243	195	223	204
neos-863472 neos-872648			~	58 7200	56 7200	56 7200	57 7200	51 3932	51 4461	51 15298	51 15134
neos-873061				7200	7200	7200	7200	12466	5 199	8936	12106
neos-876808				7200	7200	7200	7200	322179	281 595	356148	359589
neos-880324			\checkmark	1	1	1	1	60	60	60	100
neos-881765			1	1	1	1	1	10	20	20	20
neos-885086			\checkmark	604	616	606	603	837	852	837	836
neos-885524		\checkmark		3758	7200	2326	7200	34332	46770	34624	46169
neos-886822			~	1883	1885	1884	1875	2329	2 3 2 6	2292	2287
neos-892255			1	22	22	22	22	30	30	30	10
neos-905856 neos-906865			~	508	511	511	508	30367	30450	30367	30267
neos-906865 neos-911880			*	234 2625	235 2621	234 2627	232 2614	77 154	74 152	67 157	50 147
neos-911970			~	2023	2021	2027	2014	134	132	113	147
neos-912015			~	10	10	10	10	648	603	642	602
neos-912013			~	4	4	4	4	420	390	400	420
neos-913984			~	12	11	12	11	1 1 9 0	1130	1170	1130
neos-914441			~	63	62	62	63	986	970	968	987
neos-916173			\checkmark	138	139	138	139	2289	2 2 9 2	2328	2340
neos-916792	\checkmark	\checkmark		1260	1229	1241	1253	4912	4992	5032	5137
neos-930752				7200	7200	7200	7200	7584	5332	7665	7560
neos-931517				7200	7200	7200	7200	50251	57152	57410	63640
neos-931538			\checkmark	9	9	9	9	500	480	480	503
neos-932721		~		8	2	8	8	86	105	85	95
neos-932816		\checkmark	,	5194	4977	5166	4252	27700	27721	27626	21493
neos-933364			v	326 4	327 3	326 4	325 3	49 390	51 350	55 390	49
neos-933550 neos-933562			v	4 7 200	7200	4 7 200	7200	390 999	350 986	390 1008	350 999
neos-933638		./		104	7200 97	105	104	3001	2950	3031	3001
neos-933815		v		7200	7200	7200	7200	65	2930	65	5001
neos-933966		5		141	43	141	141	4123	4052	4122	4131
neos-934278	\checkmark	•	\checkmark	140	139	140	139	4669	4667	4678	4667
neos-934441	-		•	7200	7200	7200	7200	4744	4 890	4876	4876
neos-934531			\checkmark	265	267	264	266	26500	26700	26400	26600
neos-935234				7200	7200	7200	7200	5284	6070	6189	6248
				7200	7200	7200	7200	6551	8185	8007	8185
neos-935348 neos-935496				7200	7200	7200	7200	3030	2913	3005	4746

ProblemName	2010	Diff	Equal		Т	ime (sec.)		Prim. Int.				
				Exp.3	UCB	ε-greedy	ALNS off	Exp.3	UCB	<i>ɛ</i> -greedy	ALNS o	
neos-935627			~	343	343	344	344	1995	1989	2004	200	
neos-935674			•	7200	7200	7200	7200	3 307	3707	3415	328	
neos-935769			\checkmark	51	51	51	51	1716	1716	1723	171	
neos-936660			\checkmark	201	202	202	200	2825	2736	2850	274	
neos-937446		\checkmark		142	141	181	142	3675	3 6 6 6	3491	360	
neos-937511			\checkmark	50	50	50	50	2478	2478	2480	243	
neos-937815				7200	7200	7200	7200	9310	11023	9240	927	
neos-941262				7200	7200	7200	7200	36301	36150	36578	3633	
neos-941313		~		297	372	379	371	8089	8 5 3 7	8577	85	
neos-941698 neos-941717			v	6 7200	6 7 200	6 7 200	6 7200	610 2005	610 1906	580 1990	63 193	
neos-941782				7200	7200	7200	7200	2005	2 0 9 8	2107	20	
neos-942323			1	3	3	7200	3	150	151	151	19	
neos-942830		1		1563	1560	730	1559	1633	2057	1575	20	
neos-942886			~	1	1	1	1	17	48	45		
neos-948126				7200	7200	7200	7200	62399	62449	62396	623	
neos-948268			\checkmark	5	5	5	5	470	490	470	4	
neos-948346				7200	7200	7200	7200	27 597	34850	35311	332	
neos-950242			\checkmark	494	492	493	492	33080	32960	32980	328	
neos-952987				7200	7200	7200	7200	720003	720121	720001	7200	
neos-953928		 Image: A second s		48	54	180	54	1301	1 2 9 1	1324	13	
neos-954925		~		431	633	325	588	6602	6409	6455	64	
neos-955215			\checkmark	3452	3416	3409	3402	35	35	56		
neos-955800		v,		71	72	72	71	3933	4425	4454	440	
neos-956971		v,		251	228	424	476	3455	3463	3470	34	
neos-957143		~	/	174	59	170	174	3296	3 299	3 2 9 9	33	
neos-957270		/	~	3	3	3	3	280	280	290	28	
neos-957323 neos-957389		v	/	56 18	40 18	39 17	37 17	851 1740	842 1740	851 1710	8- 17	
neos-960392		/	~	132	18	130	129	3780	3616	3786	37	
neos-983171		~		7200	7200	7200	7200	33111	32 832	35171	349	
neos-984165				7200	7200	7200	7200	74073	85 280	104587	813	
neos13	.(1	390	388	391	384	5682	5730	5733	55	
neos15	•	1	•	4334	7200	4425	6181	454	759	461	6	
neos16		•		7200	7200	7200	7200	2174	2184	2154	21	
neos18	1		1	56	56	56	56	383	372	380	3:	
neos6	•	1	•	62	110	74	73	2052	3 0 5 5	4306	424	
neos788725			~	253	251	254	253	25308	25079	25369	252	
neos808444			\checkmark	3100	3107	3086	3119	310000	310700	308600	3119	
neos858960			\checkmark	2377	2371	2381	2381	237667	237 079	238050	23809	
net12	√		\checkmark	991	984	989	987	7754	7754	7754	77-	
netdiversion	~	~		698	467	693	465	45150	41 898	44710	417	
newdano	√			7200	7200	7200	7200	2696	2633	2652	26	
nobel-eu-DBE				7200	7200	7200	7200	720000	720000	720000	7200	
noswot	~	\checkmark		125	129	125	129	9	10	34		
ns1111636				7200	7200	7200	7200	74578	74 570	74555	745	
ns1116954				7200	7200	7200	7200	720002	720003	720003	7200	
ns1158817			√	247	247	246	246	24672	24657	24594	246	
ns1208400	~		\checkmark	364	364	366	361	36100	36100	36300	357	
ns1456591			,	7200	7200	7200	7200	244990	245 058	246515	2459	
ns1606230			~	6328	6325	6333	6323	506541	506275	507128	5061	
ns1631475				7200	7200	7200	7200	267 598	267 815	266851	2677	
ns1644855			~	986 7194	986 7194	980 7195	985 7195	98555 719436	98 643 719 421	98042 719467	985 7194	
ns1663818 ns1685374				7 200	7 200	7 193	7 200	720001	720 001	720000	7200	
ns1686196			./	13	13	13	13	1278	1 3 29	1294	13	
ns1688347	1			150	152	152	148	3636	3 6 5 5	3646	35	
ns1696083	•		•	7200	7200	7200	7200	701703	705 076	702 220	7035	
ns1702808			1	39	38	38	38	3 860	3 801	3826	38	
ns1745726				14	15	15	15	1427	1463	1498	15	
ns1758913	~			3267	3266	3266	3251	235016	234 846	234946	2338	
ns1766074	√		V	589	585	587	586	58928	58456	58695	585	
ns1769397			1	23	23	22	23	2289	2 2 8 1	2246	234	
ns1778858				7200	7 200	7 2 0 0	7200	720000	720 000	720000	7200	
ns1830653	~		\checkmark	218	219	219	219	4536	4 568	4545	45	
ns1853823				7200	7200	7200	7 2 0 0	699473	699473	699472	6994	
ns1854840				7200	7200	7200	7200	683005	683 005	683 005	6830	
ns1856153				7200	7200	7200	7200	250968	250899	250897	2509	
ns1904248				7200	7200	7200	7200	109303	109 302	109304	1092	
ns1905797				7200	7200	7200	7200	720000	720 000	720000	7200	
ns1905800				7200	7200	7200	7200	720001	720001	720000	7200	
ns1952667			\checkmark	1317	1286	1288	1272	131700	128 600	128800	1272	
ns2081729				7200	7200	7200	7200	720001	720 003	720007	7200	
ns2118727			\checkmark	831	833	835	834	83061	83 270	83480	834	
ns2124243				7200	7200	7200	7200	50743	50744	50872	506	
ns2137859				7200	7200	7200	7200	131841	118770	132197	1316	
ns4-pr3 ns4-pr9				7200	7200	7200	7200	124	102	65	1	
				7200	7200	7200	7200	28	18 173011	35	1727	
ns894236 ns894244			/	7200 1435	7200	7200	7200	173111		175517	1727 1438	
ns894244 ns894786			\checkmark		1441	1438	1438	143 500	144100	143800		
ns894786 ns894788				7200 7200	7200 7200	7200 7200	7200 7200	181800	182 000	181500 720000	1804 7200	
ns894/88 ns903616				7200	7200		7200	720001	720 000	720 000	7200	
ns903616 ns930473				7200	7200	7200 7200	7200	720001 89399	720 001 89 457	720000 89559	7200	
			/		7200	7200	7200				894.	
nsa ner8k			v	3 7 200	7 200	3 7 200	3 7200	292 522791	243	282 523 587	5117	
nsr8k			/	390	7200				404722	523 587		
nsrand-ipx pu120-pr3			v	390 7200	390 7200	400 7200	389 7200	1546 36343	1 544 36 190	1567 36351	15- 362	
nu120-pr3 nu60-pr9				7200	7200	7200	7200	36343 2970	2978	36351 1428	362	
nuo0-pr9 nug08			1	124	1200	130	1200	2699	2 6 9 3	2834	29	
10206		./	v	33	48	36	34	1403	2693	2834 1415	13	
					+0						1.35	
nw04					7200	7200	7200	127518	08 3 3 6	98.440	12702	
				7200 7200	7200 7200	7200 7200	7200 7200	127518 91206	98 336 91 405	98440 90793	1270 912	

ProblemName	2010	Diff	Equal		Т	ime (sec.)			Pri	Prim. Int.				
				Exp.3	UCB	<i>ɛ</i> -greedy	ALNS off	Exp.3	UCB	ε -greedy	ALNS o			
opm2-z12-s14				7200	7200	7200	7200	180837	181 287	181324	18165			
opm2-z12-s7				7200	7200	7200	7200	281122	280743	281300	28137			
opm2-z7-s2 opt1217	~	~	\checkmark	430 1	727	489	487 1	7305 0	4967 0	7470 0	818			
p0033			~	1	1	1	1	1	1	1	1			
p0201			\checkmark	1	1	1	1	12	31	30	1			
p0282			√ √	1	1	1	1	7	3 10	5 10				
p0548 p100x588b			v	7 2 0 0	7200	7200	7200	8 6993	13 682	12270	1 1226			
p2756		\checkmark		4	4	4	4	63	83	92	4			
p2m2p1m1p0n100				7200	7200	7200	7200	720000	720 000	720000	72000			
p6b p80x400b				7200 7200	7200 7200	7200 7200	7200 7200	1687 720000	1 687 720 001	1691 720027	169 72000			
pb-simp-nonunif				7200	7200	7200	7200	346806	346 826	346973	3467			
pg		\checkmark		69	67	57	67	383	358	358	31			
pg5_34	1	~		1217	1834	951	1026	129 110	182	105 110	11			
pigeon-10 pigeon-11	v		\ \	594 3752	588 3760	589 3741	586 3751	100	110 100	140	11			
pigeon-12				7200	7200	7200	7 2 0 0	264	296	271	2			
pigeon-13				7200	7200	7200	7200	210	210	210	2			
pigeon-19			/	7200 174	7200 174	7200 174	7200 174	847 1146	914 1147	836 1166	94 118			
pk1 pp08a		1	v	2	2	2	2	51	31	50	110			
pp08aCUTS		~		2	2	2	2	37	38	37				
probportfolio				7200	7200	7200	7 2 0 0	65405	59 265	60348	60.34			
prod1			×,	24	24	24	25	20	17	20	1			
prod2 protfold			\checkmark	196 7200	196 7200	195 7200	196 7200	929 144 898	920 129453	918 111179	93 12934			
pw-myciel4	1		\checkmark	3756	3746	3744	3741	2419	2 3 2 4	2316	232			
qap10			1	67	66	68	67	1561	1534	1609	1.5			
qiu	~	\checkmark		33	34	33	34	1275	1 399	1255	14			
qnet1		1	~	3	3 2	3	3 2	56 23	88 54	80 40				
qnet1_0 queens-30		v		7200	7200	7200	7200	23032	23114	22985	230			
r80x800				7200	7200	7200	7200	227	428	323	4			
rail01			\checkmark	7032	7035	7032	7033	703243	703 478	703182	7032			
rail02 rail03				7200 7200	7 200 7 199	7200 7200	7200 7200	254304 719960	256166 719918	254889 719950	2532 7199			
rail507	1		1	7200	62	63	60	378	372	374	31			
ramos3	•		•	7 2 0 0	7200	7200	7200	116041	116043	116042	11604			
ran14x18		\checkmark		2384	1694	2139	2318	756	613	674	7:			
ran14x18-disj-8			V,	2086	2066	2070	2070	592	581	585	5			
ran14x18_1 ran16x16	./	1	\checkmark	3 501 62	3473 76	3467 62	3473 61	731 53	725 81	724 51	7:			
rd-rplusc-21	•	•		7200	7200	7200	7200	14235	14 2 3 4	14239	142			
reblock166		\checkmark		7200	7200	4715	7200	20103	20111	21157	1994			
reblock354				7200	7200	7200	7200	5344	5108	4888	55			
reblock420 reblock67			~	7200 235	7200 235	7200 235	7200 234	59084 1592	59 281 1 583	59189 1570	587 15			
rentacar	•	\checkmark	•	255	1	255	2.54	154	76	158	13			
rgn			\checkmark	1	1	1	1	23	23	23				
rlp1	,		,	7200	7200	7200	7200	4	4	4				
rmatr100-p10 rmatr100-p5	v		v	89 94	89 85	89 86	89 85	343 367	351 376	332 387	3:			
rmatr200-p10	•		•	7200	7200	7200	7200	24021	26472	32304	216			
rmatr200-p20				7200	7200	7200	7200	15005	19571	12388	150			
rmatr200-p5				7200	7200	7200	7200	15222	19624	7108	165			
rmine10 rmine14				7200 7200	7200 7200	7200 7200	7200 7200	21535 605761	21 537 605 764	21455 605743	215 6057			
rmine21				7 199	7198	7198	7 1 9 8	368 578	368 459	368619	368 3			
rmine25				7196	7197	7197	7197	673407	673 451	673477	6734			
rmine6	~		V.	1129	1122	1120	1118	1130	1121	1124	11:			
rocII-4-11 rocII-7-11	~		~	207 7200	208 7200	217 7200	211 7200	5 269 259 280	5 292 259 139	5467 259269	53- 2590			
rocII-9-11				7200	7200	7200	7200	328 847	331 902	328 876	3279			
ococoB10-011000				7200	7200	7200	7200	5171	5 2 4 6	5157	51			
rococoC10-001000	\checkmark	\checkmark		443	411	397	442	1439	1630	1179	14			
ococoC11-011100 ococoC12-111000				7200 7200	7 200 7 200	7200 7200	7200 7200	21247 49407	21 536 47 670	21 147 55 330	212: 553:			
roll3000	~		~	46	46	46	46	393	393	393	353.			
rout		\checkmark		121	137	135	135	101	94	81				
roy			\checkmark	1	1	1	1	7	7	7				
rvb-sub	/		1	7 200 620	7200	7200 615	7 200 609	151881 58700	151 891 57 200	398547 58200	1515 577			
satellites1-25 satellites2-60-fs	v		v	7 200	604 7200	7200	7 200	720000	720001	58200 720001	7200			
sct1				7200	7200	7200	7200	69014	80 5 3 3	54244	53 5			
sct32				7200	7200	7200	7200	272300	272110	271956	2709			
sct5			,	7200	7200	7200	7200	21924	53 153	19131	189			
set1ch set3-10			\checkmark	1 7 200	1 7 200	1 7200	1 7200	13 147 327	28 120736	27 69623	69.54			
set3-15				7200	7200	7200	7200	147 527	68 669	73577	1013			
set3-20				7200	7200	7200	7200	64192	97 008	66692	8610			
seymour				7200	7200	7200	7200	1588	1742	1438	120			
seymour-disj-10				7200	7200	7200	7200	1906	2449	2339	190			
shipsched shs1023				7200 7200	7 200 7 200	7200 7200	7200 7200	294258 533971	294 107 534 558	294053 532187	2942 5307			
sienal				7200	7200	7200	7200	501518	554558 180502	300985	1760			
sing161				7200	7200	7200	7200	119015	118 531	118168	1176			
sing2				7200	7200	7200	7200	34156	37 086	40746	4069			
sing245				7200	7200	7200	7200	93315	93181	90179	928			
sing359 sp97ar		~		7200 4965	7200 5119	7 200 5 508	7200 6092	199281 3585	198945 4022	199536 4330	19931 396			
		v		7200	7200	7 200	7 200	1953	1 600	1291	590 94			
sp97ic														

ProblemName	2010	Diff	Equal		Т	ime (sec.)			Pri	im. Int.	
				Exp.3	UCB	ε-greedy	ALNS off	Exp.3	UCB	ε-greedy	ALNS off
sp98ar				7200	7200	7200	7200	6469	4884	5810	4753
sp98ic	√		~	1434	1440	1441	1431	3189	3186	3188	3176
sp98ir	√	\checkmark		61	51	82	66	227	241	299	291
stein27			~	1	2	1	1	0	0	0	0
stein45			√	28	28	28	28	9	11	12	11
stockholm				7200	7200	7200	7200	73504	73 507	73495	73496
stp3d				7200	7200	7200	7200	720003	720004	720002	720003
sts405				7200	7200	7200	7200	13499	13491	13487	13484
sts729				7200	7200	7200	7200	6714	6706	6727	6712
swath				7200	7200	7200	7200	4485	4 5 0 2	4527	4457
t1717				7200	7200	7200	7200	182238	182192	182164	182199
t1722				7200	7200	7200	7200	97985	96676	91628	97322
tanglegram1	~		~	385	390	388	386	895	900	905	894
tanglegram2	~		~	9	9	9	9	177	169	169	195
timtab1	~	~		89	100	95	101	578	859	609	860
timtab2				7200	7200	7200	7200	14860	14888	14883	14852
toll-like				7200	7200	7200	7200	1835	1844	1839	1841
tr12-30			~	1442	1444	1440	1442	61	60	61	59
triptim1	~	~		447	268	447	450	22037	21 0 26	22043	22053
triptim2				7200	7200	7200	7200	173782	174882	177781	174282
triptim3				7200	7200	7200	7200	81753	81753	81753	81853
tw-myciel4				7200	7200	7200	7200	1468	1 507	1460	1457
uc-case11				7200	7200	7200	7200	8966	8957	8946	8939
uc-case3				7200	7200	7200	7200	8397	8038	8018	7946
uct-subprob			1	1065	1064	1066	1062	1479	1494	1481	1478
umts		~		3966	2698	6103	3945	406	402	619	389
unitcal_7	1		1	275	274	274	274	4840	4820	4830	4850
Abbry-8-25_70				7200	7200	7200	7200	10781	10676	10683	10608
van				7200	7200	7200	7200	89471	93927	78965	70697
vpm1			~	1	1	1	1	0	0	0	0
vpm2				2	2	2	2	43	53	66	43
vpphard	1		•	7200	7200	7200	7200	689845	690 004	690144	689640
vpphard2	•			7200	7200	7200	7200	634470	634712	642961	634 393
wachplan			1	933	936	938	937	1680	1760	1830	1640
n100-mw99-14			•	7200	7200	7200	7200	531843	531 683	531586	531843
zib01				30	31	30	30	3020	3 0 9 7	3028	3025
zib01 zib02				7200	7200	7200	7200	0	0	0	023
zib54-UUE	1	1		2853	2291	2644	2310	1495	1545	1460	1502