

Takustraße 7 D-14195 Berlin-Dahlem Germany

Konrad-Zuse-Zentrum für Informationstechnik Berlin

> GERALD GAMRATH, THORSTEN KOCH, ALEXANDER MARTIN<sup>\*</sup>, MATTHIAS MILTENBERGER, DIETER WENINGER<sup>\*</sup>

# Progress in Presolving for Mixed Integer Programming

\* FAU Erlangen-Nürnberg, Cauerstr. 11, 91058 Erlangen, Germany, {alexander.martin, dieter.weninger}@math.uni-erlangen.de

Herausgegeben vom Konrad-Zuse-Zentrum für Informationstechnik Berlin Takustraße 7 D-14195 Berlin-Dahlem

Telefon: 030-84185-0 Telefax: 030-84185-125

e-mail: bibliothek@zib.de URL: http://www.zib.de

ZIB-Report (Print) ISSN 1438-0064 ZIB-Report (Internet) ISSN 2192-7782

# Progress in Presolving for Mixed Integer Programming

Gerald Gamrath  $\cdot$  Thorsten Koch  $\cdot$  Alexander Martin

Matthias Miltenberger · Dieter Weninger

#### Abstract

Presolving attempts to eliminate redundant information from the problem formulation and simultaneously tries to strengthen the formulation. It can be very effective and is often essential for solving instances. Especially for mixed integer programming problems, fast and effective presolving algorithms are very important. In this paper, we report on three new presolving techniques. The first method searches for singleton continuous columns and tries to fix the corresponding variables. Then we present a presolving technique which exploits a partial order of the variables to induce fixings. Finally, we show an approach based on connected components in graphs. Our computational results confirm the profitable use of the algorithms in practice.

# 1 Introduction

In order to eliminate redundant information and to strengthen the formulation of an integer program, solvers apply a number of techniques before the linear programming relaxation of an instance is solved. This first step is referred to as presolving or preprocessing. The solvers then work with this reduced formulation rather than the original and recover the values of original variables afterwards. Presolving techniques are not only applied before solving the linear programming relaxation at the root node in a branch-and-bound tree, a reduced form called node presolving is also performed at all other nodes of the tree.

Presolving has been applied for solving linear and mixed integer programming problems for decades. Brearly et al. [15] and Williams [28] discussed bound tightening, row elimination, and variable fixings in mathematical programming systems, while Andersen and Andersen [6] published presolving techniques in the context of linear programming. In addition, presolving techniques on zero-one inequalities have been studied by Guignard and Spielberg [19], Johnson and Suhl [22], Crowder et al. [16], and Hoffman and Padberg [20]. Williams [29] pointed out a projection method for the elimination of integer variables and Savelsbergh [26] investigated preprocessing and probing techniques for mixed integer programming problems. An overview of different presolving techniques can be found in the books of Nemhauser [25] and Wolsey [30], in Fügenschuh and Martin [18] as well as Mahajan [24]. Details on implementing presolving techniques effectively within a mixed integer linear programming solver are discussed in Suhl and Szymanski [27], Atamtürk and Savelsbergh [8] and Achterberg [2].

Gerald Gamrath, Thorsten Koch, Matthias Miltenberger: {gamrath, koch, miltenberger}@zib.de,

Zuse Institute Berlin, Takustr. 7, 14195 Berlin, Germany

Alexander Martin, Dieter Weninger: {alexander.martin, dieter.weninger}@math.uni-erlangen.de,

FAU Erlangen-Nürnberg, Cauerstr. 11, 91058 Erlangen, Germany

The impact of presolving on the entire solution process of mixed integer linear problems was published in Bixby and Rothberg [12]. By disabling root presolving, a mean performance degradation of about a factor of ten was detected. Only cutting planes had an even bigger influence on the solving process. This motivated us to look for further profitable presolving algorithms.

The paper is organized as follows. In Section 2 the notation is presented. Section 3 describes a presolving technique we call *Stuffing Singleton Columns*, where continuous variables with only one non-zero coefficient in the coefficient matrix are tried to be fixed at a suitable bound. In Section 4, we show another column based method called *Dominating Columns* working on a partial order. Through this relation, a consecutive behavior of the variable values arises of which fixings and bounds can be derived. Then, in Section 5 a technique based on *Connected Components* is presented. Such an approach is obvious, but was to the best of our knowledge not yet published in the context of presolving. In Section 6 we show computational results for all three illustrated presolving techniques with SCIP [3] on MIPLIB [11, 4, 23] and supply chain management instances and close with our conclusions in Section 7.

## 2 Notation and Basics

Consider a mixed integer program (MIP) in the following form:

$$\begin{array}{ll} \min & c^T x \\ \text{s.t.} & Ax \leq b \\ & 0 \leq \ell \leq x \leq u \\ & x \in \mathbb{Z}^p \times \mathbb{R}^{n-p} \end{array}$$
(1)

with  $c \in \mathbb{R}^n, \ell \in \mathbb{R}^n_+, u \in \mathbb{R}^n_+, A \in \mathbb{R}^{m \times n}, b \in \mathbb{R}^m$  and  $p \in \{0, 1, \dots, n\}$ .

We will use the notation  $A_{j}$  to select the entire column j of the matrix A. Accordingly,  $A_{i}$ . extracts all coefficients of row i.

For a vector  $x \in \mathbb{R}^n$  we call supp  $(x) = \{i \in \{1, 2, \dots, n\} \mid x_i \neq 0\}$  the support of x.

In [15] a procedure for tightening bounds of variables can be found. Fundamental are the maximal (2) and minimal (3) activity of a linear constraint  $a_r^T x$ .

$$U_r = \sum_{\forall k, a_{rk} > 0} a_{rk} u_k + \sum_{\forall k, a_{rk} < 0} a_{rk} \ell_k \tag{2}$$

$$L_r = \sum_{\forall k, a_{rk} > 0} a_{rk} \ell_k + \sum_{\forall k, a_{rk} < 0} a_{rk} u_k \tag{3}$$

 $L_r$  may be  $-\infty$  and  $U_r$  may be  $\infty$ . Obviously  $L_r \leq a_r^T x \leq U_r$  is satisfied. Using the minimal activity  $L_r$ , it is possible to calculate new upper and lower bounds  $u_j^*$  and  $\ell_j^*$  for variable  $x_j$ . For all feasible solutions x it holds that

$$x_j \le \frac{b_r - L_r + a_{rj}\ell_j}{a_{rj}} = u'_{rj}, \forall r \; a_{rj} > 0$$
(4)

$$x_j \ge \frac{b_r - L_r + a_{rj}u_j}{a_{rj}} = \ell'_{rj}, \forall r \; a_{rj} < 0$$
(5)

Thus we obtain potentially new bounds by

$$u_{j}^{*} = \min\{u_{j}, \min_{\forall r \ a_{rj} > 0}\{u_{rj}'\}\}$$
$$\ell_{j}^{*} = \max\{\ell_{j}, \max_{\forall r \ a_{rj} < 0}\{\ell_{rj}'\}\}$$

For integer variables we may also apply rounding

$$u_j^* = \min\{u_j, \min_{\forall r \ a_{rj} > 0} \{ \lfloor u_{rj}' \rfloor \}\} \quad \text{or} \quad \ell_j^* = \max\{\ell_j, \max_{\forall r \ a_{rj} < 0} \{ \lceil \ell_{rj}' \rceil \}\}.$$

# **3** Stuffing Singleton Columns

A singleton column is a column of the matrix A with  $|\text{supp}(A_{j})| = 1$ . The presolving technique presented in this section works through a set of singleton columns of continuous variables  $x_{j}$  within a row r and tries to fix them at the relevant bound.

As an example, consider the continuous knapsack problem:

$$\max c^T x \text{s.t.} \quad a^T x \le b 0 \le x_j \le 1, j = 1, \dots, n x \in \mathbb{R}^n_+, c \in \mathbb{R}^n_+, a \in \mathbb{R}^n_+, b \in \mathbb{R}_+$$

Here, we are not forced to pack an item completely or not at all like in the binary knapsack problem, because it is possible to pack any fraction between 0 and 1 of an item. Suppose that we first sort the items monotonically decreasing by their ratio  $c_j/a_j$ . Let t be the greatest index such that  $\sum_{j=1}^{t} a_j \leq b$ . We pack all items  $x_1, \ldots, x_t$  entirely, fill the left capacity with  $x_{t+1} = (b - \sum_{j=1}^{t} a_j)/a_{t+1}$  and all other items  $x_{t+2}, \ldots, x_n$  stay completely outside of the knapsack. Obviously, this gives us an optimal solution without solving a linear program.

Transferring the above idea to (1) evokes two difficulties. Integer variables are present and variables usually appear in more than one row. So we cannot simply proceed like in the continuous knapsack problem. To solve the difficulties we act as follows. We are only interested in the case where  $c_j/a_{rj} < 0$ , because *duality fixing* [18] already covers the case  $c_j/a_{rj} \ge 0$ . In contrast to duality fixing, we use additional information about the rows. In the following, we will focus on the case  $a_{rj} > 0$  and  $c_j < 0$ . For a given row r, the set of variables to be considered are:

$$J(r) = \{ j \in \{1, \dots, n\} \mid x_j \in \mathbb{R} \land |\text{supp}(A_{j})| = 1 \land a_{rj} > 0 \land c_j < 0 \}.$$

Furthermore, we use the following two activities, which are similar to the maximal (2) and minimal activity (3) of row r except that continuous singleton columns  $x_j$  with  $j \in J(r)$  are considered at their lower bounds.

$$\begin{split} \tilde{U}_r &= \sum_{\substack{j \in J(r) \\ \ell_j > 0}} a_{rj} \ell_j + \sum_{\substack{j \notin J(r) \\ a_{rj} > 0}} a_{rj} u_j + \sum_{\substack{j \notin J(r) \\ a_{rj} < 0}} a_{rj} \ell_j \\ \tilde{L}_r &= \sum_{\substack{j \in J(r) \\ \ell_j > 0}} a_{rj} \ell_j + \sum_{\substack{j \notin J(r) \\ a_{rj} < 0}} a_{rj} u_j + \sum_{\substack{j \notin J(r) \\ a_{rj} > 0}} a_{rj} \ell_j \end{split}$$

As input parameters of the algorithm there are J(r),  $\tilde{L}_r$ ,  $\tilde{U}_r$ , the variables x, the lower bounds  $\ell$ , the upper bounds u, the coefficients of row r with  $a_r = A_r$ , the corresponding right-hand side  $b_r$  and the coefficients of the objective function c. Output are fixings of variables  $x_j$  with  $j \in J(r)$ . First, we sort the ratios  $c_j/a_{rj} < 0$  and start with the smallest ratio. If  $\alpha \leq b_r - \tilde{U}_r + \beta$  is fulfilled  $(\alpha, \beta \in \mathbb{R} \text{ as defined in Algorithm 1 lines 3 and 4})$ , there is enough room for setting  $x_j$  to the upper bound and the value of the objective function improves because  $c_j < 0$ . If  $b_r \leq \tilde{L}_r$  is satisfied, there is not sufficient space left and we can fix  $x_j$  at its lower bound.

**Algorithm 1** Stuffing Singleton Columns for  $a_{rj} > 0$  and  $c_j < 0$ 

Input:  $J(r), L_r, U_r, x, \ell, u, a_r, b_r, c$ **Output:** Fixings of variables  $x_j$  with  $j \in J(r)$ 1: Determine a sorted index list s of J(r) such that  $\frac{c_{s_1}}{a_{rs_1}} \leq \ldots \leq \frac{c_{|s|}}{a_{r|s|}}$ 2: for all k = 1, ..., |s| do 3:  $\alpha = a_{rs_k} \cdot u_{s_k}$ 
$$\begin{split} \beta &= a_{rs_k} \cdot \ell_{s_k} \\ \text{if } \alpha &\leq b_r - \tilde{U}_r + \beta \text{ then} \end{split}$$
4: 5: $x_{s_k} = u_{s_k}$ else if  $b_r \leq \tilde{L}_r$  then 6: 7:  $x_{s_k} = \ell_{s_k}$ 8: end if 9: 
$$\begin{split} \tilde{L}_r &= \tilde{L}_r + \alpha - \beta \\ \tilde{U}_r &= \tilde{U}_r + \alpha - \beta \end{split}$$
10: 11: 12: **end for** 

The algorithm with  $a_{rj} < 0$  and  $c_j > 0$  is working similarly. This time we do not try to fix as much variables as possible at the upper bound to achieve a better objective function. Now the point is to ensure feasibility while deteriorating the objective function as little as possible. Therefore we begin with the greatest ratio.  $\alpha \ge b_r - \tilde{L}_r + \beta$  indicates that we need  $x_{s_j}$  at its upper bound even if the objective function is getting worse. If  $b_r \ge \tilde{U}_r$  is fulfilled we fix the corresponding variable at the lower bound.

Both algorithms can be implemented to run very fast. Hence, they do not impact the performance on instances, e.g. from the MIPLIB, where only few reductions are found. In practical problems, such as supply chain management, stuffing singleton columns may, however, find fixings quite often (see Section 6).

Finally, it should be mentioned that singleton continuous columns sometimes deliver valuable dual information for linear programming problems (see [15]). This information can also be of great interest for (1). For example, it is possible to use this dual information in conjunction with complementary slackness to fix continuous variables at the lower bound in the primal problem, as described in [10]. Ideally, one tries to exploit this information first and then apply stuffing.

## 4 Dominating Columns

This presolving technique is based on a relation between two variables. We first introduce the corresponding relation and present an important property of it. After that, we show criteria that often allow to derive better bounds on variables or fix variables at one bound.

## 4.1 Dominance Relation

**Definition 1.** Let (1) and two variables  $x_j$  and  $x_i$  be given. In addition both variables are of the same type, i.e. binary, integer or continuous. We say  $x_j$  dominates  $x_i$  ( $x_j \succ x_i$ ), if

(i)  $c_j \leq c_i$ ,

(ii)  $a_{rj} \leq a_{ri}$  for every constraint r.

We call  $x_i$  the dominating variable and  $x_i$  the dominated variable.

Definition 1 is a reflexive, antisymmetric and transitive relation on the coefficients of the variables and therefore a *partial order* (poset). Because by this relation a consecutive behavior of the variable values arises, it can also be seen as a dominance relation.

The idea of exploiting a kind of a dominance relation between variables for presolving is not new. Andersen and Andersen [6] used dominating columns for presolving of linear programming problems and Borndörfer [14] in the context of set partitioning problems. In addition, Babayev and Mardanov [9] and Zhu and Broughan [32] introduced procedures based on comparing pairs of columns for reducing the number of integer variables mostly applied on knapsack problems. Our method can be seen as a generalization and extension of existing dominating columns approaches for mixed integer programming problems. In combination with a special bound analysis we are not only able to fix variables to zero, but can also fix variables at an arbitrarily lower or upper bound if certain properties are fulfilled.

The following two examples illustrate Definition 1.

#### Example 1.

It holds  $x_1 \succ x_2$  and the optimal solution is  $x_1 = 3, x_2 = 0, x_3 = 0, x_4 = \frac{3}{2}$  with optimal value -12.

#### Example 2.

Again  $x_1 \succ x_2$  and the optimal solution is  $x_1 = 4, x_2 = 2, x_3 = 0, x_4 = \frac{3}{2}$  with optimal value  $\frac{3}{2}$ .

In both examples, one of the variables involved in the dominance relation is at one of its bounds in the optimal solution. This is a general property of the dominance relation that we will prove in the following. In order to do that, we first show that increasing the dominating variable and decreasing the dominated variable by the same amount preserves feasibility and optimality as long as the variable bounds are still satisfied.

**Lemma 1.** Let  $\bar{x}$  be a feasible solution for (1) and  $x_j \succ x_i$ . For  $0 < \alpha \in \mathbb{R}$ , we define  $x^*$  with

$$x_k^{\star} = \begin{cases} \bar{x}_k + \alpha & k = j, \\ \bar{x}_k - \alpha & k = i, \\ \bar{x}_k & else \end{cases}$$

If  $x_j^* = \bar{x}_j + \alpha \leq u_j$  and  $x_i^* = \bar{x}_i - \alpha \geq \ell_i$ , then  $x^*$  is feasible and its objective value is not worse than the one of  $\bar{x}$ .

*Proof.* For every constraint  $a_r^T x \leq b_r$ , we get

$$\sum_{k=1}^{n} a_{rk} x_{k}^{\star} = \sum_{\substack{k=1\\k\neq i,j}}^{n} a_{rk} \bar{x}_{k} + a_{rj} (\bar{x}_{j} + \alpha) + a_{ri} (\bar{x}_{i} - \alpha)$$
$$= \underbrace{\sum_{\substack{k=1\\k\neq i,j}\\\leq b_{r}}}^{n} a_{rk} \bar{x}_{k} + \alpha \underbrace{(a_{rj} - a_{ri})}_{\leq 0} \leq b_{r}.$$

Obviously, also the bounds of the variables are fulfilled, hence  $x^*$  is feasible. Additionally, we know from Definition 1 that  $c_j \leq c_i$ , thus  $c^T x^* = c^T \bar{x} + \alpha(c_j - c_i) \leq c^T \bar{x}$ , i.e., the objective value is not getting worse.

This leads us to the following theorem which states that the dominated variable is at its lower bound or the dominating variable is at its upper bound in at least one optimal solution.

**Theorem 1.** Let  $x_j \succ x_i$ , then there always exists an optimal solution  $x^*$  with

$$x_j^\star = u_j \quad \lor \quad x_i^\star = \ell_i$$

*Proof.* Let  $\bar{x}$  be an optimal solution with  $\bar{x}_j < u_j \land \bar{x}_i > \ell_i$ . We construct a feasible solution  $x^*$  with  $c^T x^* \leq c^T \bar{x}$  by defining  $\alpha = \min\{\bar{x}_i - \ell_i, u_j - \bar{x}_j\}$  and applying Lemma 1. Since  $\bar{x}$  is optimal,  $c^T x^* = c^T \bar{x}$  and  $x^*$  is optimal, too. By the definition of  $\alpha$ , also  $x_j^* = u_j \lor x_i^* = \ell_i$  holds.

### 4.2 Predictive Bound Analysis

Based on Theorem 1 we will now describe sufficient conditions which allow in combination with Definition 1 to tighten bounds or fix variables. We first extend the maximal and minimal row activity from (2) and (3) as a function in one variable  $x_t$ .

**Definition 2.** Let a linear constraint  $a_r^T x \leq b_r$  and a variable  $x_t = \xi$  be given. We denote by

$$U_{r}^{t}(\xi) = \sum_{\substack{k=1\\k \neq t \\ a_{rk} > 0}}^{n} a_{rk}u_{k} + \sum_{\substack{k=1\\k \neq t \\ a_{rk} < 0}}^{n} a_{rk}\ell_{k} + a_{rt}\xi$$

the conditional maximal activity of the linear constraint w.r.t.  $\xi$  and by

$$L_{r}^{t}(\xi) = \sum_{\substack{k=1\\k \neq t\\a_{rk} > 0}}^{n} a_{rk}\ell_{k} + \sum_{\substack{k=1\\k \neq t\\a_{rk} < 0}}^{n} a_{rk}u_{k} + a_{rt}\xi$$

the conditional minimal activity of the linear constraint w.r.t.  $\xi$ .

In case the sum is not well-defined because both positive as well as negative infinite contributions occur, we define  $U_r^t(\xi) = +\infty$  and  $L_r^t(\xi) = -\infty$ . These cases will be excluded in the criteria for changing bounds or fixing variables anyway.

Definition 2 will now be used to define specific functions, which predict in dependence of the value  $\xi$  of one variable  $x_t$  the bound of another variable. We call this approach predictive bound analysis.

**Definition 3.** Let (1) and two variables  $x_s$  and  $x_t = \xi$  be given. We define the following functions:

$$\begin{aligned} \text{MAXL}_{s}^{t}(\xi) &= \max_{r=1,...,m} \left\{ \frac{b_{r} - L_{r}^{t}(\xi) + a_{rs}u_{s}}{a_{rs}} \mid a_{rs}, a_{rt} < 0 \right\} \\ \text{MAXU}_{s}^{t}(\xi) &= \max_{r=1,...,m} \left\{ \frac{b_{r} - U_{r}^{t}(\xi) + a_{rs}\ell_{s}}{a_{rs}} \mid a_{rs}, a_{rt} < 0 \right\} \\ \text{MINL}_{s}^{t}(\xi) &= \min_{r=1,...,m} \left\{ \frac{b_{r} - L_{r}^{t}(\xi) + a_{rs}\ell_{s}}{a_{rs}} \mid a_{rs}, a_{rt} > 0 \right\} \\ \text{MINU}_{s}^{t}(\xi) &= \min_{r=1,...,m} \left\{ \frac{b_{r} - U_{r}^{t}(\xi) + a_{rs}u_{s}}{a_{rs}} \mid a_{rs}, a_{rt} > 0 \right\} \end{aligned}$$

Let us have a look at the meaning of these values:  $\text{MINL}_s^t(\xi)$  takes into account all constraints in which  $x_s$  and  $x_t$  have positive coefficients, i.e., a subset of the constraints that imply an upper bound on  $x_s$ . Similar to the bound tightening (see (4)), the upper bound on  $x_s$  is computed for each constraint, but instead of using the minimal activity, the conditional minimal activity w.r.t.  $x_t = \xi$  is used. Therefore, each constraint gives an upper bound for  $x_s$  subject to the value of  $x_t$  and minimizing over these bounds,  $\text{MINL}_s^t(\xi)$  gives the tightest implied upper bound on  $x_s$  as a function of the value  $\xi$  of  $x_t$ . Analogously,  $\text{MAXL}_s^t(\xi)$  gives the tightest implied lower bound on  $x_s$  as a function of the value  $\xi$  of  $x_t$ . The other two functions  $\text{MAXU}_s^t(\xi)$  and  $\text{MINU}_s^t(\xi)$ take into account the maximal instead of the minimal activity. It follows that the difference between the right-hand side and residual activity subject to  $x_t = \xi$  is minimized. This way we may get a larger lower bound and a smaller upper bound on  $x_s$ . Since the maximal activity is the worst-case when regarding feasibility of a  $\leq$ -constraint, all values of  $x_s$  which are larger than  $\text{MAXU}_s^t(\xi)$  or smaller than  $\text{MINU}_s^t(\xi)$  can never lead to an infeasibility.

Next, we show that these four functions are strictly monotonically decreasing. This property is fundamental to obtain a maximum value if we assume  $x_t$  at its lower bound and vice versa.

**Lemma 2.**  $\operatorname{MAXL}_{s}^{t}(\xi)$ ,  $\operatorname{MAXL}_{s}^{t}(\xi)$ ,  $\operatorname{MINL}_{s}^{t}(\xi)$  and  $\operatorname{MINU}_{s}^{t}(\xi)$  are strictly monotonically decreasing functions, i.e., for  $\ell_{t} \leq \xi' < \xi'' \leq u_{t}$  holds

$$\begin{aligned} \operatorname{MAXL}_{s}^{t}(\xi') &> \operatorname{MAXL}_{s}^{t}(\xi''), \\ \operatorname{MAXU}_{s}^{t}(\xi') &> \operatorname{MAXU}_{s}^{t}(\xi''), \\ \operatorname{MINL}_{s}^{t}(\xi') &> \operatorname{MINL}_{s}^{t}(\xi'') \text{ and} \\ \operatorname{MINU}_{s}^{t}(\xi') &> \operatorname{MINL}_{s}^{t}(\xi''). \end{aligned}$$

*Proof.* We only prove the first inequality, the others can be shown analogously. Let  $\tilde{r}$  be one row defining the maximum in the computation of  $\text{MAXL}_{s}^{t}(\xi'')$ . Since  $L_{\tilde{r}}^{t}(\xi'') - L_{\tilde{r}}^{t}(\xi') = a_{\tilde{r}t}(\xi'' - \xi')$ 

and  $a_{\tilde{r}s}, a_{\tilde{r}t} < 0$  by the definition of  $MAXL_s^t(\xi)$ , the following holds:

$$\begin{aligned} \text{MAXL}_{s}^{t}(\xi') - \text{MAXL}_{s}^{t}(\xi'') &= \max_{r=1,...,m} \left\{ \frac{b_{r} - L_{r}^{t}(\xi') + a_{rs}u_{s}}{a_{rs}} \middle| a_{rs} < 0 \right\} \\ &- \max_{r=1,...,m} \left\{ \frac{b_{r} - L_{r}^{t}(\xi'') + a_{rs}u_{s}}{a_{rs}} \middle| a_{rs} < 0 \right\} \\ &\geq \frac{b_{\tilde{r}} - L_{\tilde{r}}^{t}(\xi') + a_{\tilde{r}s}u_{s}}{a_{\tilde{r}s}} - \frac{b_{\tilde{r}} - L_{\tilde{r}}^{t}(\xi'') + a_{\tilde{r}s}u_{s}}{a_{\tilde{r}s}} \\ &= \frac{a_{\tilde{r}t}}{a_{\tilde{r}s}} (\xi' - \xi'') \\ &> 0 \end{aligned}$$

These functions can help us to infer bounds for the dominating or the dominated variable in an optimal solution.

**Theorem 2.** Let  $x_i \succ x_i$ . Then the following holds for at least one optimal solution.

- (i)  $x_j \leq \text{MINL}_i^i(\ell_i)$ .
- (*ii*)  $x_i \geq \text{MAXL}_i^j(u_j)$ .
- (*iii*)  $|\operatorname{MAXL}_{j}^{i}(\ell_{i})| < \infty \Rightarrow x_{j} \ge \min\{u_{j}, \operatorname{MAXL}_{j}^{i}(\ell_{i})\}.$
- (iv)  $\left| \operatorname{MINL}_{i}^{j}(u_{j}) \right| < \infty \Rightarrow x_{i} \leq \max\{\ell_{i}, \operatorname{MINL}_{i}^{j}(u_{j})\}.$
- (v)  $|\operatorname{MINU}_{i}^{i}(\ell_{i})| < \infty \text{ and } c_{j} \leq 0 \Rightarrow x_{j} \geq \min\{u_{j}, \operatorname{MINU}_{i}^{i}(\ell_{i})\}.$
- (vi)  $\left| \operatorname{MAXU}_{i}^{j}(u_{j}) \right| < \infty \text{ and } c_{i} \geq 0 \Rightarrow x_{i} \leq \max\{\ell_{i}, \operatorname{MAXU}_{i}^{j}(u_{j})\}.$

#### Proof.

- (i) Follows from (4), since  $a_{ri}$  is positive for all rows regarded for the computation of  $\text{MINL}_{j}^{i}(\ell_{i})$  and therefore setting  $x_{i}$  to  $\ell_{i}$  does not change the minimal activity of the row.
- (ii) Follows from (5), since  $a_{rj}$  is negative for all rows regarded for the computation of  $MAXL_i^j(u_j)$ and therefore setting  $x_i$  to  $u_j$  does not change the minimal activity of the row.
- (iii) By Definition 3, there exists one row r with  $a_{rj} \text{MAXL}_{j}^{i}(\ell_{i}) + L_{r}^{i}(\ell_{i}) a_{rj}u_{j} = b_{r}$ . Suppose there is an optimal solution  $x^{\star}$  with  $\alpha = \min\{u_{j}, \text{MAXL}_{j}^{i}(\ell_{i})\} - x_{j}^{\star} > 0$ . From  $x_{j} \succ x_{i}$  and Definition 3, we know  $a_{rj} \leq a_{ri} < 0$ , so for row r to be feasible,  $x_{i}^{\star} > \ell_{i} + \alpha$  must hold. By Lemma 1, we can increase  $x_{j}^{\star}$  by  $\alpha$  and decrease  $x_{i}^{\star}$  by  $\alpha$  without loosing feasibility or optimality.
- (iv) By Definition 3, there exists one row r with  $a_{ri} \text{MINL}_{i}^{j}(u_{j}) + L_{r}^{j}(u_{j}) a_{ri}\ell_{i} = b_{r}$ . Suppose there is an optimal solution  $x^{*}$  with  $\alpha = x_{i}^{*} - \max\{\ell_{i}, \text{MINL}_{i}^{j}(u_{j})\} > 0$ . From  $x_{j} \succ x_{i}$  and Definition 3, we know  $0 < a_{rj} \leq a_{ri}$ , so for row r to be feasible,  $x_{j}^{*} < u_{j} - \alpha$  must hold. By Lemma 1, we can decrease  $x_{i}^{*}$  by  $\alpha$  and increase  $x_{j}^{*}$  by  $\alpha$  without loosing feasibility or optimality.

(v) By Definition 3, there exists one row r with  $a_{rj}$  MINU $_{j}^{i}(\ell_{i}) + U_{r}^{i}(\ell_{i}) - a_{rj}u_{j} = b_{r}$ . Suppose there is an optimal solution  $x^{\star}$  with  $x_{i}^{\star} < \min\{u_{j}, \text{MINU}_{i}^{i}(\ell_{i})\}$ .

Let  $\alpha_j = \min\{u_j, \text{MINU}_j^i(\ell_i)\} - x_j^*$ ,  $\alpha_i = x_i^* - \ell_i$ , and  $\alpha = \min\{\alpha_i, \alpha_j\}$ . By Lemma 1, we can increase  $x_j^*$  by  $\alpha$  and decrease  $x_i^*$  by  $\alpha$  without loosing feasibility or optimality. If  $\alpha = \alpha_j$ , then we are finished because we constructed an optimal solution with  $x_j = \min\{u_j, \text{MINU}_j^i(\ell_i)\}$ . Otherwise, we get an optimal solution  $x^*$  with  $x_i^* = \ell_i$ . Now, we show that  $\bar{x}$  with  $\bar{x}_j = \min\{u_j, \text{MINU}_j^i(\ell_i)\}$  and  $\bar{x}_k = x_k^*$  for  $k \neq j$  is also an optimal solution. Because  $x^*$  is feasible and by definition of  $\bar{x}_j$ ,  $\bar{x}$  fulfills all bounds. By increasing  $x_j$ , we can only loose feasibility for rows r with  $a_{rj} > 0$ . From  $x_j \succ x_i$  we know  $0 < a_{rj} \le a_{ri}$ , so these rows are exactly the rows regarded in the definition of  $\text{MINU}_j^i(\ell_i)$ . Assume one of these rows is violated, i.e.,  $a_r^T \bar{x} > b_r$ , then

$$\begin{array}{lcl} 0 &> & b_r - \sum_{k=1}^n a_{rk} \bar{x}_k \\ &= & b_r - \left( \sum_{\substack{k=1\\k \neq i}}^n a_{rk} \bar{x}_k + \sum_{\substack{k=1\\k \neq i}}^n a_{rk} \bar{x}_k + a_{ri} \ell_i \right) \\ &\geq & b_r - \left( \sum_{\substack{k=1\\k \neq i}\\a_{rk} > 0}^n a_{rk} u_k + \sum_{\substack{k=1\\k \neq i}\\a_{rk} < 0}^n a_{rk} \ell_k + a_{ri} \ell_i - a_{rj} u_j + a_{rj} \bar{x}_j \right) \\ &= & b_r - U_r^i(\ell_i) + a_{rj} u_j - a_{rj} \bar{x}_j \end{array}$$

It follows that  $\bar{x}_j > (b_r - U_r^i(\ell_i) + a_{rj}u_j)/a_{rj} \ge \text{MINU}_j^i(\ell_i)$ , but this contradicts the definition of  $\bar{x}_j$ , so all rows must still be feasible.  $\bar{x}$  is also optimal since we get  $c^T \bar{x} \le c^T x^*$  from  $\bar{x}_j > x_j^*$  and  $c_j \le 0$ .

(vi) By Definition 3, there exists one row r with  $a_{ri}MAXU_i^j(u_j) + U_r^j(u_j) - a_{ri}\ell_i = b_r$ . Suppose there is an optimal solution  $x^*$  with  $x_i^* > \max\{\ell_i, MAXU_i^j(u_j)\}$ .

Let  $\alpha_i = x_i^* - \max\{\ell_i, \operatorname{MAXU}_i^j(u_j)\}$ ,  $\alpha_j = u_j - x_j^*$ , and  $\alpha = \min\{\alpha_i, \alpha_j\}$ . By Lemma 1, we can decrease  $x_i^*$  by  $\alpha$  and increase  $x_j^*$  by  $\alpha$  without loosing feasibility or optimality. If  $\alpha = \alpha_i$ , then we are finished because we constructed an optimal solution with  $x_i = \max\{\ell_i, \operatorname{MAXU}_i^j(u_j)\}$ . Otherwise, we get an optimal solution  $x^*$  with  $x_j^* = u_j$ . Now, we show that  $\bar{x}$  with  $\bar{x}_i = \max\{\ell_i, \operatorname{MAXU}_i^j(u_j)\}$  and  $\bar{x}_k = x_k^*$  for  $k \neq i$  is also an optimal solution. Because  $x^*$  is feasible and by definition of  $\bar{x}_i$ ,  $\bar{x}$  fulfills all bounds. By decreasing  $x_i$ , we can only loose feasibility for rows r with  $a_{ri} < 0$ . From  $x_j \succ x_i$  we know  $a_{rj} \leq a_{ri} < 0$ , so these rows are exactly the rows regarded in the definition of  $\operatorname{MAXU}_i^j(u_j)$ . Assume one of these rows is violated, i.e.,  $a_r^T \bar{x} > b_r$ , then

$$0 > b_{r} - \sum_{k=1}^{n} a_{rk} \bar{x}_{k}$$

$$= b_{r} - \left(\sum_{\substack{k=1\\k\neq j\\a_{rk}>0}}^{n} a_{rk} \bar{x}_{k} + \sum_{\substack{k=1\\k\neq j\\a_{rk}<0}}^{n} a_{rk} \bar{x}_{k} + a_{rj} u_{j}\right)$$

$$\geq b_{r} - \left(\sum_{\substack{k=1\\k\neq j\\a_{rk}>0}}^{n} a_{rk} u_{k} + \sum_{\substack{k=1\\k\neq j\\a_{rk}<0}}^{n} a_{rk} \ell_{k} + a_{rj} u_{j} - a_{ri} \ell_{i} + a_{ri} \bar{x}_{i}\right)$$

$$= b_{r} - U_{r}^{r}(u_{j}) + a_{ri} \ell_{i} - a_{ri} \bar{x}_{i}$$

Since  $a_{ri} < 0$ , it follows that  $\bar{x}_i < (b_r - U_r^j(u_j) + a_{ri}\ell_i)/a_{ri} \leq \text{MAXU}_i^j(u_j)$ , but this contradicts the definition of  $\bar{x}_i$ , so all rows must still be feasible.  $\bar{x}$  is also optimal since we get  $c^T \bar{x} \leq c^T x^*$  from  $\bar{x}_i > x_i^*$  and  $c_i \geq 0$ .

Whenever in Theorem 2, (iii) - (vi), the minimum or maximum is obtained for the first argument, the variable can be fixed. Since this has the highest impact regarding presolving as it reduces the problem size, we summarize the fixing criteria.

**Corollary 1.** Let  $x_j \succ x_i$ . In the following cases, we can fix a variable while preserving at least one optimal solution.

- (i)  $\infty > \text{MAXL}_{j}^{i}(\ell_{i}) \ge u_{j} \Rightarrow x_{j} \text{ can be fixed to } u_{j}.$
- (ii)  $-\infty < \text{MINL}_i^j(u_i) \le \ell_i \Rightarrow x_i \text{ can be fixed to } \ell_i.$
- (iii)  $c_j \leq 0$  and  $\infty > \text{MINU}_i^i(\ell_i) \geq u_j \Rightarrow x_j$  can be fixed to  $u_j$ .
- (iv)  $c_i \geq 0$  and  $-\infty < \text{MAXU}_i^j(u_i) \leq \ell_i \Rightarrow x_i$  can be fixed to  $\ell_i$ .

These criteria rely on finite values for the predicted bounds. In particular, if the bound which is used for the computation of the conditional minimal or maximal activity is infinite, we typically get infinite predicted bounds. The following criteria are equivalent to the ones stated in Corollary 1 if  $-\infty < \ell_i \leq x_i \leq u_i < \infty$  and  $-\infty < \ell_j \leq x_j \leq u_j < \infty$ , but use other bounds for the computation of conditional minimal and maximal activities, which can sometimes be beneficial in order to get finite conditional activities.

**Corollary 2.** Let  $x_j \succ x_i$ . In the following cases, we can fix a variable while preserving at least one optimal solution.

- (i)  $\infty > \text{MAXL}_{i}^{j}(u_{j}) \ge \ell_{i} \Rightarrow x_{j}$  can be fixed to  $u_{j}$ .
- (ii)  $-\infty < \text{MINL}_{i}^{i}(\ell_{i}) \le u_{j} \Rightarrow x_{i} \text{ can be fixed to } \ell_{i}.$

- (iii)  $c_j \leq 0$  and  $\infty > \text{MINU}_i^j(u_j) \geq \ell_i \Rightarrow x_j$  can be fixed to  $u_j$ .
- (iv)  $c_i \geq 0$  and  $-\infty < \text{MAXU}_i^i(\ell_i) \leq u_j \Rightarrow x_i$  can be fixed to  $\ell_i$ .

Proof.

(i) If  $MAXL_i^j(u_j) \ge \ell_i$ , then by Definition 3 and Lemma 2 it follows that

$$\operatorname{MAXL}_{i}^{j}(\ell_{i}) \geq \operatorname{MAXL}_{i}^{i}(\operatorname{MAXL}_{i}^{j}(u_{j})) = u_{j}.$$

From  $\operatorname{MAXL}_{i}^{j}(u_{i}) < \ell_{i}$  follows

$$\operatorname{MAXL}_{i}^{i}(\ell_{i}) < \operatorname{MAXL}_{i}^{i}(\operatorname{MAXL}_{i}^{j}(u_{j})) = u_{j}.$$

This is the statement of Corollary 1(i).

(ii)-(iv) are similar to case (i).

By having two alternative criteria for each variable fixing, we can select the one that fits better in a given situation. In particular, an infinite upper bound is more common than an infinite lower bound since problems are typically modeled using non-negative variables.

#### 4.3 Utilize Conflict Information for Binary Variables

For binary variables we can use information from a conflict graph [7] for fixing additional variables in connection with the dominance relation. The use of this information has the advantage that it was concurrently extracted in preceding presolving rounds.

An undirected graph G = (V, E) is called a *conflict graph* of (1), if for every binary variable  $x_i$  there are a vertex  $v_i \in V$  and a vertex  $\bar{v}_i \in V$  for its complement  $\bar{x}_i = 1 - x_i$ . The edge set E consists of edges  $v_i \bar{v}_i$  for all binary variables  $x_i$  and edges between two vertices when at most one of the corresponding variables or complements can be equal to 1 in an optimal solution.

#### Theorem 3.

(i) Let  $x_i \succ x_i$  and  $v_i v_i \in E$ , then  $x_i$  can be fixed to 0.

(ii) Let  $x_j \succ x_i$  and  $\bar{v}_j \bar{v}_i \in E$ , then  $x_j$  can be fixed to 1.

Proof.

- (i) With two binary variables, four variable assignments are possible. Because  $x_j = 1 \land x_i = 1$  is not allowed, only the possibilities  $x_j = 1 \land x_i = 0$ ,  $x_j = 0 \land x_i = 0$  and  $x_j = 0 \land x_i = 1$  remain. From Definition 1 and Lemma 1 we know that it is possible to increase  $x_j$  and decrease  $x_i$  accordingly, thereby staying feasible and optimal. Thus, only the cases  $x_j = 1 \land x_i = 0$  and  $x_j = 0 \land x_i = 0$  are remaining. In both cases,  $x_i$  is at its lower bound.
- (ii) The case is similar to (i). Finally, the logical conjunctions  $x_j = 1 \land x_i = 1$  and  $x_j = 1 \land x_i = 0$  are left. In both cases,  $x_j$  is at its upper bound.

## 4.4 Finding a Dominance Relation

The complexity of an algorithm that operates on a partial order (poset) is mainly determined by the width. The width w of a poset is defined to be the maximum cardinality of an anti-chain, which is a subset of mutually incomparable elements. In [17] an algorithm was published that sorts a width-w poset of size n in  $O(n(w + \log n))$ . Their representation has size O(wn) and permits retrieval of the relation between any two elements in time O(1).

Despite the promising results in [17], we have opted for a different approach with a worse complexity because it is easy to implement and works well in practice. It consists of two stages. The first stage compares only variables which are present within equalities. This is done by an algorithm developed for detecting parallel rows or columns [13]. It is also possible to follow a procedure as in [5]. The second stage considers only those variables that have not yet been studied and takes advantage of the sparsity of A. This can be achieved by first sorting all rows by the number of non-zero coefficients. Then, we start with the row that contains the fewest non-zeros and compare only columns that have a non-zero entry in this row. After one row was executed, the processed variables therein are not compared to other variables anymore. In the worst case, in which the matrix is dense, there is a mechanism which monitors the number of fixings per  $\nu$  paired comparisons. If no fixing by means of  $\nu$  comparisons is found, then this row will not be further investigated. In the course  $\nu$  is dynamically adjusted according to the number of found fixings. In practice, however, the matrices are usually sparse and some equalities are present, resulting in favorable operating times (see Section 6).

## 5 Connected Components

The connected components presolver aims at identifying small subproblems that are independent of the remaining part of the problem and tries to solve those to optimality during the presolving phase. After a component is solved to optimality, the variables and constraints forming the component can be removed from the remaining problem. This reduces the size of the problem and the linear program to be solved at each node.

Although a well modeled problem should in general not contain independent components, they occur regularly in practice. And even if a problem cannot be split into its components right from the beginning, it might decompose after some rounds of presolving, e.g., because constraints connecting independent problems are detected redundant and can be removed. Figure 1 depicts the constraint matrices of two real-world instances at some point in presolving, reordered in a way such that independent components can easily be identified.

We detect independent subproblems by first transferring the structure of the problem to an undirected graph G and then searching for connected components like in [21]. The graph G is constructed as follows: for every variable  $x_i$ , we create a node  $v_i$ , and for each constraint, we add edges to G connecting the variables with non-zero coefficients in the constraint. Thereby, we do not add an edge for each pair of these variables, but – in order to reduce the graph size – add a single path in the graph connecting all these variables. More formally, the graph is defined as follows: G = (V, E) with

$$V = \{v_i\}_{i=1,...,n} \\ E = \bigcup_{k=1}^{m} \{(v_i, v_j) \mid 1 \le i < j \le n : \quad a_{k,i} \ne 0 \\ \land \quad a_{k,j} \ne 0 \\ \land \quad a_k \ne 0 \\ \forall \ell \in \{i+1,...,j-1\} \}.$$

Given this graph, we identify connected components using depth first search. By definition,




Figure 1: Matrix structures of one instance from MIPLIB 2010 and one supply chain management instance: columns and rows were permuted to visualize the block structure. Dots represent non-zero entries while gray rectangles represent the blocks, which are ordered by their size from top left to bottom right.

each constraint contains variables of only one component and can easily be assigned to the corresponding subproblem.

The size of the graph is linear in the number of variables and non-zeros. It has n nodes and – due to the representation of a constraint as a path – exactly z - m edges<sup>1</sup>, where z is the number of non-zeros in the constraint matrix. The connected components of a graph can be computed in linear time w.r.t. the number of nodes and edges of the graph [21], which is thus also linear in the number of variables and non-zeros of the MIP.

If we identify more than one subproblem, we try to solve the small ones immediately. In general, we would expect a better performance by solving all subproblems to optimality one after another rather than solving the complete original problem to optimality. However, this has the drawback that we do not compute valid primal and dual bounds until we start solving the last subproblem. In practical applications, we often do not need to find an optimal solution, but a time limit is applied or the solving process is stopped when a small optimality gap is reached. In this case, it is preferable to only solve easy components to optimality during presolving and solve remaining larger problems together, thereby computing valid dual and primal bounds for the complete problem.

To estimate the computational complexity of the components, we count the number of discrete variables. In case this number is larger then a specific amount we do not solve this particular component separately, to avoid spending too much time in this step. In particular, subproblems containing only continuous variables are always solved, despite their dimensions.

However, the number of discrete variables is not a reliable indicator for the complexity of a problem and the time needed to solve it to optimality.<sup>2</sup> Therefore, we also limit the number of branch-and-bound nodes for every single subproblem. If the node limit is hit, we merge the component back into the remaining problem and try to transfer as much information to the original problem as possible; however, most insight is typically lost. Therefore, it is important

<sup>&</sup>lt;sup>1</sup>Assuming that no empty constraints exist; otherwise, the number of edges is still not larger than z.

 $<sup>^{2}</sup>$ See, e.g., the markshare instances [1] contained in MIPLIB 2003 that are hard to solve for state-of-the-art solvers although having only 60 variables.

to choose the parameters in a way such that this scenario is avoided.

## 6 Computational Results

In this section, we present computational results that show the impact of the new presolving methods on the presolving performance as well as on the overall solution process.

We implemented three new presolving techniques, which were already included in the SCIP 3.0 release. The stuffing algorithm is implemented within the dominated columns presolver, because it makes use of the same data structures. Since the new presolvers can be expensive, they are activated very conservatively compared to the remaining presolvers.

The experiments were performed on a cluster of Intel Xeon X5672 3.20 GHz computers, with 12 MB cache and 48 GB RAM, running Linux (in 64 bit mode). We used two different test sets: a set of real-world supply chain management instances provided by our industry partner and the MMM test set consisting of all instances from MIPLIB 3 [11], MIPLIB 2003 [4], and the benchmark set of MIPLIB 2010 [23]. For the experiments, we used the development version 3.0.1.2 of SCIP [3] (git hash 7e5af5b) with SoPlex [31] version 1.7.0.4 (git hash 791a5cc) as the underlying LP solver and a time limit of two hours per instance. In the following, we distinguish two versions of presolving: the *basic* and the *advanced* version. The basic version performs all the presolving steps implemented in SCIP (for more details, we refer to [2]), but disables the techniques newly introduced in this paper, which are included in the advanced presolving. This measures the impact of the new methods within an environment that already contains various presolving methods. Restarts were disabled to prevent further calls of presolvers during the solving process, thereby ensuring an unbiased comparison of the methods.

Figure 2 illustrates the presolve reductions for the supply chain management instances. For each of the instances, the percentage of remaining variables (Figure 2a) and remaining constraints (Figure 2b) after presolving is shown, both for the basic as well as the advanced presolving. While for every instance, the new presolving methods do some additional reductions, the amount of reductions varies heavily. On the one hand, only little additional reductions are found for the 1- and 3-series as well as parts of the 4-series, on the other hand, the size of some instances, in particular from the 2- and 5-series, is reduced to less than 1% of the original size. The reason for this is that these instances decompose into up to 1000 independent subproblems most of which the connected components presolver does easily solve to optimality during presolve. Average results including presolving and solving time are listed in Table 1, detailed instance-wise results can be found in Table 2 in Appendix A. This also includes statistics about the impact of the new presolvers. On average, the advanced presolving reduces the number of variables and constraints by about 59% and 64%, respectively, while the basic presolving only removes about 33% and 43%, respectively. The components presolver fixes on average about 18% of the variables and 16% of the constraints. 3.5% and 0.9% of the variables are fixed by dominating columns and stuffing, respectively. This increases the shifted geometric mean of the presolving time from 2.12 to 3.18 seconds, but pays off since the solving time can be reduced by almost 50%. For a definition and discussion of the shifted geometric mean, we refer to [2].

The structure of the supply chain management instances allows the new presolving methods to often find many reductions. This is different for the instances from the more general MMM test set, where on average, the advanced presolving removes about 3% more variables and 1% more constraints. It allows to solve one more instance within the time limit and reduces the solving time from 335 to 317 seconds in the shifted geometric mean. This slight improvement can also be registered in the performance diagram shown in Figure 3.

However, many of the instances in the MMM test set do not contain a structure that can be

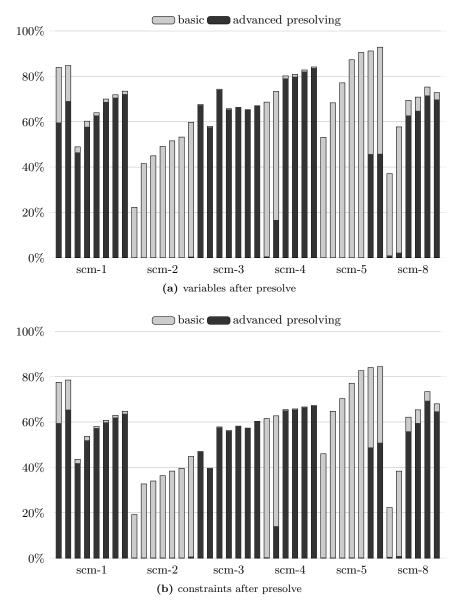


Figure 2: Size of the presolved supply chain management instances relative to the original number of variables and constraints.

used by the new presolving techniques: they are able to find reductions for less than every fourth instance. On the set of instances where no additional reductions are found, the time spent in presolving as well as the total time are almost the same, see row MMM:eq in Table 1. Slight differences are due to inaccurate time measurements. When regarding only the set of instances where the advanced presolving does additional reductions, the effects become clearer: while increasing the presolving time by about 50% in the shifted geometric mean, 14.1% additional variables and 4.5% additional constraints are removed from the problem, respectively. This is depicted in Figure 4. The majority of the variables is removed by the dominating columns presolver, which

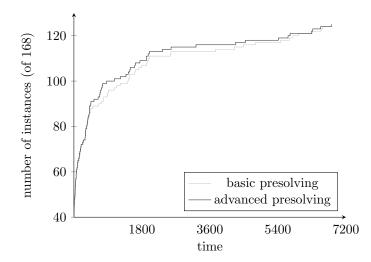


Figure 3: Performance diagram for the MMM test set. The graph indicates the number of instances solved within a certain time.

		Bas	sic Presolv	ing	Advanced Presolving										
Test set	Vars%	Conss%	PTime	STime	Solv.	Vars%	$\mathrm{Conss}\%$	PTime	STime	Solv.					
scm (41)	67.24	57.29	2.22	1000.8	15	40.90	35.79	3.18	527.0	17					
MMM:all (168)	83.33	82.69	0.17	334.9	124	80.04	81.65	0.19	317.1	125					
MMM:eq (129)	83.53	82.62	0.13	346.4	96	83.53	82.62	0.13	346.6	96					
MMM:add $(39)$	82.66	82.90	0.42	299.4	28	68.50	78.43	0.63	235.9	29					

Table 1: Comparison of basic and advanced presolving on the supply chain management test set and the MMM test set, complete as well as divided into instances with equal presolving reductions and instances where the new presolvers found additional reductions. We list the average percentage of variables and constraints remaining after presolving, the shifted geometric means of presolving and solving times, and the number of instances solved to optimality.

removes about 11% of the variables on average, the connected components presolver and the stuffing have a smaller impact with less than 1% removed variables and constraints, respectively. Often, the reductions found by the new techniques also allow other presolving methods to find additional reductions. As an example, see bley\_xl1, where the dominating columns presolver finds 76 reductions, which results in more than 4200 additionally removed variables and 135 000 additionally removed constraints. On this set of instances, the advanced presolving reduces the shifted geometric mean of the solving time by 21% in the end.

# 7 Conclusions

In this paper, we reported on three presolving techniques for mixed integer programming which were implemented in the state-of-the-art non-commercial MIP solver SCIP. At first, they were developed with a focus on a set of real-world supply chain management instances. Many of these contain independent subproblems which the connected components presolver can identify, solve, and remove from the problem during presolving. On the other hand, the dominating columns presolver finds reductions for all the regarded instances, removing about a quarter of the variables from some of the problems. In addition the stuffing singleton columns presolver finds reductions,

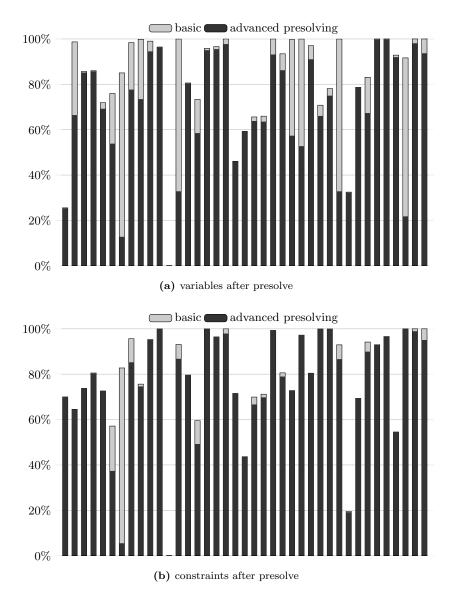


Figure 4: Size of the presolved instances relative to the original number of variables and constraints for all instances from the MMM test set where the new presolving techniques find reductions.

although not as many as the dominating columns presolver. Together, they help to significantly improve SCIP's overall performance on this class of instances.

Besides this set of supply chain management instances, we also regarded a set of general MIP instances from various contexts. On this set, we cannot expect the presolving steps to work on all or a majority of the instances, because many of them miss the structure needed. As a consequence, it is very important that the new presolvers do not cause a large overhead when the structure is missing, a goal we obtained by our implementation. On those instances where the new presolvers find reductions, however, they notably speed up the solution process.

Our results show that there is still a need for new presolving techniques, also in an environment

which already encorporates various such techniques. In spite of the maturity of MIP solvers, these results should motivate further research in this area, especially since presolving is one of the most important components of a MIP solver.

## References

- K. Aardal, R. E. Bixby, C. A. J. Hurkens, A. K. Lenstra, and J. W. Smeltink. Market split and basis reduction: Towards a solution of the Cornuéjols-Dawande instances. *INFORMS Journal on Computing*, 12(3):192–202, 2000.
- [2] T. Achterberg. Constraint Integer Programming. PhD thesis, Technische Universität Berlin, 2007.
- [3] T. Achterberg. SCIP: Solving constraint integer programs. Mathematical Programming Computation, 1(1):1–41, 2009.
- [4] T. Achterberg, T. Koch, and A. Martin. MIPLIB 2003. Operations Research Letters, 34(4):1–12, 2006.
- [5] E. D. Andersen. Finding all linearly dependent rows in large-scale linear programming. Optimization Methods and Software, 6:219-227, 1995.
- [6] E. D. Andersen and K. D. Andersen. Presolving in linear programming. *Mathematical Programming*, 71:221–245, 1995.
- [7] A. Atamtürk, G. L. Nemhauser, and M. W. P. Savelsbergh. Conflict graphs in solving integer programming problems. *European Journal of Operational Research*, 121(1):40–55, 2000.
- [8] A. Atamtürk and M. W. P. Savelsbergh. Integer-programming software systems. Annals of Operations Research, 140:67–124, 2005.
- [9] D. A. Babayev and S. S. Mardanov. Reducing the number of variables in integer and linear programming problems. *Computational Optimization and Applications*, 3(2):99–109, 1994.
- [10] R. E. Bixby. Numerical aspects of linear and integer programming. Lecture at Universität Erlangen-Nürnberg, October 2011.
- [11] R. E. Bixby, S. Ceria, C. M. McZeal, and M. W. P. Savelsbergh. An updated mixed integer programming library: MIPLIB 3.0. Optima, (58):12–15, June 1998.
- [12] R. E. Bixby and E. Rothberg. Progress in computational mixed integer programming—a look back from the other side of the tipping point. Annals of Operations Research, 149:37–41, 2007.
- [13] R. E. Bixby and D. K. Wagner. A note on detecting simple redundancies in linear systems. Operations Research Letters, 6(1):15–17, 1987.
- [14] R. Borndörfer. Aspects of Set Packing, Partitioning, and Covering. PhD thesis, Technische Universität Berlin, 1998.
- [15] A. L. Brearley, G. Mitra, and H. P. Williams. Analysis of mathematical programming problems prior to applying the simplex algorithm. *Mathematical Programming*, 8:54–83, 1975.

- [16] H. Crowder, E. L. Johnson, and M. Padberg. Solving Large-Scale Zero-One Linear Programming Problems. Operations Research, 31(5):803–834, 1983.
- [17] C. Daskalakis, R. M. Karp, E. Mossel, S. Riesenfeld, and E. Verbin. Sorting and selection in posets. In SODA '09: Proceedings of the Nineteenth Annual ACM -SIAM Symposium on Discrete Algorithms, pages 392–401, Philadelphia, PA, USA, 2009. Society for Industrial and Applied Mathematics.
- [18] A. Fügenschuh and A. Martin. Computational integer programming and cutting planes. In K. Aardal, G. L. Nemhauser, and R. Weismantel, editors, *Discrete Optimization*, volume 12 of *Handbooks in Operations Research and Management Science*, chapter 2, pages 69–122. Elsevier, 2005.
- [19] M. Guignard and K. Spielberg. Logical reduction methods in zero-one programming: Minimal preferred variables. Operations Research, 29(1):49–74, 1981.
- [20] K. L. Hoffman and M. Padberg. Improving LP-Representations of Zero-One Linear Programs for Branch-and-Cut. ORSA Journal on Computing, 3(2):121–134, 1991.
- [21] J. Hopcroft and R. Tarjan. Algorithm 447: efficient algorithms for graph manipulation. Commun. ACM, 16(6):372–378, 1973.
- [22] E. L. Johnson and U. H. Suhl. Experiments in integer programming. Discrete Applied Mathematics, 2(1):39–55, 1980.
- [23] T. Koch, T. Achterberg, E. Andersen, O. Bastert, T. Berthold, R. E. Bixby, E. Danna, G. Gamrath, A. M. Gleixner, S. Heinz, A. Lodi, H. Mittelmann, T. Ralphs, D. Salvagnin, D. E. Steffy, and K. Wolter. MIPLIB 2010. *Mathematical Programming Computation*, 3(2):103–163, 2011.
- [24] A. Mahajan. Presolving mixed-integer linear programs. In J. J. Cochran, L. A. Cox, P. Keskinocak, J. P. Kharoufeh, and J. C. Smith, editors, Wiley Encyclopedia of Operations Research and Management Science, pages 4141–4149. John Wiley & Sons, Inc., 2011.
- [25] G. L. Nemhauser and L. A. Wolsey. Integer and combinatorial optimization. Wiley-Interscience, New York, NY, USA, 1988.
- [26] M. W. P. Savelsbergh. Preprocessing and probing techniques for mixed integer programming problems. ORSA Journal on Computing, 6:445–454, 1994.
- [27] U. Suhl and R. Szymanski. Supernode processing of mixed-integer models. Computational Optimization and Applications, 3(4):317–331, 1994.
- [28] H. Williams. A reduction procedure for linear and integer programming models. In Redundancy in Mathematical Programming, volume 206 of Lecture Notes in Economics and Mathematical Systems, pages 87–107. Springer Berlin Heidelberg, 1983.
- [29] H. P. Williams. The elimination of integer variables. The Journal of the Operational Research Society, 43(5):387–393, 1992.
- [30] L. A. Wolsey. Integer programming. Wiley-Interscience, New York, NY, USA, 1998.
- [31] R. Wunderling. Paralleler und objektorientierter Simplex-Algorithmus. PhD thesis, Technische Universität Berlin, 1996.

[32] N. Zhu and K. Broughan. A note on reducing the number of variables in integer programming problems. *Computational Optimization and Applications*, 8(3):263–272, 1997.

## A Detailed Computational Results

In this appendix, we present detailed results of our computational experiments presented in Section 6. Table 2 lists results for the supply chain management instances, while Table 3 shows the instances from the MMM test set.

For each instance, we list the original number of variables and constraints. For both the basic presolving as well as the advanced presolving, which includes the presolving techniques presented in this paper, we list the number of variables and constraints after presolving, the presolving time (PTime), and the total solving time (STime). If the time limit was reached, we list the gap at termination instead of the time, printed in italics. As in [23], the gap for a given primal bound pb and dual bound db is computed by the following formula:

$$gap(db, pb) = \begin{cases} 0.0 & pb = db \\ \infty & pb \cdot db \le 0 \\ \frac{|pb-db|}{\min\{|pb|;|db|\}} & else \end{cases}$$

If the gap is infinite, we print "inf%", if it is larger than 100 000, we replace the last three digits by a "k". For the advanced presolving, we additionally present the increase in the root LP dual bound (before cutting plane separation) in column "LP  $\Delta$ %". For the dominating columns and stuffing presolver, we show the number of calls, the time spent in the presolver, and the number of variables fixed by dominating columns (fixed) and stuffing (stuff). Finally, for the components presolver, we list the number of calls, the time, the number of components solved, and the total number of components detected as well as the number of fixed variables and deleted constraints. Whenever one variant dominates the other in one criterion significantly, we print the dominating value in bold for the instance.

At the bottom of the table, we present aggregated results. We list the average percentage of variables and constraints remaining after presolving, the average root LP dual bound increase, and the shifted geometric mean of the presolving and solving time (instances hitting the time limit account for 7200 seconds). We use a shift of 10 seconds for the solving time and 0.01 seconds for the presolving time. For the presolvers, we show the average number of presolving calls, the shifted geometric mean of the time spent in the presolver, again with a shift of 0.01, the average number of components solved and detected, and the average percentages of variables and constraints fixed or deleted by the presolvers. Underneath we print the number of solved instances for the two different presolving settings and a line which lists the same averages, but computed for only the subset of instances solved to optimality by both variants. Moreover, for the MMM test set, we print two rows with averages restricted to the instances where the advanced presolving found additional reductions ("applied") and did not find any reductions ("not appl."), together with the number of instances in the corresponding sets. These lines are only printed for the MMM test set because the advanced presolving finds additional reductions for all supply chain management instances.

Vars 3314 16001 18071 36874 56586 80237 04078 39949 12041 25632 40459 70164 15043	Conss 2195 10308 10973 22518 34605 50535 66598 90739 6395 13576	Vars 2781 13561 8839 22213 36175 56138 74787 102813 2681	1701 8090 4780 12078 20076 30707 41939	PTime 0.2 1.0 1.9 1.8 4.0 12.8	STime 0.1% 0.2% 0.1% 21.4% 29.9%	Vars 1976 11053 8396 21302	1306 6746 4589	PTime 0.2 1.2	+0.00	STime 0.1%	Calls 3	0.01	Fixed 4	Stuff 0	Calls	0.03	solv/total 4/5		DelConse
16001 18071 36874 56586 80237 04078 39949 12041 25632 40459 70164	10308 10973 22518 34605 50535 66598 90739 6395	13561 8839 22213 36175 56138 74787 102813	8090 4780 12078 20076 30707 41939	1.0 1.9 1.8 4.0 12.8	0.2% 0.1% 21.4%	11053 8396	6746			0.1%	3	0.01	4	0	1	0.02	4 / E	000	
18071 36874 56586 80237 04078 39949 12041 25632 40459 70164	10973 22518 34605 50535 66598 90739 6395	8839 22213 36175 56138 74787 102813	4780 12078 20076 30707 41939	1.9 1.8 4.0 12.8	0.1% 21.4%	8396		1.2			•	0.01	-	0	1	0.05	4/5	800	39
36874 56586 80237 04078 39949 12041 25632 40459 70164	22518 34605 50535 66598 90739 6395	22213 36175 56138 74787 102813	12078 20076 30707 41939	1.8 4.0 12.8	21.4%		4590		+0.00	0.1%	5	0.06	14	0	1	0.06	10/11	2490	134
56586 80237 04078 39949 12041 25632 40459 70164	34605 50535 66598 90739 6395	36175 56138 74787 102813	20076 30707 41939	4.0 12.8		21302	4009	2.2	+6.58	0.1%	21	0.36	62	51	1	0.03	8/9	260	12
80237 04078 39949 12041 25632 40459 70164	50535 66598 90739 6395	56138 74787 102813	30707 41939	12.8	29.9%	21302	11692	3.3	+6.23	10.1%	6	0.23	27	122	1	1.28	8/9	742	37
04078 39949 12041 25632 40459 70164	66598 90739 6395	74787 102813	41939			35506	19832	20.6	+0.00	33.0%	8	0.53	49	92	1	16.12	8/10	484	20
39949 12041 25632 40459 70164	90739 6395	102813			5.4%	55138	30241	21.4	+0.00	4.1%	14	1.53	134	2	1	0.06	10/12	785	39
12041 25632 40459 70164	6395		E0714	28.8	190.8%	73473	41264	15.1	-0.00	216.2%	13	1.77	119	3	1	0.09	12/14	1112	60
25632 40459 70164		2681	58714	82.8	288.3%	100989	57726	21.5	-0.00	197.9%	16	2.97	141	3	1	0.12	13/15	1616	93
40459 70164	13576		1228	0.1	0.2	19	8	0.4	+0.00	0.4	4	0.00	584	2	1	0.22	172/173	1141	55
70164		10648	4438	0.4	1.4	31	10	0.8	+0.04	0.8	5	0.03	3270	574	1	0.28	355/356	2606	120
	21378	18192	7264	0.5	9.1	37	12	1.3	+0.03	1.4	8	0.06	6229	1195	1	0.42	480/481	3914	170
15043	37012	34435	13444	1.3	51.2	49	16	1.5	+0.01	1.6	12	0.10	14467	385	1	0.44	484/485	5003	201
	60685	59315	23278	15.4	0.0%	23	17	2.2	+0.02	2.4	18	0.29	26180	613	1	0.43	490/490	7000	308
49904	79517	79772	31461	32.0	0.0%	33	33	3.1	+0.02	3.3	22	0.40	35193	1658	1	0.46	529/530	8282	367
	209616	228477	93891	117.5	216.5%	1904	1375	47.7	+0.16	0.0%	44	2.76	107214	843	1	33.06	1102/1110	23303	1308
2205	1238	1490	582	0.0	0.1	1484	580	0.1	+0.00	0.1	2	0.00	2	0.0	1	0.00	0/1	0	1000
3748	2435	2171	965	0.1	0.1	2157	959	0.1	+0.00	0.1	4	0.01	6	Ő	1	0.00	0/1	Ő	(
9091	5052	6757	2921	0.1	0.5	6727	2907	0.3	+0.00	0.8	8	0.05	14	Ő	1	0.00	0/1	Ő	ĺ
26564	15031	17458	8454	0.4	12.8%	17380	8416	0.9	+0.00	9.7%	20	0.31	38	0	1	0.01	0/1	Ő	,
42468	23489	28160	13666	0.4	13.7%	28146	13660	0.8	+0.00	12.0%	4	0.16	8	Ő	1	0.01	0/1	Ő	i
47713	26674	31165	15289	0.5	12.1%	31141	15283	0.6	+0.00	12.5%	4	0.10	18	Ő	1	0.01	0/1	0	Ì
87652	47907	58750	28887	1.1	14.9%	58730	28877	1.3	+0.00	17.2%	5	0.22	10	Ő	1	0.02	0/1	0	(
26597	13130	18257	8079	0.2	1.8	156	38	0.9	+0.00	1.0	4	0.04	736	0	1	0.60	732/733	17359	803
58693	26637	43050	16703	0.2	1981.6	9785	3744	1.6	+0.00	3.1	3	0.04	738	16	1	0.00	577/578	32499	12948
26553	49032	101464	32080	0.4	1728k%	100052	31912	1.0	+0.01	1727k%	3	0.08	785	55	1	0.90	4/5	52499 604	1294
40535	53508	113625	35182	1.2	1729k%	112210	35014	1.4	+0.01	1729k%	3	0.23	788	55	1	0.00	4/5	604	15
10279	75833	174116	505182	2.1	1729k% 1735k%	172651	50340	2.6	+0.01 +0.02	1729k% 1735k%	4	0.28	827	55 48	1	0.09	4/5 5/6	618	163
	111563	270488	75058	3.9	1735k% 1745k%	268919	74864	2.0 4.2	+0.02 +0.02	1735k%	4 5	1.10	852	40	1	0.14	5/0	700	10.
				0.2		200919	14004	4.2 0.6			э 5				1		,		
13518	5019	7177 23865	2308 7529		0.9	10	0 9		+0.00	0.7	5	0.04 0.07	65	395 907		0.34	272/273	6397	2038 6989
34933	11631			0.4	3.1	-	9	1.1	+0.00	1.1	-		411		1	0.40	248/249	21987	
83330	25458	64265	17894	0.9	16.1	10	-	3.2	+0.00	3.4	11	0.46	1037	1477	1	1.28	314/315	61082	17258
10163	71357	270763	54960	6.7	397.5	146	158	15.3	+0.00	20.6	16	3.30	2698	1372	1	4.52	279/280	265543	53974
60637			100741	55.3	1425.5	223	231	40.6	+0.00	102.5	21	9.45	2174	1203		12.20	370/371	502652	9944
	146213		122807	107.6	0.0%	311220	71302	82.5	+0.00	0.0%		13.75	2352	1094	1	5.91	322/323	304656	5029
	255629		215672	399.4	187.5%	542064	129989	330.7	+0.00	41.4%		36.11	3039	1108		10.92	321/322	549126	8391
4214	1584	1563	353	0.1	0.3	43	8	0.2	+0.00	0.2	5	0.00	54	206	1	0.11	38/39	1191	28
																	,		221
																			131
															-				154
																			482
79030	210508	276023	143139	258.1	1073%	264498	136102	287.2	+0.00	1073%	58	26.82	435	965	1	2.97	25/26	10764	788
- 5050	100%	67.24%	57.29%	2.22	1000.8	40.90%	35.79%	3.18	+0.32	527.0	13.3	0.32	3.53%	0.86%	1.0	0.31	178.9/180.1	18.43%	15.89%
100%	100%	60 87%	50 25%	0 30		14 52%	10 64%	0 00	+0.01		76	0.08	4 23%	1 24%	10	0.28	288 1/280 1	36 28%	32.28%
		27374 33017 109140 210508 100% 100%	27374         40053           33017         47555           109140         146594           210508         276023           100%         67.24%           100%         60.87%	27374         40053         17005           33017         47555         21578           109140         146594         80078           210508         276023         143139           100%         67.24%         57.29%           100%         60.87%         50.25%	27374         40053         17005         7.4           33017         47555         21578         11.0           109140         146594         80078         111.8           210508         276023         143139 <b>258.1</b> 100%         67.24%         57.29%         2.22           100%         60.87%         50.25%         0.39	27374         40053         17005         7.4         0.0%           33017         47555         21578         11.0         0.1%           109140         146594         80078         111.8         1044%           210508         276023         143139 <b>258.1</b> 1073%           100%         67.24%         57.29%         2.22         1000.8           15         100%         60.87%         50.25%         0.39         23.6	27374       40053       17005       7.4       0.0%       36210         33017       47555       21578       11.0       0.1%       43496         109140       146594       80078       111.8       1044%       139365         210508       276023       143139       258.1       1073%       264498         100%       67.24%       57.29%       2.22       1000.8       40.90%         100%       60.87%       50.25%       0.39       23.6       14.52%	27374         40053         17005         7.4         0.0%         36210         15293           33017         47555         21578         11.0         0.1%         43496         19653           109140         146594         80078         11.8         1044%         139365         75696           210508         276023         143139         258.1         1073%         264498         136102           100%         67.24%         57.29%         2.22         1000.8         40.90%         35.79%           100%         60.87%         50.25%         0.39         23.6         14.52%         10.64%	$\begin{array}{c ccccccccccccccccccccccccccccccccccc$	27374         40053         17005         7.4         0.0%         36210         15293         7.8         -0.00           33017         47555         21578         11.0         0.1%         43496         19653         10.9         -0.00           109140         146594         80078         111.8         1044%         139365         75696         66.9         -0.00           210508         276023         143139         258.1         1073%         264498         136102         287.2         +0.00           100%         67.24%         57.29%         2.22         1000.8         40.90%         35.79%         3.18         +0.32           15         15         15         15         15         15         15         15         15         15         15         15         16	$\begin{array}{c ccccccccccccccccccccccccccccccccccc$	27374       40053       17005       7.4       0.0%       36210       15293       7.8       -0.00       0.0%       16       0.72       350       591       1         33017       47555       21578       11.0       0.1%       43496       19653       10.9       -0.00       0.1%       17       1.04       359       565       1         109140       146594       80078       111.8       1044%       139365       75696       66.9       -0.00       1044%       40       9.73       341       656       1         210508       276023       143139       258.1       1073%       264498       136102       287.2       +0.00       1073%       58       26.82       435       965       1         100%       67.24%       57.29%       2.22       1000.8       40.90%       35.79%       3.18       +0.32       527.0       13.3       0.32       3.53%       0.86%       1.0         100%       60.87%       50.25%       0.39       23.6       14.52%       10.64%       0.99       +0.01       3.8       7.6       0.08       4.23%       1.24%       1.0	$\begin{array}{c ccccccccccccccccccccccccccccccccccc$	27374       40053       17005       7.4       0.0%       36210       15293       7.8       -0.00       0.0%       16       0.72       350       591       1       0.38       21/22         33017       47555       21578       11.0       0.1%       43496       19653       10.9       -0.00       0.1%       17       1.04       359       565       1       0.44       21/22         109140       146594       80078       111.8       1044%       139365       75696       66.9       -0.00       1044%       40       9.73       341       656       1       1.50       25/26         210508       276023       143139       258.1       1073%       264498       136102       287.2       +0.00       1073%       58       26.82       435       965       1       2.97       25/26         100%       67.24%       57.29%       2.22       1000.8       40.90%       35.79%       3.18       +0.32       527.0       13.3       0.32       3.53%       0.86%       1.0       0.31       178.9/180.1         100%       60.87%       50.25%       0.39       23.6       14.52%       10.64%       0.99       +0.01       <	$ \begin{array}{c ccccccccccccccccccccccccccccccccccc$				

lable 2. Detailed	computational	results on the	set of supply-ch	iain management	instances

airO4 $8904$ $823$ $7627$ $607$ $1.2$ $78.8$ airO5 $7195$ $426$ $6187$ $343$ $0.2$ $47.9$ app1-2 $26871$ $53467$ $26265$ $52555$ $4.8$ $1081.9$ arki001 $1388$ $1048$ $998$ $761$ $0.1$ $0.9$ ash608gpia-3col $3651$ $24748$ $3651$ $24748$ $0.3$ $80.1$ atlanta-ip $48738$ $21732$ $17240$ $19083$ $1.1$ $8.69$ bell5 $104$ $91$ $79$ $52$ $0.0$ $0.6$ bell5 $104$ $91$ $79$ $52$ $0.0$ $0.6$ bell5 $104$ $91$ $79$ $52$ $0.0$ $0.62$ bell5 $104$ $91$ $79$ $52$ $0.0$ $0.62$ bell5 $104$ $91$ $79$ $52$ $0.0$ $0.62$ binkar10.1 $2298$ $1026$ $1443$ $825$ $0.1$ $184.8$ blend2 $353$ $274$ $306$ $156$ $0.0$ $0.7$ blend2 $353$ $274$ $306$ $156$ $0.0$ $0.67$ blend2 $353$ $175620$ $4958$ $145307$ $18.7$ $165.9$ bnat350 $3150$ $4923$ $1738$ $1767$ $0.7$ $358.0$ cap6000 $6000$ $2176$ $5904$ $2081$ $0.2$ $36.5$ cavebd010 $1758$ $351$ $1654$ $295$ $0.1$ $6365.7$ danoint <t< th=""><th></th><th>ng</th><th></th><th colspan="2">vanced Presolving PTime LP <math>\Delta</math>%</th><th></th><th></th><th></th><th>+ Stuffi</th><th></th><th><u> </u></th><th></th><th>Compone</th><th></th><th></th></t<>		ng		vanced Presolving PTime LP $\Delta$ %					+ Stuffi		<u> </u>		Compone		
Bin 20b8         18380         576         4696         403         7.3         502.6           alc1s1         3648         3312         2492         2232         0.2         17.1%           acc-tight5         1339         3052         996         2257         1.1         105.0           aflow30a         842         479         841         478         0.2         12.6           aflow40b         2728         1442         2726         1440         0.6         2798.4           air03         10757         124         10617         80         0.5         5.6           air04         8904         823         7627         607         1.2         78.8           air05         7195         426         6187         343         0.2         47.9           app1-2         26871         53467         26265         52555         4.8         1081.9           arki001         1388         1048         998         761         0.1         0.0%           bealseyC3         2500         1750         1704         1153         0.0         14.8           oell3a         133         123         88         70	ime Vars	e STime	Vars Conss	PTime	LP $\Delta\%$	STime	Calls	Time	Fixed	Stuff	Calls	Time	solv/total	Fixed	DelCo
alc1s1       3648       3312       2492       2232       0.2       17.1%         acc-tight5       1339       3052       996       2257       1.1       105.0         aflow30a       842       479       841       478       0.2       12.6         aflow40b       2728       1442       2726       1440       0.6       2798.4         air03       10757       124       10617       80       0.5       5.6         air04       8904       823       7627       607       1.2       78.8         air05       7195       426       6187       343       0.2       47.9         app1-2       26871       53467       26265       52555 <b>4.8</b> 1081.5         arki001       1388       1048       998       761       0.1       0.0%         sheb8gpia-3col       3651       24748       3651       24748       0.3       80.1         acell3a       133       123       88       70       0.0       6.2         beal3a       133       123       87       0.0       14.6%         beal35       21600       4964       21432       4740       4.4 </td <td></td> <td></td> <td>1600 210</td> <td></td> <td>+0.00</td> <td>35.9</td> <td>1</td> <td>0.01</td> <td>0</td> <td>0</td> <td>1</td> <td>0.00</td> <td>0/1</td> <td>0</td> <td></td>			1600 210		+0.00	35.9	1	0.01	0	0	1	0.00	0/1	0	
acc-tight5       1339       3052       996       2257       1.1       105.0         aflow30a       842       479       841       478       0.2       12.6         aflow40b       2728       1442       2726       1440       0.6       2798.4         air03       10757       124       10617       80       0.5       5.6         air05       7195       426       6187       343       0.2       47.9         app1-2       26871       53467       26265       52555       4.8       1081.9         arki001       1388       1048       998       761       0.1       0.0%         ash608gpia-3col       3651       24748       0.55       24748       0.3       80.1         ash608gpia-3col       3651       24748       0.651       24748       0.6       6.6         ash5       21600       4964       21432       4740       4.4       1.9%         ash5       21600       4964       21432       4740       4.4       1.9%         ash41       7328       1203       7311       1202       0.7       879.1         ashes       21600       4958       145307	2.8 4665	3 502.8	<b>4665</b> 403	8.4	+0.00	681.9	137	0.77	31	0	1	0.00	0/1	0	
aflow30a       842       479       841       478       0.2       12.0         aflow40b       2728       1442       2726       1440       0.6       2798.4         air03       10757       124       10617       80       0.5       5.6         air04       8904       823       7627       607       1.2       78.8         air05       7195       426       6187       343       0.2       47.5         app1-2       26871       53467       26265       52555 <b>4.8</b> 1081.5         ash608gpia-3col       3651       24748       3651       24748       0.3       80.3         asha5       2500       1750       1704       1153       0.0       14.6%         bealseyC3       2500       1750       1704       1153       0.0       6.5         beals5       21600       4964       21432       4740       4.4       1.9%         biella1       7328       1203       7311       1202       0.7       879.1         bienx10_1       298       1026       1443       825       0.1       1845.8         bend2       353       274       306	1% 2492	2 17.1%	2492 2232	0.3	+0.00	17.1%	2	0.02	0	0	1	0.00	0/1	0	
afflow40b       2728       1442       2726       1440       0.6       2798.4         air03       10757       124       10617       80       0.5       5.6         air04       8904       823       7627       607       1.2       78.8         air05       7195       426       6187       343       0.2       47.9         app1-2       26871       53467       26265       52555       4.8       1081.5         arki001       1388       1048       998       761       0.1       0.0%         ash608gpia-3col       3651       24748       3651       24748       0.3       80.1         arki011       1388       1043       918       79       52       0.0       6.2         bell3a       133       123       88       70       0.0       6.2         bell3a       133       123       7311       1202       0.7       879.1         biell3       1732       1704       1153       0.0       0.6       6.2         biell41       7328       1203       7311       1202       0.7       879.1       184.8         biell41       7328       1204	5.0 996	1 105.0	996 2257	1.2	+0.00	105.2	10	0.03	0	0	1	0.00	0/1	0	
air03       10757       124       10617       80       0.5       5.6         air04       8904       823       7627       607       1.2       78.8         air05       7195       426       6187       343       0.2       47.9         app1-2       26871       53467       26265       52555       4.8       1081.9         arki001       1388       1048       998       761       0.1       0.0%         ash608gpia-3col       3651       24748       3651       24748       0.3       80.1         ash608gpia-3col       3651       24748       3651       24748       0.3       80.1         bell3a       133       123       88       70       0.0       6.2         bell3a       133       123       88       70       0.0       6.2         bell41       7328       1203       7311       1202       0.7       879.1         bienst2       505       576       449       520       0.0       408.2         bienst2       505       576       449       520       0.1       848.2         bienst2       505       576       4495       187.3	.2.6 841	2 12.0	841 478	0.2	+0.00	13.0	2	0.00	0	0	1	0.00	0/1	0	
air04         8904         823         7627         607         1.2         78.8           air05         7195         426         6187         343         0.2         47.9           app1-2         26871         53467         26265         52555         4.8         1081.9           arki001         1388         1048         998         761         0.1         0.0%           ash608gpia-3col         3651         24748         3651         24748         0.3         80.1           atlanta-ip         48738         21732         17240         19083         1.1         8.6%           bealspict         104         91         79         52         0.0         0.63           bealspict         104         91         79         52         0.0         0.63           bealspict         104         91         79         52         0.0         0.83           binkar10.1         2298         1026         1443         825         0.1         1848           blend2         353         274         306         156         0.0         0.733           core2536-691         15293         25269         1920         0.8 </td <td>8.4 2726</td> <td>6 2798.4</td> <td>2726 1440</td> <td>0.6</td> <td>+0.00</td> <td>2805.0</td> <td>2</td> <td>0.01</td> <td>0</td> <td>0</td> <td>1</td> <td>0.00</td> <td>0/1</td> <td>0</td> <td></td>	8.4 2726	6 2798.4	2726 1440	0.6	+0.00	2805.0	2	0.01	0	0	1	0.00	0/1	0	
air05       7195       426       6187       343       0.2       47.5         app1-2       26871       53467       26265       52555       4.8       1081.9         arki001       1388       1048       998       761       0.1       0.0%         ash608gpia-3col       3651       24748       3651       24748       0.3       80.3         tatlanta-ip       48738       21732       17240       19083       1.1       8.6%         bealspC3       2500       1750       1704       1153       0.0       14.6%         beall5       104       91       79       52       0.0       0.6         oab5       21600       4964       21432       4740       4.4       1.9%         oilella1       7328       1203       7311       1202       0.7       879.1         oinkar10.1       298       1026       1443       825       0.1       184.8         olend2       353       274       306       156       0.0       0.7         osthat10.1       298       1026       4958       145307       18.7       165.9%         onatt350       3150       4923       1738<	5.6 7148	5 5.0	<b>7148</b> 80	0.6	+0.00	1.4	3	0.19	3469	0	1	0.01	0/1	0	
app1-2         26871         53467         26265         52555         4.8         1081.5           arki001         1388         1048         998         761         0.1         0.0%           ash608gpia-3col         3651         24748         3651         24748         0.3         80.3           atlanta-ip         48738         21732         17240         19083         1.1         8.6%           bell3a         133         123         88         70         0.0         6.2           bell5         104         91         79         52         0.0         0.6           bell5         104         91         79         52         0.0         6.2           bell5         104         91         79         52         0.0         6.2           bell3a         133         123         7311         1202         0.7         879.1           biela1         7328         1203         7311         1202         0.7         879.1           biela2         353         274         306         156         0.0         0.7           bolex2         353         17562         4958         145307         18.7	8.8 <b>7586</b>	2 78.8	7586 607	1.3	+0.00	70.2	5	0.07	41	0	1	0.01	0/1	0	
Arki001138810489987610.10.0%ash608gpia-3col3651247483651247480.380.1atlanta-ip487382173217240190831.18.6%beasleyC325001750170411530.06.2bell3a13312388700.06.2bell51049179520.00.8bell51049179520.00.8bell51049179520.00.4bell51049179520.00.4bell51049179520.00.4bell473281203731112020.7879.1biend23532743061560.00.1bley_xl1583117562495814530718.7165.9%bnatt35031504923173817670.7358.0cap600060002176590420810.236.1cap6001175835116542950.16365.1danoint5216645136560.05783.3danoint5216645136560.0154.8disctom1000039999913940.13.2disctom1000039999913940.13.2disctom10000399	7.9 6170	2 47.9	6170 342	0.3	+0.00	38.3	4	0.04	16	0	1	0.00	0/1	0	
arki001       1388       1048       998       761       0.1       0.0%         ash608gpia-3col       3651       24748       3651       24748       0.3       80.1         atlanta-ip       48738       21732       17240       19083       1.1       8.6%         beasleyC3       2500       1750       1704       1153       0.0       6.2         bell3a       133       123       88       70       0.0       6.2         bell5       104       91       79       52       0.0       0.8         bell5       104       91       79       52       0.0       0.8         bield1       7328       1203       7311       1202       0.7       879.1         biend2       353       274       306       156       0.0       0.6         biend2       353       274       306       156       0.0       0.7         biend2       353       1750       4958       145307       18.7       1659         cap6000       6000       2176       5904       2081       0.2       36.1         cap6001       1758       351       1554       295       0.1 </td <td>1.5 26265</td> <td><b>8</b> 1081.5</td> <td>26265 52555</td> <td>5.4</td> <td>+0.00</td> <td>1078.7</td> <td>13</td> <td>0.58</td> <td>0</td> <td>0</td> <td>1</td> <td>0.03</td> <td>0/1</td> <td>0</td> <td></td>	1.5 26265	<b>8</b> 1081.5	26265 52555	5.4	+0.00	1078.7	13	0.58	0	0	1	0.03	0/1	0	
ash608gpia-3col         3651         24748         3651         24748         0.3         80.1           atlanta-ip         48738         21732         17240         19083         1.1         8.6%           beasleyC3         2500         1750         1704         1153         0.0         14.6%           bealla         133         123         88         70         0.0         6.2           bell5         104         91         79         52         0.0         0.8           bab5         21600         4964         21432         4740         4.4         1.9%           bienst2         505         576         449         520         0.0         408.2           bienst2         353         274         306         156         0.0         0.7           biend2         353         274         306         156         0.0         0.7           boend2         353         1750         4923         1738         1767         0.7         358.0           cap6000         6000         2176         5904         2081         0.2         36.3           core2536-691         15293         25269         1920	0% 961	1 0.0%	961 761	0.2	+0.00	0.0%	3	0.01	37	0	1	0.01	0/1	0	
atlanta-ip beasleyC348738 250021732 177017240 			3651 24748		+0.00	80.6	1	0.03	0	0	1	0.01	0/1	0	
beasleyC3 $2500$ $1750$ $1704$ $1153$ $0.0$ $14.6\%$ bell3 $133$ $123$ $88$ $70$ $0.0$ $6.2$ bell5 $104$ $91$ $79$ $52$ $0.0$ $0.6$ bab5 $21600$ $4964$ $21432$ $4740$ $4.4$ $1.9\%$ biella1 $7328$ $1203$ $7311$ $1202$ $0.7$ $879.1$ bienst2 $505$ $576$ $449$ $520$ $0.0$ $408.2$ bienst2 $505$ $576$ $449$ $520$ $0.0$ $408.2$ bienst2 $505$ $576$ $449$ $520$ $0.0$ $408.2$ biend2 $353$ $274$ $306$ $156$ $0.0$ $0.7$ bley_xl1 $5831$ $175620$ $4958$ $145307$ $18.7$ $165.9\%$ bonatt350 $3150$ $4923$ $1738$ $1767$ $0.7$ $358.0$ cap6000 $6000$ $2176$ $5904$ $2081$ $0.2$ $36.3$ carbo10 $1758$ $351$ $1654$ $295$ $0.1$ $6365.7$ danoint $521$ $664$ $513$ $656$ $0.0$ $578.3$ danoint $521$ $664$ $513$ $656$ $0.0$ $154.6$ disctom $10000$ $399$ $9991$ $394$ $0.1$ $3.2$ disctom $10000$ $399$ $9991$ $394$ $0.1$ $3.2$ disctom $10000$ $399$ $991$ $394$ $0.1$ $3.2$ disctom <td></td> <td></td> <td>17240 19083</td> <td></td> <td>+0.00</td> <td>8.6%</td> <td>4</td> <td>0.12</td> <td>0</td> <td>0</td> <td>1</td> <td>0.02</td> <td>0/1</td> <td>0</td> <td></td>			17240 19083		+0.00	8.6%	4	0.12	0	0	1	0.02	0/1	0	
bell3a         133         123         88         70         0.0         6.2           bell5         104         91         79         52         0.0         0.8           bab5         21600         4964         21432         4740         4.4         1.9%           biella1         7328         1203         7311         1202         0.7         879.3           bienst2         505         576         449         520         0.0         408.2           biend2         353         274         306         156         0.0         0.7           bley_xl1         5831         175620         4958         145307         18.7         165.9%           onatt350         3150         4923         1738         1767         0.7         358.0           cap6000         6000         2176         5904         2081         0.2         36.3           cov1075         120         637         120         637         0.1         7.2%           sched010         1788         351         1654         295         0.1         6355.3           danoint         521         664         513         656         0.0			1704 1153		+0.00	14.6%	1	0.00	õ	õ	1	0.00	0/1	õ	
bell5         104         91         79         52         0.0         0.8           bab5         21600         4964         21432         4740         4.4         1.9%           biela1         7328         1203         7311         1202         0.7         879.3           bienst2         505         576         449         520         0.0         408.2           bienst2         353         274         306         156         0.0         0.7           blend2         353         274         306         156         0.0         0.7           blend2         353         274         306         156         0.0         0.7           blend2         353         274         306         156         0.0         0.7           blexxl1         5831         175620         4958         145307 <b>18.7</b> 165.9%           contat50         3150         4923         1738         1767         0.7         358.0           core2536-691         15293         2539         15269         1920         0.8         723.0           core2536-691         15293         251         664         513			88 70		+0.00	6.4	1	0.00	0	Ő	1	0.00	0/1	0	
bab5         21600         4964         21432         4740         4.4         1.9%           biella1         7328         1203         7311         1202         0.7         879.1           bienst2         505         576         449         520         0.0         408.2           binkar10.1         2298         1026         1443         825         0.1         184.8           blend2         353         274         306         156         0.0         0.7           blend2         353         274         306         156         0.0         0.7           blend2         353         274         306         156         0.0         0.7           cap6000         6000         2176         5904         2081         0.2         36.1           core2536-691         15293         2529         1920         0.8         733.3           core2536-691         13873         3202         13837         3151         0.9         21.6%           danoint         521         664         513         656         0.0         154.8           disctom         10000         399         9991         394         0.1			56 34	0.0	+0.00 +0.44	0.4	4	0.00	1	0	1	0.00	1/2	22	
biella173281203731112020.7879.1bienst25055764495200.0408.2bienst25055764495200.0408.2bienst23532743061560.00.7blend23532743061560.00.7bley_xl15831175620495814530718.7165.9%bley_xl15831175620495814530718.7165.9%cap600060002176590420810.236.1core2536-6911529325391526919200.8723.3cov10751206371206370.17.2%csched010175835116542950.16365.7danoint5216645136560.0578.3damint5216645136560.0154.8disctom1000039999913940.13.2disctom1000039999913940.13.2disctom100003999991370.00.0cill312-24516324484320.460.2cill311281810027181000.00.0cill312-24516324484320.460.2cill311281810027181000.00.0cill312			21432 4740		+0.44	1.9%	4	0.00	0	0	1	0.03	0/1	22	
bienst25055764495200.0408.2binkar10_12298102614438250.1184.8blend23532743061560.00.0bley_xl15831175620495814530718.7165.9%bonatt35031504923173817670.7358.0cap600060002176590420810.236.3core2536-6911529325391526919200.8723.9cov10751206371206370.17.2%scsched010175835116542950.163653.3dano3mip1387332021383731510.921.6%danoint5216645136560.05783.3demulti5482905472710.01.5disctom1000039999913940.13.2dsbmip1886118216389870.22.0agout1419849370.00.0anigma10021100210.00.0anigma10021100210.00.0anight133381693381690.0inf%enigma10021100210.00.0ast05076300950762974720.8256.5ast050763009			7311 1202		+0.00 +0.00	876.9	1	0.03	0	0	1	0.02	0/1	0	
binkar10_1         2298         1026         1443         825         0.1         184.8           blend2         353         274         306         156         0.0         0.7           blend2         353         274         306         156         0.0         0.7           bley_xl1         5831         175620         4958         145307         18.7         165.9%           conatt350         3150         4923         1738         1767         0.7         358.0           cap6000         6000         2176         5904         2081         0.2         363.1           core2536-691         15293         2539         15269         1920         0.8         723.9           cov1075         120         637         120         637         0.1         7.2%           csched010         1758         351         1654         295         0.1         6365.7           danoamip         13873         3202         13837         3151         0.9         21.6%           danoint         521         664         513         656         0.0         154.8           disctom         10000         399         9991         <									-		_		- /		
blend2         353         274         306         156         0.0         0.7           bley_xl1         5831         175620         4958         145307         18.7         165.9%           onatt350         3150         4923         1738         1767         0.7         358.0           cap6000         6000         2176         5904         2081         0.2         36.1           core2536-691         15293         2539         15269         1920         0.8         723.6           cov1075         120         637         120         637         0.1         7.2%           csched010         1758         351         1654         295         0.1         6365.7           dano3mip         13873         3202         13837         3151         0.9         21.6%           danoimit         521         664         513         656         0.0         154.8           disctom         10000         399         9991         394         0.1         3.3           distom         10000         399         9991         394         0.0         6.6           egout         141         98         49         37			449 520		+0.00	408.9	1	0.01	0	0	1	0.00	0/1	0	
bley_xl15831175620495814530718.7 $165.9\%$ (7)cap600060002176590420810.236.1cap600060002176590420810.236.1core2536-6911529325391526919200.8723.2corebac175835116542950.16365.7corebac175835116542950.16365.7corebac173832021383731510.921.6%chanoint5216645136560.05783.3chanoint5216645136560.0154.8chanoint5482905472710.01.5disctom1000039999913940.13.3disctom1000039999913940.13.2disctom100003294484320.460.3cill32-24516324484320.460.3cill33-24516324484320.460.3cill311281810027181000.00.6cillght143921963921960.0inf%cx91040440962121030.430.6cillstor129836310462890.01.4iber129836310462890.01.6 <td></td> <td></td> <td>1443 825</td> <td></td> <td>+0.00</td> <td>184.2</td> <td>1</td> <td>0.00</td> <td>0</td> <td>0</td> <td>1</td> <td>0.00</td> <td>0/1</td> <td>0</td> <td></td>			1443 825		+0.00	184.2	1	0.00	0	0	1	0.00	0/1	0	
Danatt 35031504923173817670.7358.0cap600060002176590420810.236.1core2536-6911529325391526919200.8723.3core1751206371206370.17.2.9csched010175835116542950.16365.7dano3mip1387332021383731510.921.6%danoint5216645136560.05783.3demulti5482905472710.01.5disctom1000039999913940.13.2dsbmip1866116216389870.22.0gout1419849370.00.0cill31-24516324484320.460.3cill31-24516324484320.460.3cill31-24516324484320.460.3cill31-24516324484320.460.3cill31-1281810027181000.2316.8enigma10021100210.00.0cillsht133381693381690.0inf%ex91040440962121030.430.6cist05076300950762974720.82556.3ciber1298 <td></td> <td></td> <td>306 156</td> <td></td> <td>+0.00</td> <td>0.8</td> <td>2</td> <td>0.00</td> <td>0</td> <td>0</td> <td>1</td> <td>0.00</td> <td>0/1</td> <td>0</td> <td></td>			306 156		+0.00	0.8	2	0.00	0	0	1	0.00	0/1	0	
cap6000 $6000$ $2176$ $5904$ $2081$ $0.2$ $36.1$ core2536-691 $15293$ $2539$ $15269$ $1920$ $0.8$ $723.9$ cor1075 $120$ $637$ $120$ $637$ $0.1$ $7.2\%$ csched010 $1758$ $351$ $1654$ $295$ $0.1$ $6365.7$ dano3mip $13873$ $3202$ $13837$ $3151$ $0.9$ $21.6\%$ danoint $521$ $664$ $513$ $656$ $0.0$ $5783.3$ dcmulti $548$ $290$ $547$ $271$ $0.0$ $1.54.8$ disctom $10000$ $399$ $9991$ $394$ $0.1$ $3.2$ disctom $10000$ $399$ $9991$ $394$ $0.1$ $3.2$ ds $67732$ $656$ $67076$ $625$ $2.5$ $572.6\%$ dsbmip $1886$ $1182$ $1638$ $987$ $0.2$ $2.0$ egout $141$ $98$ $49$ $37$ $0.0$ $0.0$ eilB101 $2818$ $100$ $2718$ $100$ $0.2$ $316.8$ enight13 $338$ $169$ $332$ $196$ $0.0$ $inf\%$ ex9 $10404$ $40962$ $12$ $10$ $30.4$ $30.6$ fast0507 $63009$ $57$ $6297$ $472$ $0.8$ $2556.3$ fiber $1298$ $363$ $1046$ $289$ $0.0$ $1.4$			746 9616		+5.99	425.8	90	5.28	76	0	1	0.00	0/1	0	
core2536-691         15293         2539         15269         1920         0.8         723.9           cov1075         120         637         120         637         0.1         7.2%           cov1075         120         637         120         637         0.1         7.2%           cov1075         120         637         1654         295         0.1         6365.7           dano3mip         13873         3202         13837         3151         0.9         21.6%           danoint         521         664         513         656         0.0         5783.3           dcmulti         548         290         547         271         0.0         1.5           dfn-gwin-UUM         938         158         936         156         0.0         154.8           disctom         10000         399         9991         394         0.1         3.2           ds         67732         656         67076         625         2.5         572.6%           dsbmip         1886         1182         1638         987         0.2         2.2           egout         141         98         49         37         0.0<			1738 1767	0.8	+0.00	360.5	2	0.01	0	0	1	0.00	0/1	0	
cov1075120 $637$ 120 $637$ 0.17.2%csched010175835116542950.1 $6365.7$ dano3mip1387332021383731510.921.6%danoint5216645136560.05783.3dcmulti5482905472710.01.4%dfn-gwin-UUM9381589361560.0154.8discom1000039999913940.13.3ds67732656670766252.5572.6%dsbmip1886118216389870.22.0egout1419849370.00.0eil33-24516324484320.460.3enigma10021100210.00.6enight133381693381690.0inf%ex91040440962121030.430.6fast05076300950762974720.82556.3fiber129836310462890.01.4fixnet68784788774770.01.6			4660 1855		+0.00	23.7	2	0.03	1216	0	1	0.01	0/1	0	
esched010175835116542950.16365.7dano3mip1387332021383731510.921.6%danoint5216645136560.05783.3dcmulti5482905472710.01.5dfn-gwin-UUM9381589361560.01544.5disctom1000039999913940.13.2ds67732656670766252.5572.6%dsbmip1886118216389870.22.0egout1419849370.00.0eil33-24516324484320.460.3enigma10021100210.00.6enight133381693381690.0inf%ex91040440962121030.430.6fast05076300950762974720.82556.3fiber129836310462890.01.4fixnet68784788774770.01.6					+0.00	233.7	6	0.15	4030	0	1	0.01	0/1	0	
dano3mip danoint138733202 52113837 6643151 	2% 120	1 7.2%	120 637	0.1	+0.00	7.3%	1	0.00	0	0	1	0.01	0/1	0	
danoint $521$ $664$ $513$ $656$ $0.0$ $5783.3$ dcmulti $548$ $290$ $547$ $271$ $0.0$ $1.56$ dfm-gwin-UUM $938$ $158$ $936$ $156$ $0.0$ $154.8$ disctom $10000$ $399$ $9991$ $394$ $0.1$ $3.2$ dis $67732$ $656$ $67076$ $625$ $2.5$ $572.6\%$ dsbmip $1886$ $1182$ $1638$ $987$ $0.2$ $2.0$ egout $141$ $98$ $49$ $37$ $0.0$ $0.0$ egout $141$ $98$ $49$ $37$ $0.0$ $0.0$ enigma $100$ $21$ $100$ $21$ $0.0$ $0.6$ enight13 $338$ $169$ $338$ $169$ $0.0$ $inf\%$ ex9 $10404$ $40962$ $12$ $10$ $30.4$ $30.6$ $63009$ $507$ $6297$ $472$ $0.8$ $2556.3$ iber $1298$ $363$ $1046$ $289$ $0.0$ $1.4$ ixnet6 $878$ $478$ $877$ $477$ $0.0$ $1.6$	5.7 1654	1 6365.7	1654 295	0.1	+0.00	6358.6	1	0.00	0	0	1	0.00	0/1	0	
dcmulti5482905472710.01.9dfn-gwin-UUM9381589361560.0154.8disctom1000039999913940.13.3disctom67732656670766252.5 $572.6\%$ dsbmip1886118216389870.22.0egout1419849370.00.0eilB101281810027181000.2 <b>316.8</b> enigma10021100210.00.6enlight133381693381690.0 $56.0\%$ ex91040440962121030.430.6fast050763009507629974720.82556.3fiber129836310462890.01.4fixnet68784788774770.01.6	6% 13837	9 21.6%	13837 3151	0.8	+0.00	21.6%	1	0.03	0	0	1	0.01	0/1	0	
$\begin{array}{c ccccccccccccccccccccccccccccccccccc$	3.3 513	0 5783.3	513 656	0.0	+0.00	5794.5	1	0.00	0	0	1	0.00	0/1	0	
$\begin{array}{c ccccccccccccccccccccccccccccccccccc$	1.9 547	0 1.9	547 271	0.0	+0.00	1.9	2	0.00	0	0	1	0.00	0/1	0	
$\begin{array}{c ccccccc} & 10000 & 399 & 9991 & 394 & 0.1 & 3.2 \\ \hline \text{ds} & 67732 & 656 & 67076 & 625 & 2.5 & 572.6\% \\ \hline \text{dsbmip} & 1886 & 1182 & 1638 & 987 & 0.2 & 2.6 \\ \hline \text{gout} & 141 & 98 & 49 & 37 & 0.0 & 0.0 \\ \hline \text{eil33-2} & 4516 & 32 & 4484 & 32 & 0.4 & 60.2 \\ \hline \text{eilgh1} & 2818 & 100 & 2718 & 100 & 0.2 & 316.8 \\ \hline \text{enigma} & 100 & 21 & 100 & 21 & 0.0 & 0.6 \\ \hline \text{enlight13} & 338 & 169 & 338 & 169 & 0.0 & 56.0\% \\ \hline \text{ex9} & 10404 & 40962 & 12 & 10 & 30.4 & 30.6 \\ \hline \text{fast0507} & 63009 & 507 & 62997 & 472 & 0.8 & 2556.3 \\ \hline \text{fiber} & 1298 & 363 & 1046 & 289 & 0.0 & 1.4 \\ \hline \text{fixnet6} & 878 & 478 & 877 & 477 & 0.0 & 1.6 \\ \hline \end{array}$	4.8 936	0 154.8	936 156	0.0	+0.00	153.7	1	0.00	0	0	1	0.00	0/1	0	
ds         67732         656         67076         625         2.5         572.6%           dsbmip         1886         1182         1638         987         0.2         2.0           ggout         141         98         49         37         0.0         0.0           eil33-2         4516         32         4484         32         0.4         60.3           eilB101         2818         100         2718         100         0.2 <b>316.8</b> enlight13         338         169         338         169         0.0         0.6           enlight14         392         196         392         196         0.0         inf%           ex9         10404         40962         12         10         30.4         30.6           fast0507         63009         507         6297         472         0.8         2556.3           fiber         1298         363         1046         289         0.0         1.4           fixnet6         878         478         877         477         0.0         1.6	3.2 9991	1 3.2	9991 394	0.1	+0.00	3.3	1	0.01	0	0	1	0.01	0/1	0	
Issmip         Iss6         II82         I638         987         0.2         2.0           agout         141         98         49         37         0.0         0.0           agout         141         98         49         37         0.0         0.0           ail33-2         4516         32         4484         32         0.4         60.3           ailB101         2818         100         2718         100         0.2 <b>316.8</b> anigma         100         21         100         21         0.0         0.6           anight13         338         169         338         169         0.0         56.0%           anight14         392         196         392         196         0.0         inf%           ax9         10404         40962         12         10         30.4         30.6           ast0507         63009         507         62997         472         0.8         2556.3           iber         1298         363         1046         289         0.0         1.4           ixnet6         878         478         877         477         0.0         1.6 <td></td> <td></td> <td>64030 625</td> <td></td> <td>+0.00</td> <td>600.8%</td> <td>2</td> <td>3.24</td> <td>3046</td> <td>0</td> <td>1</td> <td>0.12</td> <td>0/2</td> <td>0</td> <td></td>			64030 625		+0.00	600.8%	2	3.24	3046	0	1	0.12	0/2	0	
agout         141         98         49         37         0.0         0.0           ail33-2         4516         32         4484         32         0.4         60.3           ailB101         2818         100         2718         100         0.2 <b>316.7</b> anigma         100         21         100         21         0.0         0.6           anight13         338         169         338         169         0.0         56.0%           anight14         392         196         392         196         0.0         inf%           ex9         10404         40962         12         10         30.4         30.6           fast0507         63009         507         62997         472         0.8         2556.3           fiber         1298         363         1046         289         0.0         1.4           fixnet6         878         478         877         477         0.0         1.6			1638 987	0.2	+0.00	1.9	3	0.01	0	0	1	0.01	0/1	0	
ai133-2 $4516$ $32$ $4484$ $32$ $0.4$ $60.3$ $ai18101$ $2818$ $100$ $2718$ $100$ $0.2$ $316.8$ enigma $100$ $21$ $100$ $21$ $0.0$ $0.6$ enight13 $338$ $169$ $338$ $169$ $0.0$ $56.9$ enight14 $392$ $196$ $392$ $196$ $0.0$ $inf%$ ex9 $10404$ $40962$ $12$ $10$ $30.4$ $30.6$ $iat0507$ $63009$ $507$ $62997$ $472$ $0.8$ $2556.3$ $iber$ $1298$ $363$ $1046$ $289$ $0.0$ $1.4$ $ixnet6$ $878$ $478$ $877$ $477$ $0.0$ $1.6$			49 37		+0.00	0.0	1	0.00	õ	ő	1	0.00	0/1	õ	
ailB101         2818         100         2718         100         0.2 <b>316.</b> enigma         100         21         100         21         0.0         0.6           enlight13         338         169         338         169         0.0         56.0%           enlight14         392         196         392         196         0.0         inf%           ex9         10404         40962         12         10         30.4         30.6           east0507         63009         507         62997         472 <b>0.8</b> 2556.3           iber         1298         363         1046         289         0.0         1.4           ixnet6         878         478         877         477         0.0         1.6			4484 32		+0.00	60.3	1	0.13	0	0	1	0.00	0/1	0	
enigma         100         21         100         21         0.0         0.0           enlight13         338         169         338         169         0.0         56.0%           enlight14         392         196         392         196         0.0         inf%           ex9         10404         40962         12         10         30.4         30.6           east0507         63009         507         62997         472         0.8         2556.3           iber         1298         363         1046         289         0.0         1.4           ixnet6         878         478         877         477         0.0         1.6			<b>2715</b> 100		+0.00 $+0.00$	405.7	2	0.13	3	0	1	0.00	0/1	0	
enlight13         338         169         338         169         0.0         56.0%           enlight14         392         196         392         196         0.0         inf%           ex9         10404         40962         12         10         30.4         30.6           east0507         63009         507         62997         472         0.8         2556.3           iber         1298         363         1046         289         0.0         1.4           ixnet6         878         478         877         477         0.0         1.6			100 21	0.2	+0.00 $+0.00$	403.7	1	0.02	0	o	1	0.01	0/1	0	
enlight14         392         196         392         196         0.0         inf%           ex9         10404         40962         12         10         30.4         30.6           sat0507         63009         507         62997         472         0.8         2556.3           iber         1298         363         10466         289         0.0         1.4           ixnet6         878         478         877         477         0.0         1.6			338 169		+0.00 +0.00	56.0%	1	0.00	0	0	1	0.00	0/1	0	
ex9         10404         40962         12         10         30.4         30.6           ast0507         63009         507         62997         472 <b>0.8</b> 2556.3           iber         1298         363         1046         289         0.0 <b>1.4</b> ixnet6         878         478         877         477         0.0         1.6			338 169 392 196			50.0% inf%	1	0.00	0	0	1	0.00	0/1	0	
ast0507         63009         507         62997         472 <b>0.8</b> 2556.3           iber         1298         363         1046         289         0.0 <b>1.4</b> ixnet6         878         478         877         477         0.0         1.6					+0.00				-						
iber         1298         363         1046         289         0.0         1.4           ixnet6         878         478         877         477         0.0         1.6			0 0		+0.00	31.0	15	0.68	4	0	0	0.00	0/0	0	
ixnet6 878 478 877 477 0.0 1.6					+0.00	300.3	5	0.83	42285	0	1	0.02	0/1	0	
			<b>1043</b> 289		+0.00	1.8	2	0.00	3	0	1	0.00	0/1	0	
			877 477		+0.00	1.5	1	0.00	0	0	1	0.00	0/1	0	
lugpl   18 18 14 13 0.0 0.0	0.0 14	υ 0.0	14 13	0.0	+0.00	0.1	1	0.00	0	0	1	0.00	0/1	0	

	Orig				resolving				anced Pr					⊢ Stuffi		Components					
nstance	Vars	Conss	Vars	Conss	PTime	STime	Vars	Conss	PTime	LP $\Delta\%$	STime	Calls	Time	Fixed	Stuff	Calls	Time	solv/total	Fixed	DelCor	
gen	870	780	638	464	0.0	0.1	509	384	0.0	+0.00	0.1	2	0.00	75	49	1	0.01	0/1	0		
gesa2-o	1224	1248	1176	1200	0.1	1.2	1176	1200	0.1	+0.00	1.3	2	0.00	0	0	1	0.00	0/1	0		
gesa2	1224	1392	1176	1344	0.1	1.2	1176	1344	0.1	+0.00	1.2	2	0.00	0	0	1	0.00	0/1	0		
gesa3	1152	1368	1080	1296	0.1	1.6	1080	1296	0.1	+0.00	1.7	2	0.00	0	0	1	0.00	0/1	0		
gesa3_o	1152	1224	1080	1152	0.0	1.5	1080	1152	0.0	+0.00	1.5	2	0.01	0	0	1	0.00	0/1	0		
glass4	322	396	317	392	0.0	50.0%	317	392	0.0	+0.00	50.0%	1	0.01	0	0	1	0.00	0/1	0		
, mu-35-40	1205	424	652	357	0.2	0.0%	652	357	0.2	+0.00	0.0%	3	0.02	0	0	1	0.00	0/1	0		
gt2	188	29	173	28	0.0	0.1	173	28	0.0	+0.00	0.0	1	0.00	0	0	1	0.00	0/1	0		
narp2	2993	112	999	92	0.0	1914.2	999	92	0.0	+0.00	1904.3	1	0.00	0	0	1	0.00	0/1	0		
is-100-0-cov	100	3831	100	3831	0.1	1914.3	100	3831	0.1	+0.00	1913.5	1	0.01	Ō	0	1	0.00	0/1	0		
is-bupa-cov	345	4803	341	4803	0.1	6533.7	341	4803	0.1	+0.00	6594.4	1	0.00	0	Ő	1	0.00	0/1	0		
is-pima-cov	768	7201	736	7201	0.1	814.1	730	7201	0.1	+0.00	862.0	2	0.00	6	0	1	0.00	0/1	0		
khb05250	1350	101	1299	100	0.1	0.5	1299	100	0.2	+0.00 $+0.00$	0.5	1	0.02	0	0	1	0.02	0/1	0		
ectsched-4-obi	7901	14163	2605	4788	1.5	308.7	2605	4788	1.6	+0.00 +0.00	0.5 310.0	12	0.00	0	0	1	0.00	0/1	0		
					1.5 0.0	308.7 127.5%										1		- /	0		
iu	1156	2178	1154	2178			1154	2178	0.0	+0.00	127.5%	1	0.00	0	0	-	0.00	0/1	-		
152lav	1989	97	1989	97	0.0	2.5	1989	97	0.0	+0.00	2.7	1	0.00	0	0	1	0.00	0/1	0		
seu	89	28	86	27	0.0	0.5	85	27	0.0	+0.00	0.5	2	0.00	1	0	1	0.00	0/1	0		
m100n500k4r1	500	100	500	100	0.0	4.2%	500	100	0.0	+0.00	4.2%	1	0.01	0	0	1	0.00	0/1	0		
nacrophage	2260	3164	2260	3164	0.1	34.3%	2209	3098	0.1	+900.00	30.2%	2	0.02	0	0	1	0.06	3/4	51		
manna81	3321	6480	3321	6480	0.1	0.9	3321	6480	0.1	+0.00	0.8	1	0.00	0	0	1	0.00	0/1	0		
map18	164547	328818	15412	31207	2.0	405.4	15412	31207	2.1	+0.00	407.2	1	0.02	0	0	1	0.02	0/1	0		
map20	164547	328818	15412	31207	2.0	446.9	15412	31207	2.0	+0.00	448.2	1	0.02	0	0	1	0.02	0/1	0		
markshare1	62	6	50	6	0.0	inf%	50	6	0.0	+0.00	inf%	1	0.00	0	0	1	0.00	0/1	0		
markshare2	74	7	60	7	0.0	inf%	60	7	0.0	+0.00	inf%	1	0.00	0	0	1	0.00	0/1	0		
mas74	151	13	150	13	0.0	645.2	150	13	0.0	+0.00	643.0	1	0.00	0	0	1	0.00	0/1	0		
mas76	151	12	150	12	0.0	50.9	150	12	0.0	+0.00	50.3	1	0.00	0	0	1	0.00	0/1	0		
ncsched	1747	2107	1495	1853	0.0	163.5	1495	1853	0.1	+0.00	165.7	1	0.00	0	0	1	0.00	0/1	0		
nik-250-1-100-1	251	151	251	100	0.0	1938.3	251	100	0.0	+0.00	1941.8	1	0.00	0	Ő	1	0.00	0/1	õ		
mine-166-5	830	8429	709	6698	1.6	43.5	709	6698	1.6	+0.00	43.2	4	0.03	Ő	0	1	0.00	0/1	Ő		
mine-90-10	900	6270	867	5814	0.8	560.8	867	5814	0.7	+0.00	567.9	2	0.03	0	0	1	0.00	0/1	0		
nisc03	160	96	138	95	0.0	1.2	138	95	0.7	+0.00 +0.00	1.4	2	0.01	0	0	1	0.01	0/1	0		
	1808	820	1260	95 517	0.0		1260	95 517		+0.00 +0.00		1	0.00	0	0	1	0.00	- /	0		
nisc06	1					0.6			0.0		0.6				-			0/1	0		
nisc07	260	212	232	223	0.1	11.6	232	223	0.1	+0.00	11.8	2	0.00	0	0	1	0.00	0/1	v		
nitre	10724	2054	4941	1469	4.1	4.4	4938	1470	5.2	+0.00	5.5	157	0.85	67	0	1	0.00	0/1	0		
nkc	5325	3411	3273	1287	0.2	1.2%	3273	1287	0.3	+0.00	1.2%	1	0.06	0	0	1	0.00	0/1	0		
nod008	319	6	319	6	0.0	1.0	319	6	0.0	+0.00	0.9	1	0.00	0	0	1	0.00	0/1	0		
mod010	2655	146	2572	144	0.1	0.9	2572	144	0.1	+0.00	0.7	1	0.00	0	0	1	0.00	0/1	0		
nod011	10958	4480	6495	1954	0.3	151.9	6490	1951	0.4	+0.00	160.2	2	0.06	2	0	1	0.00	0/1	0		
nodglob	422	291	384	286	0.0	1.0	384	286	0.0	+0.00	1.1	1	0.00	0	0	1	0.00	0/1	0		
nomentum1	5174	42680	2746	13212	4.9	18.6%	2746	13212	5.0	+0.00	18.6%	12	0.12	0	0	1	0.00	0/1	0		
momentum2	3732	24237	2774	14861	12.9	0.7%	2774	14861	13.4	+0.00	0.7%	13	0.25	0	0	1	0.01	0/1	0		
momentum3	13532	56822	13151	49375	203.1	254.4%	13151	49375	205.3	+0.00	254.4%	6	0.42	0	0	1	0.05	0/1	0		
nsc98-ip	21143	15850	12733	14987	0.7	12.4%	12733	14987	0.9	+0.00	12.4%	3	0.07	0	0	1	0.01	0/1	0		
nspp16	29280	561657	4065	524814	484.4	4265.7	4065	524814	484.9	+0.00	4244.1	1	3.65	Ō	0	1	2.26	0/1	0		
nzzv11	10240	9499	6719	6642	20.4	259.9	6537	6333	26.2	+1.10	307.8	79	1.07	194	Ő	1	0.01	0/1	õ		
	1 202.0	5.55	0.15	00.2	-0.7				20.2	1 2.20	551.0	. ,	2.01		5	-	0.01	5/1	•		

Instance	Orig Vars	inal Conss	Vars		resolving PTime	STime	Vars		nced Pre	solving LP Δ%	STime		omcol - Time	+ Stuffii Fixed		Calls	Time	Compone solv/total		DelCon
															1			,		
mzzv42z	11717	10460	7728	7445	22.8	197.5	7446	7300	23.9	+0.00	225.7	84	1.22	162	0	1	0.03	1/2	88	
n3div36	22120	4484	22120	4453	1.3	9.8%	20602	4453	2.0	+0.00	9.3%	2	0.08	1518	0	1	0.04	0/1	0	
n3seq24	119856	6044	119856	5950	11.7	10.4%	119856	5950	12.8	+0.00	10.4%	1	0.72	0	0	1	0.46	0/1	0	
14-3	3596	1236	3360	996	0.1	775.8	3100	976	0.1	+20.90	754.5	4	0.02	230	0	1	0.01	5/6	13	
neos-1109824	1520	28979	1520	9979	0.7	189.4	1520	9979	0.9	+0.00	189.4	1	0.01	0	0	1	0.00	0/1	0	
1eos-1337307	2840	5687	2840	2023	1.1	0.0%	2840	2023	1.2	+0.00	0.0%	2	0.14	0	0	1	0.01	0/1	0	
1eos-1396125	1161	1494	1158	1491	0.1	1486.1	1158	1491	0.1	+0.00	1479.1	1	0.00	0	0	1	0.00	0/1	0	
neos13	1827	20852	1827	17320	1.4	32.3%	1827	17320	1.4	+0.00	32.3%	1	0.12	0	0	1	0.01	0/1	0	
1eos-1601936	4446	3131	3920	3105	0.3	33.3%	3920	3105	0.3	+0.00	33.3%	1	0.02	0	0	1	0.01	0/1	0	
neos18	3312	11402	758	3290	0.1	30.7	758	3290	0.2	+0.00	31.0	1	0.01	0	0	1	0.00	0/1	0	
neos-476283	11915	10015	11843	9604	18.5	256.5	11843	9604	18.9	+0.00	255.0	1	0.50	0	0	1	0.42	0/1	0	
neos-686190	3660	3664	3660	3658	0.1	80.8	3660	3658	0.1	+0.00	79.6	1	0.00	0	0	1	0.00	0/1	0	
neos-849702	1737	1041	1692	987	0.1	448.8	1692	987	0.1	+0.00	445.4	1	0.01	0	0	1	0.00	0/1	0	
neos-916792	1474	1909	1361	1408	0.6	417.3	1361	1408	0.7	+0.00	416.4	1	0.02	0	0	1	0.02	0/1	0	
neos-934278	23123	11495	8121	8123	0.8	4.0%	8121	8123	0.7	+0.00	4.0%	1	0.01	0	0	1	0.00	0/1	0	
net12	14115	14021	12523	12767	3.6	4496.2	12523	12767	4.1	+0.00	4481.6	20	0.54	Ő	0	1	0.01	0/1	Õ	
netdiversion	129180	119589	128968	99483	16.2	6162.8	128968	99483	16.1	+0.00	6124.6	1	0.12	Ő	0	1	0.12	0/1	Ő	
newdano	505	576	449	520	0.0	6364.0	449	520	0.0	+0.00	6306.8	1	0.00	0	0	1	0.00	0/1	0	
noswot	128	182	120	171	0.0	171.3	120	171	0.0	+0.00	171.2	2	0.00	0	0	1	0.00	0/1	0	
151208400	2883	4289	2596	1981	0.0	1611.0	2596	1981	0.0	+0.00 +0.00	1624.2	1	0.00	0	0	1	0.00	0/1	0	
				3090				3090						0	0	1	0.01	/	0	
ns1688347	2685	4191	1460		5.5	719.1	1460		5.5	+0.00	720.8	25	0.20					0/1	-	
1s1758913	17956	624166	17824	615190	24.4	527.6%	17824	615190	24.7	+0.00	527.6%	1	0.26	0	0	1	0.13	0/1	0	
ns1766074	100	182	100	110	0.0	793.5	100	110	0.0	+0.00	785.3	1	0.00	0	0	1	0.00	0/1	0	
ns1830653	1629	2932	673	1406	0.6	871.6	673	1406	0.6	+0.00	868.6	2	0.00	0	0	1	0.01	0/1	0	
nsrand-ipx	6621	735	6600	535	0.7	3.3%	3798	535	1.1	+0.00	3.2%	2	0.06	2802	0	1	0.01	0/1	0	
1w04	87482	36	87454	35	3.8	38.2	46143	35	8.3	+0.00	31.0	2	5.16	41311	0	1	0.06	0/1	0	
opm2-z7-s2	2023	31798	1896	26691	3.2	1291.1	1896	26691	3.1	+0.00	1285.5	1	0.01	0	0	1	0.01	0/1	0	
opt1217	769	64	759	64	0.0	0.9	759	64	0.0	+0.00	1.0	1	0.00	0	0	1	0.01	0/1	0	
0033	33	16	26	12	0.0	0.0	26	12	0.0	+0.00	0.0	1	0.00	0	0	1	0.00	0/1	0	
0201	201	133	195	107	0.0	1.3	183	107	0.0	+0.42	1.6	2	0.00	12	0	1	0.00	0/1	0	
0282	282	241	200	305	0.0	0.7	200	305	0.0	+0.00	0.7	1	0.00	0	0	1	0.01	0/1	0	
0548	548	176	388	239	0.0	0.3	362	209	0.0	+0.00	0.3	2	0.00	3	0	1	0.00	0/1	0	
o2756	2756	755	2153	1466	0.2	1.5	2067	1416	0.3	+1.41	1.5	3	0.03	33	0	1	0.00	0/1	0	
og5_34	2600	225	2600	225	0.1	1374.0	2600	225	0.1	+0.00	1377.8	1	0.00	0	0	1	0.00	0/1	0	
pigeon-10	490	931	390	525	0.0	11.1%	390	525	0.0	+0.00	11.1%	1	0.00	0	0	1	0.00	0/1	0	
ok1	86	45	86	45	0.0	56.5	86	45	0.0	+0.00	56.3	1	0.00	0	0	1	0.00	0/1	Ō	
e80qc	240	136	234	133	0.0	1.9	234	133	0.0	+0.00	1.5	1	0.00	Ő	0	1	0.00	0/1	Õ	
p08aCUTS	240	246	237	243	0.0	1.3	237	243	0.0	+0.00	1.5	1	0.00	0 0	0	1	0.00	0/1	Ő	
protfold	1835	2112	1835	243	0.0	inf%	1835	243	0.0	+0.00 $+0.00$	inf%	1	0.00	0	0	1	0.00	0/1	0	
w-myciel4	1055	8164	1013	4180	0.1	5671.5	1013	4180	0.1	+0.00 +0.00	5665.0	2	0.01	0	0	1	0.00	0/1	0	
· · · ·	840	1192	840	1192	0.7	70.1	840	1192	0.0	+0.00 $+0.00$	69.9	1	0.01	0	0	1	0.00	0/1	0	
qiu																-		,	-	
net1	1541	503	1417	364	0.1	5.5	1417	364	0.1	+0.00	5.7	1	0.00	0	0	1	0.00	0/1	0	
net1_o	1541	456	1330	245	0.0	3.1	1330	245	0.0	+0.00	3.1	1	0.00	0	0	1	0.00	0/1	0	
ail507	63019	509	62997	473	1.4	1797.3	20698	441	2.7	+0.00	363.4	5	1.36	42288	0	1	0.02	0/1	0	
an16×16	512	288	512	288	0.0	300.1	512	288	0.0	+0.00	299.8	1	0.00	0	0	1	0.00	0/1	0	

Instance reblock67 rd-rplusc-21 rentacar rgn rmatr100-p10 rmatr100-p5 rmine6 rocll-4-11	Vars 670 622 9557 180 7359 8784 1096	Conss 2523 125899 6803 24 7260	Vars 627 522 3105 175	Conss 2271 25272 1325	PTime 0.8 36.1	STime 372.1	Vars   627		PTime	LP $\Delta\%$	STime	Calls	Time	Fixed	Stuff	Calls	Time	solv/total	Fixed	DelConse
rd-rplusc-21 rentacar rgn rmatr100-p10 rmatr100-p5 rmine6	622 9557 180 7359 8784 1096	125899 6803 24 7260	522 3105	25272			627													
rentacar rgn rmatr100-p10 rmatr100-p5 rmine6	9557 180 7359 8784 1096	6803 24 7260	3105		36.1			2271	0.8	+0.00	367.3	3	0.00	0	0	1	0.00	0/1	0	
rgn rmatr100-p10 rmatr100-p5 rmine6	180 7359 8784 1096	24 7260		1325		171k%	522	25272	36.5	+0.00	171k%	4	0.12	0	0	1	0.02	0/1	0	(
rmatr100-p10 rmatr100-p5 rmine6	7359 8784 1096	7260	175		0.3	1.9	3081	1303	0.3	+0.00	2.1	5	0.03	3	0	1	0.01	2/3	23	2
rmatr100-p5 rmine6	8784 1096			24	0.0	0.2	175	24	0.0	+0.00	0.2	1	0.00	0	0	1	0.00	0/1	0	(
rmine6	1096	0605	7359	7260	0.9	142.6	7359	7260	0.8	+0.00	141.8	2	0.02	0	0	1	0.00	0/1	0	(
		8685	8784	8685	1.0	292.3	8784	8685	0.9	+0.00	292.0	2	0.00	0	0	1	0.00	0/1	0	(
rocll-4-11		7078	1084	7066	0.9	2563.6	1084	7066	0.9	+0.00	2573.9	1	0.00	0	0	1	0.01	0/1	0	(
	9234	21738	1266	3449	5.9	438.1	1266	3449	5.8	+0.00	434.6	20	0.10	0	0	1	0.00	0/1	0	(
rococoC10-001000	3117	1293	2442	576	0.1	1.6%	2442	576	0.1	+0.00	1.7%	1	0.00	0	0	1	0.01	0/1	0	(
roll3000	1166	2295	832	1219	0.5	1.2%	832	1219	0.5	+0.00	1.2%	2	0.01	0	0	1	0.00	0/1	0	(
rout	556	291	555	290	0.1	35.7	555	290	0.1	+0.00	35.7	1	0.00	0	0	1	0.00	0/1	0	(
satellites1-25	9013	5996	7091	4158	9.2	4038.7	7102	4160	9.5	+0.00	1515.6	18	0.23	220	0	1	0.00	0/1	0	(
set1ch	712	492	646	426	0.0	0.8	646	426	0.0	+0.00	1.1	1	0.00	0	0	1	0.00	0/1	0	(
seymour	1372	4944	1140	4656	0.1	2.2%	924	4446	0.4	+0.00	1.9%	5	0.01	190	0	1	0.01	0/1	0	(
sp97ar	14101	1761	14099	1637	0.9	7.3%	14067	1636	1.4	-0.03	6.9%	3	0.15	31	0	1	0.05	0/1	0	(
sp98ic	10894	825	10894	797	0.8	2.5%	10877	797	1.2	+0.00	2.0%	2	0.12	17	0	1	0.05	0/1	0	(
sp98ir	1680	1531	1557	1375	1.0	122.7	1557	1375	0.9	+0.00	123.6	1	0.01	0	0	1	0.01	0/1	0	(
stein27	27	118	27	118	0.0	1.1	27	118	0.0	+0.00	1.2	1	0.00	0	0	1	0.01	0/1	0	(
stein45	45	331	45	331	0.0	14.4	45	331	0.0	+0.00	14.1	1	0.00	0	0	1	0.00	0/1	0	(
stp3d	204880	159488	136241	96985	32.6	inf%	136241	96985	32.9	+0.00	inf%	4	0.67	0	0	1	0.14	0/1	0	(
swath	6805	884	6320	482	0.1	15.6%	6260	482	0.2	+0.00	22.1%	2	0.02	60	0	1	0.01	0/1	0	(
t1717	73885	551	67716	551	0.9	41.2%	16102	551	1.2	+0.00	38.5%	2	0.27	51614	0	1	0.01	0/1	0	(
tanglegram1	34759	68342	34759	68342	0.7	907.7	34099	67614	0.8	+0.00	683.0	2	0.08	0	0	1	0.07	137/138	660	728
tanglegram2	4714	8980	4714	8980	0.1	8.3	4417	8538	0.2	+0.00	6.9	2	0.02	0	0	1	0.04	36/37	297	442
timtab1	397	171	201	166	0.0	449.4	201	166	0.0	+0.00	446.4	2	0.00	0	0	1	0.00	0/1	0	(
timtab2	675	294	341	289	0.0	46.8%	341	289	0.0	+0.00	46.8%	2	0.00	0	0	1	0.00	0/1	0	(
tr12-30	1080	750	1040	722	0.1	1100.8	1040	722	0.1	+0.00	1103.2	1	0.00	0	0	1	0.00	0/1	0	(
triptim1	30055	15706	25446	15574	10.2	2945.4	25446	15574	10.1	+0.00	2944.6	3	0.15	0	0	1	0.05	0/1	0	(
unitcal_7	25755	48939	20297	38656	15.3	2412.0	20297	38656	16.1	+0.00	2426.8	27	0.70	0	0	1	0.02	0/1	0	(
vpm1	378	234	182	129	0.0	0.0	182	129	0.0	+0.00	0.0	1	0.00	0	0	1	0.00	0/1	0	(
vpm2	378	234	181	128	0.0	1.1	181	128	0.0	+0.00	1.0	3	0.00	0	0	1	0.00	0/1	0	(
vpphard zib54-UUE	51471 5150	47280 1809	27488 5069	23418 1761	2.1 0.1	<i>inf%</i> 1997.4	27488 5069	23418 1761	2.1 0.1	$^{+0.00}_{+0.00}$	inf% 2002.7	1	0.03 0.01	0	0 0	1	0.04	0/1 0/1	0	
21034-00E	00110	1009	5009	1/01	0.1	1997.4	0009	1/01	0.1	+0.00	2002.7	1	0.01	0	0	1	0.00	0/1	0	
average (168) solved (of 168)	100%	100%	83.33%	82.69%	0.17	334.9 124	80.04%	81.65%	0.19	+5.54	317.1 125	5.9	0.02	2.60%	0.03%	1.0	0.01	1.1/2.1	0.20%	0.17%
all opt (124)	100%	100%	83.38%	83.49%	0.12	107.3	80.68%	82.76%	0.14	+0.20	101.7	6.5	0.02	2.37%	0.05%	1.0	0.00	1.5/2.5	0.25%	0.22%
applied (39)	100%	100%			0.42	299.4		78.43%	0.63	+23.85	235.9	17.3			0.14%	1.0	0.01	4.7/5.7		0.75%
not applied (129)	100%		83.53%		0.13		83.53%		0.03	+0.00	346.6	2.5	0.01	0.00%		1.0	0.00	0.0/1.0		0.00%

Table 3. Detailed computational results on the MMM set