

Konrad-Zuse-Zentrum für Informationstechnik Berlin

Takustraße 7 D-14195 Berlin-Dahlem Germany

THORSTEN KOCH TED RALPHS¹ YUJI SHINANO

What could a million cores do to solve Integer Programs?

 $^{^{1}}$ Lehigh University, Bethlehem, PA 18045 USA

Herausgegeben vom Konrad-Zuse-Zentrum für Informationstechnik Berlin Takustraße 7 D-14195 Berlin-Dahlem

Telefon: 030-84185-0Telefax: 030-84185-125

e-mail: bibliothek@zib.de URL: http://www.zib.de

 $\begin{array}{l} {\rm ZIB\text{-}Report~(Print)~ISSN~1438\text{-}0064} \\ {\rm ZIB\text{-}Report~(Internet)~ISSN~2192\text{-}7782} \end{array}$

What could a million cores do to solve Integer Programs?

Thorsten Koch, Ted Ralphs, and Yuji Shinano November 1, 2011

Abstract

Given the steady increase in cores per CPU, it is only a matter of time until supercomputers will have a million or more cores. In this article, we investigate the opportunities and challenges that will arise when trying to utilize this vast computing power to solve a single integer linear optimization problem. We also raise the question of whether best practices in sequential solution of ILPs will be effective in massively parallel environments.

1 Introduction

Prediction is very oh ha difficult, especially about the future.

Niels Bohr

Until about 2006, one could rely on the fact that advances in solver algorithms over time would be augmented by inevitable increases in the speed of the computing cores of central processing units (CPUs). This phenomena led to two decades of impressive advances in solvers for linear and integer optimization problems [9, 22]. Since then, the single-thread performance of processors has increased only moderately, mainly due to improvements in CPUs such as better instruction processing and larger memory caches. The raw clock speed of general purpose CPUs has stayed more or less constant, topping out at 5 GHz with the IBM Power6 CPU. The increases in clock speed that occurred so reliably for decades have now been replaced by similar increases in the number of processing cores per CPU. Figure 1 summarizes CPU development since 1985. Currently, CPUs with 12 cores are available from AMD and Intel is planning to release specialized CPUs with 50 cores for high-performance computing next year.

Not surprisingly, current trends in supercomputing also involve the use of ever increasing numbers of computing cores to achieve increases in overall computing power. Today, the ten fastest machines in the world (as measured by the Linpack benchmark) have 180,000 cores on average and it is likely that a million cores will be available soon. While increased clock speeds contribute directly to increases in the performance of a solver over time, it is not as clear whether increases in the number of processing cores will be equally beneficial. The natural question that arises is whether and how we can harness such vast computing power to solve difficult optimization problems. In what follows, we address this question with respect to integer linear optimization problems (ILPs), but the discussion applies similarly to solution of a wide range of problem classes for which enumeration algorithms are generally employed.

Why is it important to think now about what we can do with a million cores? After all, such systems are not yet available and may even seem fanciful by today's standards. We see several reasons to consider this question. First, we argue below

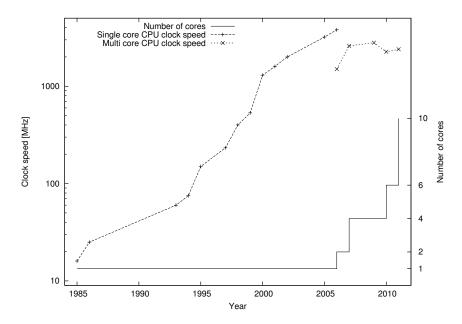


Figure 1: Clock speed and number of cores for Intel processors from the 80386DX in 1985 to the Westmere-EX in 2011

that it is not unreasonable to expect million core systems in the relatively near future. As it is generally the case that the power of a supercomputer today will become available in a desktop system within a few years, we may see such computing power on the desktop within a decade. Even if this were not to come to pass, there are important applications, e.g., infrastructure planning for power, water, and gas networks, where the question is not whether we can solve the associated models at a reasonable cost with current desktop computing technology, but rather whether we can solve them by any means at our disposal.

No matter what the specifics of future computing platforms turn out to be, it is clear that parallel algorithms able to run effectively in massively parallel environments will have to be developed if we expect to continue to see advances in the size and difficulty of ILPs we can solve. It is therefore important to question what will be different in such an environment. Do the assumptions we normally make about the way an ILP should best be solved hold in this environment? It is very likely that this is not the case. We therefore endeavor to undertake this thought experiment as a means to examine what long-held beliefs we might have to abandon in order to achieve efficiency in massively parallel computing environments.

It should be emphasized that what follows is highly speculative and should be viewed with appropriate skepticism. In order to answer the question posed in the title, we make assumptions about the future of both computing and optimization technologies based on our best current understanding of the trends. Performance numbers given in the paper are based on a few preliminary experiments that the authors believe are useful to explain certain trends. These experiments should, however, be questioned, reproduced, and extended before drawing further conclusions.

With respect to solution technologies, we assume that solvers for ILPs will continue to be enumeration based, i.e., will explore a search tree via a traditional LP-based branch-and-bound (B&B) algorithm, though we also emphasize that such algorithms may not be the eventual winners and creative thinking about alternatives is needed. We assume these future algorithms will derive bounds on subproblems by solving relaxations of the original ILP that are (continuous) linear optimization problems

(LPs) obtained by dropping the integrality requirements on the variables. We also assume these relaxations will be augmented by dynamically generated valid inequalities (see, e.g., [33, 1] for details regarding general ILP solving and [35, 32, 3, 28] for distributed memory solution techniques).

With respect to computing technologies, we assume that the trends observed in the last five years will continue. For the purposes of describing a future million-core system, the word *core* will be used to denote the part of a CPU that executes single sequences of instructions and the word thread to denote a sequential program consisting of such a set of instructions. A parallel program will be taken to consist of a set of threads executing simultaneously either (1) on multiple cores of the same CPU, (2) on multiple cores of different CPUs sharing a memory space (shared memory execution), or (3) on multiple cores of different CPUs that may or may not share memory (distributed memory execution). We assume that each core executes a single thread, so that there are never more threads than cores (though there might be more cores than threads). For the foreseeable future, we assume that computers having a million cores will necessarily use distributed memory with the overall system consisting of clusters of processing elements (PE). We define a PE loosely as one shared memory node within this distributed system. One PE might have one or more CPUs, with each CPU having several cores. More details on what such a system might look like are given in Section 3.

2 Solvability of ILPs

Before we address the question of which ILPs might be tackled effectively in parallel with multiple cores, we first examine the reasons why ILPs cannot be solved by today's solvers (see also [10]).

- 1. Genuine weak formulation. An example of this phenomena is the modeling Sudoku with integer variables [21]. Such weak models arise due to "improper" modeling on the part of the user. In some such cases, the solver may actually be capable of automatically reformulating, but often, an improved starting formulation is necessary to overcome this difficulty.
- 2. Weak or difficult-to-improve dual bounds. A typical reason for this behavior is the existence of symmetry in the solution space [6, 25]. Here again, improving the formulation is the method of choice. Unfortunately, there are cases in which no better formulation is known. Note that just because a model produces poor dual bounds does not mean the optimal solution will be difficult to find. In many cases, the optimal solution can be easily produced—it is proving optimality that is difficult (see Section 6.1).
- 3. Poor numerical conditioning. Typically, this must be addressed with either an improved model or a more robust solution technique. For instance, one might use a so-called "exact" solver employing rational arithmetic [13]. An easier-to-implement alternative would be to use additional branching to increase precision at the expense of increasing the size of the search tree (see item 6). It is also possible to improve the situation with hardware by the use of quad-precision floating point arithmetic, but this will also increase the computational burden (see item 5).
- 4. **Difficult-to-find primal solutions**. Since more B&B nodes can be evaluated per second and more heuristics can be run, we anticipate that more cores are likely to be helpful in this case. Nevertheless, there is some empirical evidence that failure to find the primal solution is seldom the reason for not

being able to solve an ILP. As in the case of poor dual bounds, finding the "optimal" dual bound may still be easy in this case (see Section 6.1).

- 5. Long node processing times. Typically, this situation arises either because solving the initial LP is difficult or because reoptimization is not efficient. It may also arise due to excessive time spent generating valid inequalities or an excessive number of inequalities generated. In the absence of a better way to solve the linear relaxations, we argue that this can be resolved by using more cores.
- 6. Large enumeration trees. Any of the above phenomena could contribute to the generation of large enumeration trees that would simply take too long to explore sequentially. In such cases, the ability to evaluate more B&B nodes clearly helps.
- 7. Model is too big. If there is not enough memory to solve the LP relaxation of the model on a single PE, solution is impossible with most modern solvers. We investigate whether a distributed computing approach can overcome this challenge in Section 7.

In this paper, we focus on showing how using more cores may help for items 5, 6, and 7 above.

3 A Million Core System

As we briefly discussed in Section 1, we expect future systems to be composed, loosely speaking, of clusters of PEs. Table 1 shows the top ten systems of the June 2011 Top500 list¹, all of which fit this description of a supercomputer. If we assume the availability of 32 core CPUs in the near future and further assume four CPUs per PE, then each PE will have about 128 cores with a single shared memory space. A cluster consisting of 8,000 of these PEs would have a million cores. Comparing these numbers to the current number one supercomputer, the "K computer," which has eight cores per CPU, four CPUs per PE, and 17,136 PEs, it is easy to argue that once 32 core CPUs are available, systems with one million cores will quickly become standard in supercomputing.

3.1 Architecture

We envision two basic alternatives when it comes to the design of tomorrow's supercomputers. The first is specialty machines like IBM's BlueGene and the second is large aggregations of "commodity" PCs. For specialty machines, the number of cores per PE will likely be much higher than what was described above, while the memory per core will be lower. Such machines will also likely have extremely fast interconnect and thus low latency. For aggregations of PCs, one might expect something more like 64 cores per PE, in which case one would need about 16,000 PEs to get a million cores. These details do not change the broad conclusions drawn in the following substantially.

The K-computer has 2 GB per core, while contemporary PCs have anywhere from 2–16 GB per core. Assuming 4 GB per core for the million core machine, we would need 512 GB per PE, resulting in four petabytes of memory for the machine in total. It seems reasonable to further assume that, in comparison to today's computers:

• the total memory of the system will increase;

¹www.top500.org

Table 1: Top500 list as of June 2011

		Build	Total	CPU		Cores
#	Computer	Year	Cores	Family	GHz	per CPU
1	K computer	2011	548,352	Sparc	2,00	8
2	NUDT TH MPP	2010	186,368	EM64T	2,93	6
3	Cray XT5-HE	2009	224,162	$x86_64$	2,60	6
4	Dawning TC3600 Blade	2010	120,640	EM64T	2,66	6
5	HP ProLiant SL390s	2010	$73,\!278$	EM64T	2,93	6
6	Cray XE6	2011	$142,\!272$	$x86_{-}64$	2,40	8
7	SGI Altix ICE 8200EX/8400EX	2011	111,104	EM64T	3,00	4
8	Cray XE6	2010	$153,\!408$	$x86_{-}64$	$2,\!10$	12
9	Bullx super-node S6010/S6030	2010	138,368	EM64T	$2,\!26$	8
10	BladeCenter QS22/LS21 Cluster	2009	$122,\!400$	Power	3,20	9

- the memory per PE will also increase; but
- the memory per core will decrease.

We note that with such a system, reliability becomes a serious issue. It is to be expected that faults which might be considered very rare today will occur with regularity. According to [31], memory errors are correlated with the number of memory modules installed, but not to the number of bits. Nevertheless, the authors write that "Uncorrectable errors on 0.22% per DIMM per year make a crash-tolerant application layer indispensable for large-scale server farms." In [29], the authors cite failure rates of 1-2% in the first year and much higher in subsequent years for disk drives in a large population. At these failures rates, one might expect multiple drive failures per day in a million core system. Other subsystems, such as power supplies and motherboards, would also be subject to failure. We discuss approaches to dealing with such failures in Section 6.2.

4 Benchmarking

An important question that must be addressed in order to perform meaningful experiments with large parallel systems is how to do benchmarking. Even in determining a proper experimental set-up, there are a number of challenges to be faced, as we detail below.

4.1 Measures of Performance

Generally speaking, the question to be answered with respect to a parallel algorithm running on a given parallel system is whether it "scales," i.e., is able to take advantage of increased resources such as cores and memory. The most commonly used measure of scalability is the efficiency, which is an intuitive and simple measure that focuses on the effect of adding of more cores, assumed to be the bottleneck resource for most computations. The efficiency of a parallel program running on N threads is computed as

$$E_N := (T_0/T_N)/N,$$

with T_0 being the sequential running time and T_N being the parallel running time with N threads. Generally speaking, the efficiency attempts to measure the fraction of work done by the parallel algorithm that could be considered "useful." An

algorithm that scales perfectly on a given system would have an efficiency of $E_N = 1$ for all N. A related measure is the *speed-up*, which is simply

$$S_N := NE_N.$$

Reasons for a loss of efficiency as the number of threads is increased can generally be grouped into the following categories.

- Communication overhead: Time spent sending and receiving information, including time spent inserting information into the send buffer and reading it from the receive buffer.
- Idle time (ramp-up/ramp-down): Time spent waiting for initial tasks to be allocated or waiting for termination at the end of the algorithm. The ramp-up phase includes inherently sequential parts of the algorithm, such as time spent reading in the problem, processing the root node, etc., but also the time until enough B&B nodes are created to utilize all available cores.
- Idle time (latency/contention): Time spent waiting for access to information necessary to continue the computation. This can include time waiting to access local memory due to contention with other threads or time spent waiting for a response from a remote thread either due to inherent latency or because the remote thread is performing other tasks and cannot respond.
- Performance of redundant work: Time spent performing work (other than communication overhead) that would not have been performed in the sequential algorithm. This includes the evaluation of nodes that would not have been evaluated with fewer threads.

The degree to which we can control/limit the impact of these sources of overhead determines the efficiency of the algorithm. Note that as long as the size of the tree stays more or less constant, the number of nodes processed per second per thread can be used as a proxy for efficiency. We refer to this measure in our analysis below. Although efficiency is a commonly quoted measure of performance, we must point out that it is not ideal for a number of reasons. First, it assumes the use of a fixed test set on which the algorithm can be run to completion on a single thread. For a million core system, we do not expect problems that can be solved in a reasonable amount of sequential computing time to be of much interest. It is of course possible to measure efficiency with respect to a different baseline number of threads, but even this may not be practical with a million core system where running times may be limited. In [24], a measure of scalability called the iso-efficiency function is introduced that measures the rate at which the problem size has to be increased with respect to the number of processors in order to maintain a fixed efficiency. However, since size does not correlate well with difficulty in the case of ILPs, choosing a test set would become even more problematic. A final difficulty with efficiency as a measure is that it only takes into account increases in the number of cores, whereas increases in memory may be equally important. We argue in Section 7 that memory may soon become more of a bottleneck resource than cores. More effort is needed to develop coherent performance measures for this type of computation.

4.2 Sources of Variability

Unfortunately, even with the use of sensible measures of performance, rigorous experimentation on the scale we are proposing here is still extremely difficult due to the high variability experienced in execution of the solver, even when running on the same platform and solving the same problem. There are two main reasons

for this variability: (1) lack of consistency in running times of single threads due to hardware effects and (2) lack of determinism in the order of execution of instructions with multiple threads. We examine each of these below.

4.3 Variance in Running Times

In trying to improve the performance of a single CPU without increasing the clock speed, chip manufacturers have introduced some techniques that make it inherently difficult to measure performance consistently.

To begin with, all current multi-CPU systems employ cache coherent non uniform memory access (ccNUMA), which means that depending on where the specific memory to be accessed is located, the access time might vary by up to a factor of two. Because memory allocation may be different from one run to another, running times may vary due to these effects.

In addition, the latest generation of Intel CPUs employs a so-called *TurboBoost* functionality by which each CPU has an energy (or heat) budget. If this is not fully utilized, e.g., because some of the cores are idle, the clock speed of the working cores may be dynamically increased. This means that starting a second thread might decrease the clock speed of the first thread.

Finally, in addition to the physical computing cores, each CPU might have a number of logical cores through the use of a technique called *Hyper Threading* (HT) or *Simultaneous Multi Threading* (SMT). Typically, there are two (Intel Xenon), four (IBM Power7), or even eight (Sun T2) logical cores per physical core. Since these logical cores compete for the physical resources of the CPU, the total computing power depends very much on the load of the cores. For this investigation, both TurboBoost and Hyperthreading were switched off when available.

4.4 Nondeterministic Execution

For a single-threaded computer program, one would expect execution to be deterministic, i.e., two executions of a program in identical environments should be identical. However, this is not necessarily the case for a parallel program in a multi-threaded or distributed-memory environment. When a parallel program's execution is not deterministic, performance measurement becomes difficult and must be done by sampling over multiple runs. For the foreseeable future, this will be too expensive on a million core system. Furthermore, debugging also becomes complex, as there is no guarantee that a bug will appear at the same stage of the program when run again.

It is possible to ensure deterministic behavior of a program by forcing all communication between the threads to happen at predefined points in the execution. However, this leads to increased idle time during the run and degrades performance. Depending on the size of the system and the variation in processing speed of the nodes, an extreme loss of efficiency is possible. On a system as described above, it may be extremely difficult to achieve an identical environment for two runs. Assuming 8,000 PEs, there will be differences due to errors or genuine differences in hardware configuration of different PEs. As will be shown in the next section, the performance of current solvers can change dramatically depending on the number of threads used. All-in-all, one has to assume non-deterministic behavior of the solvers.

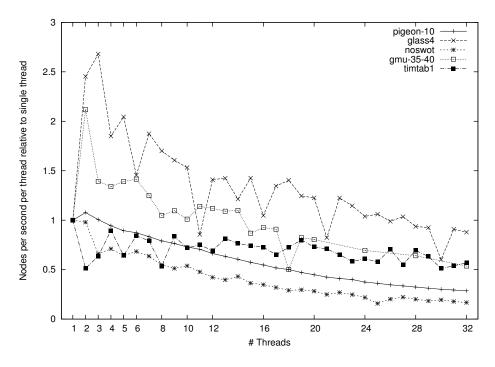


Figure 2: B&B nodes processed per thread per second

5 Solving On a Single PE

In solving an ILP on a single (shared-memory) PE, a standard multi-threaded ILP solver can be used (multi-threading is now available in most commercial solvers). Implementation is somewhat easier in this case, since the tree can be stored wholly in the memory and accessed by all threads (though contention becomes an issue as the number of threads increases). As usual, the important question is whether the solver performance scales. In [22], the average speed-up for all solvers when going from 1 to 12 threads was roughly a factor of 3. Since instances that can be solved within a few B&B-nodes generally will not scale, we examined five instances from the Large Tree subset of the MIPLIB 2010 [23], namely: glass4, gmu-35-40, noswot, pigeon-10, and timetab1. Using a 32 core Sun Galaxy 4600 equipped with eight Quad-Core AMD Opteron 8384 processors at 2,7 GHz and 512 GB RAM running Gurobi 4.5², solving these instances required between 97,223 nodes (noswot, 24 threads) and 665,106,682 nodes (gmu-35-40, eight threads). We can therefore assume there is ample opportunity to parallelize the processing of the B&B tree. Gurobi was used as a solver for this test because it was designed from scratch to utilize multi-core architectures. We assume therefore that its performance would be representative of the state of the art. All times given in the pictures include the time for reading the instance, preprocessing, and solving the root node, though the total time for these tasks was in all cases much less than one percent of the total running time.

Figure 2 depicts the number of B&B nodes processed by the solver per thread per second. It is not surprising that noswot exhibits the largest decrease in this measure as the number of threads in increased, as solving noswot requires both the smallest number of B&B nodes and the smallest processing time per node. Accordingly, due to memory contention, the time required to update central data structures is likely slowing the solver down. The performance of pigeon-10 is perhaps nearest to what

²www.gurobi.com

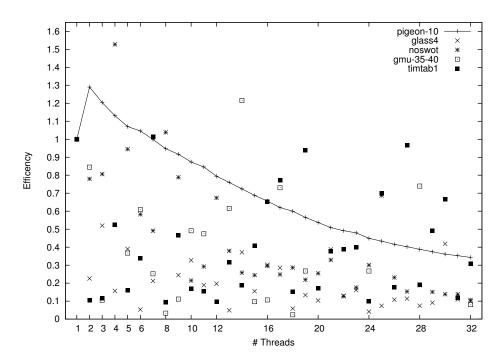


Figure 3: Solver efficiency by number of threads used

one would expect, while the reason for the increase in performance for gmu-35-40 and glass4 when going from one to two threads is difficult to discern. The latter may be due to changes to the internal settings in the multi-threaded case, e.g., a higher tendency to dive or a reduced number of heuristic calls per thread. It could also be due to differences in memory allocation and better use of cache with multiple threads. In any case, we observe that with respect to this measure, the scalability properties of these instances look rather promising—the measure is nearly constant for glass4, and at least acceptable for gmu-35-40, pigeon-10 and timtab1.

Next, we investigate how this translates into parallel efficiency. A snapshot of typical real-world behavior is shown in Figure 3. Here, the behavior of pigeon-10 is more or less what one would expect, while the achieved efficiency of the other instances looks more random and is usually poorer than hoped. When employing 32 threads, the best of these achieves an efficiency of 0.3, while the typical is more like 0.1. Worse than this, it is difficult to predict what the efficiency will be ahead of time. A partial explanation for this can be seen in Figure 4 (note the logarithmic scale of the y-axis). With the exception of pigeon-10, the number of nodes needed to solve an instance varies substantially with different numbers of threads and is often higher than in the sequential case. Especially for glass4 and gmu-35-40, the number of nodes needed can be as much as 30 times higher than in the sequential case. Even with no decrease in the number of nodes evaluated per second per thread, this increase in the total number of nodes evaluated is enough to substantially reduce efficiency.

We conclude that scaling to higher numbers of threads seems possible for those instances for which many B&B nodes must be evaluated, provided we can ensure that the number of nodes needed is not generally much higher than in the sequential case.

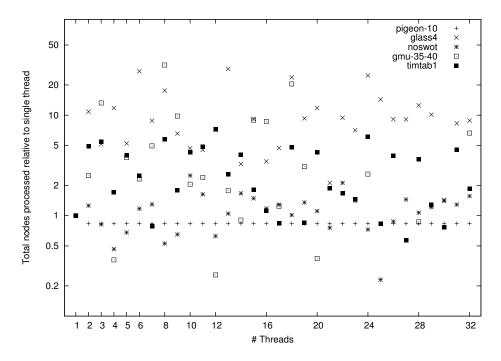


Figure 4: Total number of B&B nodes processed by number of threads

Table 2: Instances from MIPLIB2010 used as examples

Case		Name	Rows	Columns	Nonzeros	Status
(5)	Slow LPs	stp3d	159,488	204,880	662,128	solved
(6)	Large tree	reblock354	19,906	3,540	52,901	solved
(7)	Big	hawaii10-130	$1,\!388,\!052$	$685,\!130$	183,263,061	unsolved
(7)	Big	zib01	5887041	$12,\!471,\!400$	$49,\!877,\!768$	unsolved

6 Solving On Many PEs

We now move to the question of whether we can effectively utilize several thousand PEs to solve one ILP. To get a feel for the answer to that question, we performed preliminary experiments with the Ubiquitity Generator (UG) Framework [32] employing SCIP[1] as an ILP solver and using CPLEX 12³ to solve the LP relaxations. UG[] consists of a supervisor/worker load coordinator system capable of maintaining the trunk of a B&B tree and distributing the solution of an ILP over 8,000 PEs by use of the MPI communication protocol. Note that the variation in performance is higher in a distributed environment and singular results sometimes have rather complex explanations.

Four instances from MIPLIB 2010 will be used as examples in this and the next chapter. Table 2 shows some statistics about these instances. The number in the Column labeled *Case* corresponds to the list of reasons for failing to solve an ILP given in Section 2.

³www.cplex.com

Table 3:	Solving	times for	stp3d	on	the	HLRN-II	ICE2	$\operatorname{complex}$	using	${\it distributed}$
memory										

Cores	4096	7168
Wall clock time [h]	42.32	30.68
Total CPU time [years] Total Idle time [years] Total Root time[years] Nodes processed	19.79 0.80 6.85 9,779,864	25.08 1.82 8.49 10,328,113

6.1 Preliminary Results

Using UG[SCIP/CPLEX/MPI], the optimal solution to reblock354 from MIPLIB 2010 was computed. 41,918,266,856 B&B nodes had to be processed. This took about 36 CPU years, delivered in less than one week of real time on 2,000 cores of the HLRN-II SGI Altix ICE 8200 Plus (ICE2) supercomputer, which consists of 960 Infiniband connected nodes with double quad-core Intel Xeon X5570 processors at 2.93 GHz with 48 GB memory each.

In the same way, it was possible to solve stp3d, introduced in MIPLIB 2003 [2], for the first time. Table 3 lists the solution times comparing the use of 4,096 and 7,168 cores. stp3d clearly falls into category 5 of "hard-to-solve LPs" from the list given in Section 2, as can be seen from the rather low number of nodes. Using UG[SCIP/CPLEX/MPI], an efficiency of 0.79 was achieved when scaling from 4,096 to 7,168 cores, even though the parameter settings proved to be suboptimal.

It should be noted that for the stp3d run, the optimal solution was given as input. However, this appears to have much less influence on the solution time than one might think. In fact, there are astonishingly many cases in which having the optimal solution from the start actually leads to an increased solution time. The important point to note is that once the optimal solution is found, the remaining execution of the algorithm basically becomes an exercise in high-throughput computing, as the order of the processing of the nodes does not matter (much) anymore.

Table 4 list those instances from the MIPLIB 2010 benchmark set which were solved by SCIP 2.0.1, but needed more than 10,000 B&B nodes. As can be seen in the table, in all cases considered, SCIP found the optimal primal solution before the dual bound reached the optimal value. For most instances, the optimal solution was found before even half of the nodes were enumerated.

6.2 Challenges

There are a number of difficulties with a distributed solution approach and we outline a few of these challenges here. The biggest of these is the substantial fraction of the running time occupied by the ramp-up and ramp-down phases (see discussion in [35]). There are approaches, such as, e.g., racing ramp-up [32], to utilize idle PEs during the ramp-up phase, but so far, these approaches have not proven to be effective enough to make up for the reduction in subproblems solved per thread per second in the initial parts of the algorithm. Ramp-down is usually less critical and, as opposed to ramp-up, profits from algorithmic developments that make the tree smaller. Nevertheless, both situations typically decrease the efficiency of the scaling as the number of threads increase.

Another difficulty is that PEs can run out of memory. Using many cores, a single PE might produce an excessive number of open B&B nodes when no subtree can be fathomed. We experienced this, for example, in trying to solve dano3mip. Writing

Table 4: % number of nodes processed until first solution and optimal solution

	Total	% nodes	% nodes
Instance	nodes	at first	at optimum
mik	415149	0.0	0.0
iis-100-0-cov	103865	0.0	0.2
noswot	605006	0.0	0.4
n4-3	81505	0.0	1.6
neos-1109824	10792	0.1	1.9
qiu	14452	0.0	2.6
aflow40b	278717	0.0	4.6
$pg5_34$	257034	0.0	5.8
neos-916792	67445	0.1	14.7
dfn-gwin-UUM	14491	0.0	15.8
eil33	11129	0.0	18.7
ran16x16	344269	0.0	23.3
roll3000	593902	0.0	27.7
reblock67	139635	0.0	28.1
enlight13	622598	30.1	30.1
bienst2	89641	0.0	30.3
$binkar10_{-}1$	199430	0.0	39.2
rococoC10-001000	462506	0.0	44.5
iis-pima-cov	11113	0.0	45.9
mcsched	23111	0.0	53.5
neos-1396125	49807	9.1	55.3
mine-90-10	56177	0.0	56.5
timtab1	699973	0.0	60.5
$unitcal_{-}7$	12264	0.0	63.9
harp2	319153	0.0	79.9
rocII-4-11	27610	0.4	85.5
ns1830653	47032	3.1	85.8

node files is not feasible, as this would require writing several petabytes to disk. For the same reason, a transfer of the nodes back to the load coordinator is also not realistic. A possible solution is to switch to iterated DFS as the node selection strategy to limit the number of newly created nodes. While this will increase the number of nodes processed per second, it generally leads to a higher number of total nodes (see [1] for some details). The bottom line is that the total number of open nodes is limited (even with the increase due to parallelism), and this can be problematic.

The third problem comes from the fact that for the foreseeable future, machines with one million cores will be expensive and somewhat unreliable. This means that computing time will be limited and runs may have to be interrupted. After having run two days on a system with a million cores, one would not be willing to throw the results of the computation away. To remedy this, some way of checkpointing is necessary. However, as we pointed out previously, writing descriptions of all open nodes to disk is likely to be excessive. One solution is to write only the roots of subtrees, as stored by the load coordinator. In this case, some, but not all, work is lost. The effectiveness of this depends on the instance.

6.3 Opportunities

We have assumed thus far that the size of an instance is small enough to fit into the memory of a single PE, which limits us a priori to instances of a certain maximum size. On the other hand, we are able to process a vastly larger number of B&B nodes per second in parallel, therefore enabling us to solve instances requiring many more total nodes. In addition, we are able to manage a much larger number of open nodes than on a single PE.

The biggest challenge is to decide which instances fall into the category of ILPs for which this type of computing is appropriate. So far, it has proven difficult to estimate the number of B&B nodes that will be needed to solve an instance early in the solution process [14, 27]. It remains very unclear how many more instances could be solved if 10, 100, or 1000 times the number of nodes can be evaluated. The instances that could probably profit the most from additional node evaluations are probably those instances for which the LPs are hard to solve and the number of nodes processed per second is the limiting factor. Here, using a million cores clearly offers a viable approach.

7 Solving Bigger ILPs

An obvious question that now arises is what to do with instances that are too big to fit into one PE. If we assume that one PE is big enough to solve a single LP relaxation, the revised dual simplex algorithm is clearly the method of choice for solution of LP the relaxations. However, there are cases for which barrier or even some other alternative are more appropriate choices. One such case is when the instance is very large, perhaps even too large to solve on a single PE. In this section, we address this possibility.

7.1 Simplex Versus Barrier

The main advantages of the simplex algorithm are its very good numerical stability, its excellent warmstart capability, and the fact that it computes vertex solutions. The biggest drawback is that the simplex algorithm seems to be inherently sequential. While there has been some success in parallelization in special cases [8, 20], such as when the number of columns \gg number of rows, all attempts at general-purpose

Table 5: Questionable comparison of simplex and barrier algorithms for solving LPs

	Simplex	Barrier
Basic speed	1	0.6
Warmstart speed-up	$5500\times$	$1 (2-10) \times$
Parallel speed-up	$1(2) \times$	$16+ \times$
Needs crossover	no	yes
Memory requirement	$1 \times$	up to $10 \times$

Table 6: Performance of simplex and barrier algorithms on large instances

Instance	Solver	Method	Thrd	Mem	Iter	Time
hawaii10-130	CPLEX	Simplex	1	6	55,877	762
	Gurobi	Simplex	1	21	175,782	6,967
	CPLEX	Barrier	32	39	130	47,933
	Gurobi	Barrier	32	56	191	43,037
zib01	CPLEX	Simplex	1	7	>15,152,000	>435,145
	Gurobi	Simplex	1	10	10,833,995	166,177
	CPLEX	Barrier	32	38	28	4,953
	Gurobi	Barrier	32	51	34	6,455

parallelization have so far failed [34, 17]. This is in contrast to the barrier algorithm, which parallelizes quite well. The barrier algorithm, however, lacks warmstart capabilities. A speed-up factor of two from warmstart seems to be consistently possible, but ten is the maximum speed-up that seems remotely possible at the moment (see, e.g., [16, 36, 5, 19]). Even worse, the solution provided by the barrier algorithm is not a vertex solution and since this is needed for generation of several of the most common classes of valid inequalities, a crossover [26, 11] procedure has to be performed. This crossover is itself a simplex-type algorithm and therefore sequential. In [30], the authors estimate that the crossover takes up to 20% of the total solution time when using 12 threads. Finally, the memory consumption of the barrier algorithm is higher than that of the simplex algorithm. In certain cases, it may need as much as ten times the amount of memory. Table 5 shows a summary comparison of the simplex and the barrier algorithms based on the above discussion. Numbers in parenthesis indicate what is considered possible without having been generally implemented so far.

The question of whether the simplex or the barrier is the faster algorithm to solve LPs is not new and is difficult to answer. For small instances, the simplex is often faster, while for medium-sized instances the barrier seems to hold an edge. There are two important points. First, it seems the two algorithms are complementary in the sense that the barrier typically performs quite well on instances for which the simplex has difficulties and vice versa. Second, there is still no reliable way to tell in advance which of the two will be faster. Just to give an example, we tested both algorithms on the two instances hawaii10-130 and zib01 with CPLEX 12.2 and Gurobi 4.5. The results are shown in Table 6. The instances were deliberately chosen to show opposing aspects of algorithm performance. We compare the single-thread performance of the simplex to the 32-thread performance of the barrier algorithm. As can be seen, on hawaii10-130, the simplex is the clear winner, while on zib01, the barrier is much faster.

A pivotal question, however, is how much it helped the barrier to be able to use 32

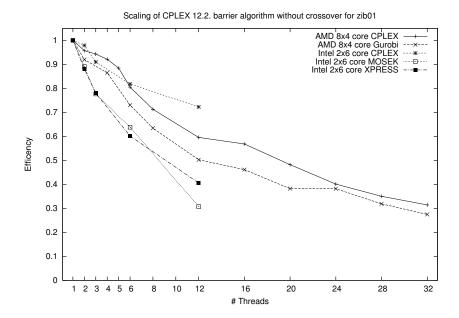


Figure 5: Efficiency of solving zib01 with different barrier solvers / including ordering / no crossover

threads. We solved instance zib01 using several solvers⁴ with different numbers of threads. The runs with up to 32 cores were performed on the same SUN Galaxy 4600 as mentioned before. For the runs with 12 cores, a system with two hexa-core Intel Xeon X5680 CPUs at 3.33 GHz with 32 GB RAM was used. Figure 5 depicts the results. As can be seen, the barrier algorithm scales well in all cases with up to four threads, while with CPLEX, it requires 16 threads to bring down the efficiency to 50%. Nevertheless, with 32 threads, we are down to an efficiency of one third. Interestingly, this is somewhat similar to what we saw in Figure 3 for solving ILPs. One of the reasons could be the limited memory bandwidth of the machine. If this is the case, it will only get worse if more cores are added. As we mentioned earlier, the number of cores is currently increasing much faster than the overall memory bandwidth, which is constant for one CPU. Typically, each core has its own L1 and L2 caches, but the L3 cache and the connection to the memory is shared between all cores.

Looking at the results of several solvers for the MIPLIB 2010 benchmark set, one can observe that the geometric mean of the number of simplex iterations needed to solve the root LP is about 1,500 and the number of iterations needed for reoptimizing the LP relaxation is about 60. Thus, we have an average speed-up factor of roughly 25, which is less than what is commonly thought. One must, however, keep in mind that a low speed-up factor is not necessarily an indication of poor performance, as it may also be due to a low number of simplex iterations in the initial solve. In those cases, the speed-up achieved for reoptimization might be lower than average, although the simplex algorithm is still performing very well. For gmu-35-40, noswot, pigeon-10, and timetab1, the number of simplex iterations to reoptimize is typically below ten. For instances that can be solved with such a small number of iterations, the simplex is usually already faster than the barrier for the initial solve. Empirically, this behavior changes for larger instances,

 $^{^4\}mathrm{CPLEX}$ 12.2.0.2 (www.cplex.com), Gurobi 4.5.0 (www.gurobi.com), MOSEK 6.0.0.106 (www.mosek.com), XPRESS 22.01.03 (www.fico.com/en/Products/DMTools/Pages/FICO-Xpress-Optimization-Suite.aspx)

however. The barrier becomes faster at solving the root node in comparison, but the speed-up ratio for the simplex algorithm increases.

The above leaves two basic options: either use the barrier in order to profit from the parallelization (but give up the benefit offered by reoptimization) or use the simplex and leave 127 of our assumed 128 cores idle on each, assuming that we can only handle one LP relaxation on a single PE due to memory limitations. If we are in fact limited to solving a single LP relaxation on each PE at any one time, the simplex might be the only choice, given its lower memory requirements. However, this gives little hope of utilizing the additional cores efficiently. Though one typically endeavors to utilize all available CPU cycles and leave some memory idle, an abundance of cores may require getting used to the idea of leaving the cores idle and utilizing the memory instead. In other words, it may turn out that the memory, not the available cycles, may be the bottleneck.

Given that only one LP can be solved on a PE, the additional memory to run an ILP solver with iterated DFS node selection is small. Therefore, we can assume this works as described in the previous section, though this might lead to an increased number of B&B nodes.

7.2 Alternative Algorithms for LP

In addition to the simplex and the barrier methods, there are a number of algorithms [7], e.g., Lagrangian relaxation [15], the volume algorithm [4], and bundle methods [18], that can compute lower bounds on the LP optimum and might even converge to it. They usually give lower bounds very quickly, do not need much memory, and are quite suited for large-scale instances. In fact, there have been a number of successes for special applications (see, e.g., [12]). Nevertheless, in the general case, it seems difficult to use these as a replacement for the simplex or the barrier. They typically produce no primal feasible solution and the dual solution is not a vertex solution in general. There might be some hope of using these alternatives for binary problems, but they seem unrealistic for solving general ILPs, i.e., without being able to exploit special structure.

8 Conclusion

The only rules that really matter are these: what a man can do and what a man can't do. Captain Jack Sparrow

We conclude by summarizing these three basic cases:

The instance is small enough to run multi-threaded on a PE. Based on the results of Section 5, an efficiency of $E_c=0.2$ for a 128 core ILP solver can reasonably be assumed. This means we can achieve a speed-up of roughly 25. From Section 6, we assume an efficiency for distributing over many PEs of $E_{pe}=0.1$, which means we achieve roughly a speed-up factor of 800 on 8,000 PEs in steady state. Together, we have:

$$E_c \times N_c \times E_{pe} \times N_{pe} \approx 20,000$$

compared to a sequential run. Since we can run easily on one PE, this means, roughly, we can evaluate as many nodes on the million core machine in one day as we would be able to compute in two years on one PE in steady state. For instances with very large trees, the ramp-up and ramp-down phases of the computation should have a relatively small impact on efficiency.

rabie	<i>(</i> : _	Inabilities	ana	tneir	cures	
HW	C	ıro	SW	cure		

Symptom	HW cure	SW cure
Slow LPs	Faster cores	LP algorithm improvement
Many nodes	More cores	ILP algorithm improvement
Big instance	More memory	Different LP algorithm

The LP relaxation of the instance can be solved on a single PE. In this case, we face the question of whether to use the simplex or the barrier method. As described in Section 7, this depends very much on the instance and the available memory. We can assume the barrier with crossover to run at an efficiency of 0.2, giving us a speed-up of 25 on a 128 cores machine. This is likely about equivalent to the speed-up we get from the simplex running sequentially, due to warmstart. We end up with

$$E_{pe} \times N_{pe} \approx 800.$$

The difference with respect to running on one PE is the same as before, but we compute about 25 times fewer nodes per second. Furthermore, because solving an LP that needs half a terabyte of RAM will likely take at least ten minutes, the whole machine will likely be able to compute at most 15 B&B nodes per second. Hence, the ramp-up and ramp-down phases could begin to impact efficiency.

Solution of the LP relaxation has to be distributed. In this case, a distributed barrier algorithm would currently be the only choice. Since, to our knowledge, this approach has not been implemented yet, we suppose an efficiency of 0.1 for this method. We then end up with

$$N_{pe}/N_{lp} \times 0.1 \times E_{pe} \approx 10,$$

assuming we need eight PEs per LP. Even if we assume that we could solve one distributed LP in 15 minutes, we would have an equivalent performance of 1 B&B node per minute. This would allow us to compute a few thousand nodes before we run out of computing time. Also, there would be very severe ramp-up problems. Furthermore, without a distributed simplex algorithm we will have no cross-over procedure, which will hamper the generation of cutting planes and will lead to an increased number of B&B nodes necessary to solve the problem.

In the same sense, many of the primal heuristics would either have to be implemented in a distributed fashion, with the drawback that they rely on solving special LP subproblems. All kinds of diving heuristics are pretty much out of question with this approach.

It should be noted that solution methodologies for ILP rely very heavily on the ability to solve LPs quickly and it therefore seems highly questionable whether a general-purpose ILP solver for instances that need distributed solution of LPs is useful. In those cases, it seems much more promising to implement specialized methods.

Table 7 give an overview of what change would help to solve which challenges. Faster cores would help in all cases (this was depended upon for decades). Increased numbers of cores may help in cases where the LP solution times are slow and may also help with very large instances, but the latter case is hampered by memory bandwidth constraints, the requirement for sequential LP solution algorithms, and ramp-up/ramp-down issues. Better LP algorithms would help a lot for big instances. So what should we take away from all of this? Unfortunately, the effect of the development of algorithms for ILPs that are considered "better" in the traditional sense

of sequential computing time is usually a reduction in the size of the tree, which actually results in less efficient parallelization. The path to development of more efficiently parallelizable algorithms is thus very unclear. One thing is clear, however. Straightforward parallelization of algorithms developed originally for sequential execution seems to have limited scalability. To move forward, we must begin to think out of the box. It may be that the key is to embrace a completely new solution paradigm that breaks from the traditional strategies we have until now used quite successfully. Rather than drawing any solid conclusions, we end this investigation by posing some challenge questions that may help move us in new directions.

- Most current ILP solvers are designed under the assumption that computing cycles are the main bottleneck. This is not true any more if a million cores are available. What implications does this have on the solver algorithms?
- During the solution of an ILP, there are typically several phases, e.g., the time until the first feasible solution is found or the time until an optimal solution has been discovered but not yet proved optimal. Especially in the case of item 6 from the list given in Section 2, the distribution of time between the phases might substantially change. Again, the question arises, which implications this has on the ILP solver?
- Typically, the time until 1 million active B&B nodes are available is considerable. A similar effect occurs at the end of the computation. What should we do during these so called *ramp-up* and *ramp-down* phases to utilize the available computing resources?
- Decomposition has always been a topic with much potential that is difficult to realize. Might this be the way to go?
- The main obstacle to solving bigger ILM is the solution of the LP subproblems. The simplex method does not scale with the number of cores and the barrier algorithm is not well suited for re-solving LPs as they occur in B&B based ILM solvers. Improvements in this area will directly translate in an increased ability to solve bigger instances.

9 Acknowledgements

The work of Thorsten Koch and Yuji Shinano was supported by a Google Research Grant. We would like to thank the HLRN-II for providing computation time and the HPC department at ZIB for their efforts to make runs with 7,168 cores possible. Finally, we would like to thank Hans Mittelmann for providing the computations on the 12-core system.

References

- [1] T. Achterberg. Scip: Solving constraint integer programs. *Mathematical Programming Computation*, 1(1):1–41, 2009.
- [2] T. Achterberg, T. Koch, and A. Martin. MIPLIB 2003. Operations Research Letters, 34(4):361–372, 2006.
- [3] D. L. Applegate, R. E. Bixby, V. Chvatal, and W. J. Cook. *The Traveling Salesman Problem: A Computational Study*. Princeton University Press, USA, 2007.

- [4] F. Barahona and R. Anbil. The volume algorithm: producing primal solutions with a subgradient method. *Mathematical Programming*, 87:385–399, 2000.
- [5] H. Benson and D. Shanno. An exact primal-dual penalty method approach towarmstarting interior-point methods for linear programming. *Computational Optimization and Applications*, 38:371–399, 2007.
- [6] T. Berthold and M. E. Pfetsch. Detecting orbitopal symmetries. In B. Fleischmann, K. H. Borgwardt, R. Klein, and A. Tuma, editors, *Operations Research Proceedings* 2008, pages 433–438. Springer, 2009.
- [7] D. Bienstock. Approximation Algorithms for Linear Programming: Theory and Practice. CORE Lecture Series. Core, UCL, Belgium, 2001.
- [8] R. Bixby and A. Martin. Parallelizing the dual simplex method. *INFORMS Journal on Computing*, 12:45–56, 2000.
- [9] R. E. Bixby. Solving real-world linear programs: A decade and more of progress. *Operations Research*, 50(1):3–15, 2002.
- [10] R. E. Bixby. Lectures about LP and MIP solving at Combinatorial Optimization at Work II, 2009.
- [11] R. E. Bixby and M. J. Saltzman. Recovering an optimal basis from an interior point solution. *Operation Research Letters*, 15:169–178, 1994.
- [12] R. Borndörfer, A. Löbel, and S. Weider. A bundle method for integrated multi-depot vehicle and duty scheduling in public transit. In M. Hickman, P. Mirchandani, and S. Voš, editors, Computer-aided Systems in Public Transport, volume 600 of Lecture Notes in Economics and Mathematical Systems, pages 3 24, 2008.
- [13] W. Cook, T. Koch, D. Steffy, and K. Wolter. An exact rational mixed integer programming solver. In *Proceedings of the* 15th Conference on Integer Programming and Combinatorial Optimization, pages 104–116, Berlin, 2011. Springer.
- [14] G. Cornùejols, M. Karamanov, and Y. Li. Early estimates of the size of branch-andbound trees. *INFORMS Journal on Computing*, 18(1):86–96, 2006.
- [15] M. L. Fisher. The lagrangian relaxation method for solving integer programming problems. *Management Science*, 50(12):1861–1871, 2004.
- [16] J. Gondzio. Warm start of the primal-dual method applied in the cutting-plane scheme. *Mathematical Programming*, 83:125–143, 1998.
- [17] J. Hall. Towards a practical parallelisation of the simplex method. Computational Management Science, 7:139–170, 2010.
- [18] C. Helmberg and K. Kiwiel. A spectral bundle method with bounds. *Mathematical Programming*, 93:173–194, 2002.
- [19] E. John and E. A. Yildirim. Implementation of warm-start strategies ininterior-point methods for linear programming infixed dimension. *Computational Optimization and Applications*, 41:151–183, 2008.
- [20] D. Klabjan, E. L. Johnson, and G. L. Nemhauser. A parallel primal-dual simplex algorithm. *Operations Research Letters*, 27(2):47–55, 2000.

- [21] T. Koch. Rapid mathematical programming or how to solve sudoku puzzles in a few seconds. In H.-D. Haasis, H. Kopfer, and J. Schönberger, editors, *Operations Research Proceedings* 2005, pages 21–26, 2006.
- [22] T. Koch, T. Achterberg, E. Andersen, O. Bastert, T. Berthold, R. E. Bixby, E. Danna, G. Gamrath, A. M. Gleixner, S. Heinz, A. Lodi, H. Mittelmann, T. Ralphs, D. Salvagnin, D. E. Steffy, and K. Wolter. MIPLIB 2010. *Mathematical Programming Computation*, 3:103–163, 2011.
- [23] T. Koch, T. Achterburg, E. Andersen, O. Bastert, T. Berthold, R. E. Bixby, E. Danna, G. Gamrath, A. Gleixner, S. Heinz, A. Lodi, H. Mittelmann, T. Ralphs, D. Salvagnin, D. Steffy, and K. Wolter. MIPLIB 2010. Mathematical Programming Computation, 3:103–163, 2011.
- [24] V. Kumar and V. N. Rao. Parallel depth-first search, part II: Analysis. *International Journal of Parallel Programming*, 16:501–519, 1987.
- [25] F. Margot. Symmetry in integer linear programming. In M. Jünger, T. Liebling, D. Naddef, G. Nemhauser, W. Pulleyblank, G. Reinelt, G. Rinaldi, and L. Wolsey, editors, *Fifty Years of Integer Programming:* 1958–2008, pages 647–686. Springer, Berlin, 2010.
- [26] N. Megiddo. On finding primal- and dual-optimal bases. ORSA Journal on Computing, 3(1):63–65, 1991.
- [27] O. Y. Özaltin, B. Hunsaker, and A. J. Schaefer. Predicting the solution time of branch-and-bound algorithms for mixed-integer programs. *INFORMS Journal on Computing*, 23(3), 2011.
- [28] C. Phillips, J. Eckstein, and W. Hart. Massively parallel mixed-integer programming: Algorithms and applications. In M. Heroux, P. Raghavan, and H. Simon, editors, *Parallel Processing for Scientific Computing*, pages 323–340. SIAM Books, Philadelphia, PA, USA, 2006.
- [29] E. Pinheiro, W. Weber, and L. Barroso. Failure trends in a large disk drive population. In *Proceedings of the* 5th USENIX Conference on File and Storage Technologies (FAST'07), Berkeley, CA, 2007. USENIX Association.
- [30] E. Rothberg. Barrier is from mars, simplex is from venus. Talk given on 28.9.2010.
- [31] B. Schroeder, E. Pinheiro, and W.-D. Weber. Dram errors in the wild: a large-scale field study. In Proceedings of the eleventh international joint conference on Measurement and modeling of computer systems, SIGMETRICS '09, pages 193–204. ACM, 2009.
- [32] Y. Shinano, T. Achterberg, T. Berthold, S. Heinz, and T. Koch. ParaSCIP a parallel extension of SCIP. Technical Report ZR 10-27, Zuse Institute Berlin, 2010.
- [33] L. A. Wolsey. Integer programming. Wiley-Interscience, New York, NY, USA, 1998.
- [34] R. Wunderling. Paralleler und objektorientierter Simplex-Algorithmus. PhD thesis, Technische Universität Berlin, 1996.
- [35] Y. Xu, T. K. Ralphs, L. Ladányi, and M. J. Saltzman. Computational experience with a software framework for parallel integer programming. *The INFORMS Journal on Computing*, 21:383–397, 2009.

[36] A. Yildirim, Stephen, and S. Wright. Warm-start strategies in interior-point methods for linear programming. SIAM Journal on Optimization, 12:782–810, 2000.