

Deal Logic LinkedIn/Microsoft

WHU Finance Society
WHU Allianz Endowed Chair of Finance

Contact: info@whufinancesociety.org

Website: www.whufinancesociety.org

Date: 25.11.2019 Authors: Nicolas Greul, Tom Widdig

Website: www.whu.edu





Authors' Note

Abstract

After a period of unchallenged market leadership in the segment of PC softand hardware. Microsoft faced increasing pressure from its competitors after 2010. Following this increase Microsoft initiated a new strategic alignment in recent years.

With more than 230 acquisitions Microsoft exhibits an extensive history of M&A transactions. In order to support its strategic shift, Microsoft announced in June 2013 its biggest deal with the acquisition of LinkedIn, bidding \$26.2 billon.

Looking back on Microsoft's deal especially due to history. value destroying deals like the acquisition of Nokia's device segment, experts are sceptical whether Microsoft is able to generate value for shareholders.

After Microsoft Corporation (Microsoft) lost connection to its competitors in the mobile and devices industry, the company attempted to boost its activity in 2013 by the acquisition of Nokia's mobile and device segment. Until 2016 Microsoft had not been able to generate profits from its acquisition of Nokia and faced increasing pressure in the market of PC soft- and hardware. Therefore, the company decided to shift its strategy by focussing on new market segments in order to tackle Microsoft's major competitive disadvantages. These are mainly summarized by the lower offering of apps and services on its mobile devices as well as lower possibilities of device connection for its customers compared to competitors like Apple Inc. and Google Inc.

Facing those disadvantages Microsoft decided to increase activities in the application and service segment to offer its customers a broader range of services, especially increasing the offerings in the productivity segment. In alignment with this shift in strategy Microsoft decided to acquire LinkedIn and initiate the largest deal in its M&A history.

The main rationale behind this acquisition was to merge Microsoft's existing cloud with the accompanying professional network of LinkedIn. The combination of Microsoft's Dynamics Cloud business (a cloud-based application platform combining CRM and ERP along with productivity applications and artificial intelligence tools) with Linkedin Sales Manager (an advanced sales tool aiding sales teams to build and foster customer relationships on the network) allowed Microsoft to enter and challenge the profitable Client Relationship Market. Additionally, LinkedIn allowed Microsoft to monetize over 400 million business professionals as prospective customers.

Combining its productivity suite (general term for office and other software) with LinkedIn, Microsoft is able to boost its addressable market in this segment significantly while adding value to 300 million Windows users, 1.2 billion Office users and 8 million paid Dynamics CRM (part of Dynamics Cloud) users.

However, this deal's implied premium of 48% raised doubts whether Microsoft suffered from the Winner's Curse, having won the acquisition against Salesforce Inc. Therefore, critics argued whether value created by the acquisition justified the significant premium paid. This was also in part due to the fact that that LinkedIn was reporting losses prior and even after the acquisition.

From today's point of view it is still ambiguous whether the premium paid was justified. Certainly, since the acquisition LinkedIn's user base has increased by nearly 50% to 645 million. By the end of 2018, LinkedIn reported a 28% increase in revenue attributed to an improved usability of the app as well as increased user time on the platform. Both companies also seem to have benefited from the integration of LinkedIn's Sales Navigator and Microsoft's Dynamics. From an optimistic perspective this may have only scratched the surface of the potential benefits that Microsoft can utilize from this deal. Yet, it remains to be seen if and to what extent Microsoft can monetize the targeted customer base and its operating profits.





Deal Summary

Summary

| Target | LinkedIn Corporation |
|-----------------------|-----------------------|
| Acquirer | Microsoft Corporation |
| Date, Announ. | 13/06/2016 |
| Date, Effective | 08/12/2016 |
| Deal Attitude | Friendly |
| Consideration | 100% Cash |
| % Held / % Acq. | 0%/100% |
| Deal Value (USDbn) | 26,200 |
| Price, Initial | 131.08 |
| Price, Paid | 196.00 |
| Total Fees (USDbn) | 91.1 |
| Premium, 1d (in %) | 67.1 |
| Premium, 1w (in %) | 66.5 |
| Premium, 4w (in %) | 76.5 |
| | |

Synopsis

- In June 2016, Microsoft announced its intention to acquire LinkedIn, a social network platform specifically designed for connecting business professionals
- Initially, Microsoft and Salesforce, a cloud-based software company, were competing to acquire LinkedIn; ultimately resulting in a bidding war
- While Microsoft offered an all-cash deal from the beginning, Salesforce bid around \$200 per share using a mix of cash and stock
- Due to the potential downside risk associated with a payment in equity by Salesforce, LinkedIn eventually agreed to sell to Microsoft for \$196 per share amounting to a total deal value of \$26.2 billion

LTM Trading Multiples

| | Target | Acquirer | Industry† |
|-----------|---------|----------|-----------|
| EV/Sales | 8.2x | 4.1x | 2.5x |
| EV/EBITDA | 91.2x | 16.0x | 16.8x |
| EV/EBIT | -163.0x | 21.3x | 24.6x |
| P/B | 3.5x | 2.2x | 5.1x |
| P/E | -159.9x | 29.8x | 104.9x |

Rationale

- Until then Microsoft had focused mainly on software and operating systems - the acquisition of LinkedIn broadened its reach in terms of social networking services and professional content
- The acquisition allowed Microsoft to gain from product synergies utilizing LinkedIn data to enhance the capabilities of Microsoft Dynamics business software
- Tying Microsoft's Dynamics CRM with LinkedIn's Sales Navigator allows Microsoft to obtain LinkedIn information of customers and enables a personalized selling approach
- The issuance of debt associated with the financing of the deal helps Microsoft to lower its WACC due to its equity dominated capital structure

Financial Advisors

| Target | Fees | Acquirer | Fees |
|--------------------|------|----------------|------|
| Quatalyst Partners | 55.0 | Morgan Stanley | 32.1 |
| Allen & Co Inc | 4.0 | | |

Sources: Thomson Reuters Eikon

† Of Target, SIC Code 7371 (Data from eValtech)

Microsoft – At A Glance

Recent News

- 11/2019 Microsoft in Al deal with UK chipmaker Graphcore
- **10/2019** Microsoft wins \$10 billion Pentagon cloud contract
- 09/2019 Microsoft shares rise on dividend lift and buybacks boost to \$40 billion
- 07/2019 Microsoft backs OpenAl effort to replicate brain
- **07/2019** Microsoft tops earnings forecasts on cloud growth

News prior to Transaction

- 2016/11 Microsoft-LinkedIn deal raises new competition concerns
- 2016/10 Microsoft shares climb to record high on cloud forecast
- 2016/08 Microsoft sells \$20 billion of debt to fund LinkedIn deal
- 2016/07 Microsoft profit rises into the cloud
- 2016/06 Microsoft recruits help in strategy shift; shifting from operating systems to applications and services that run on top of them

Sources:

Financial Times, Thomson Reuters Eikon

Company Description

- Microsoft is an US-based technology company with business segments including: Productivity and Business Processes, Intelligent Cloud and More Personal Computing
- Besides the production of soft- and hardware it offers an array of services, including cloud-based solutions that provide customers with software, services, platforms, and content, and it provides solution support and consulting services
- Microsoft is listed at 6 stock exchanges including NASDAQ Global Select, BM&F Bovespa SA, Bolsa De Comercio, London Stock, NASDAQ Stock Exchange Global and Frankfurt Stock Exchange

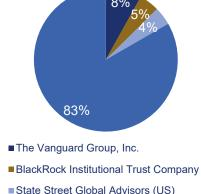
Key Management & Ownership Structure



Satya Nadella **CEO** Since 2014



Amy E. Hood **CFO** Since 2013



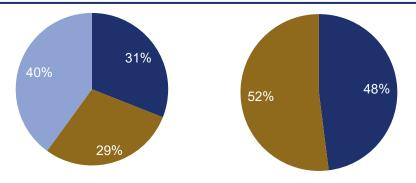
- State Street Global Advisors (US)
- Other Investors

Key Financials

All values in USDbn, except EPS (USD)

| | Pre-deal | Deal year | Post-deal | Current year |
|----------|----------|-----------|-----------|-----------------|
| | 2015A | 2016A | 2017A | 2019F |
| Revenue | 93,580 | 91,154 | 96,571 | 125,843 |
| % growth | 7.8 | (2.6) | 5.9 | 14.0 |
| EBITDA | 17,978 | 25,756 | 28,970 | 42,933 |
| % margin | 19.2 | 28.3 | 30.0 | 34.1 |
| NI | 12,193 | 20,539 | 25,489 | 39,240 |
| % margin | 13.0 | 22.5 | 26.4 | 31.2 |
| EPS | 2.31 | 2.74 | 3.66 | 4.80 |
| | | | | |

Sales FY2018



- More Personal Computing
- Productivity and business processes Other Countries United States
- Intelligent Cloud



LinkedIn – At A Glance

Recent News

- 11/2019 LinkedIn is the best free business advertising for attracting clients (Forbes)
- 11/2019 LinkedIn launches 'Open for Business' feature globally for SMEs
- 10/2019 LinkedIn engagement continues to rise, as per Microsoft's latest performance report (SocialMediaToday)
- 08/2019 LinkedIn fights China's effort to recruit spies in US (FT)

Company Description

- LinkedIn is a social network for professionals which is focused on business-relations and is employment-oriented, with approximately 400 million members in over 200 countries and territories
- The company provides most of its services free of charge. Its paid-services can be divided into three product lines: Talent Solutions (including Hiring, and Learning and Development); Marketing Solutions and Premium Subscriptions
- LinkedIn is based in the US and was prior to the deal listed at the New York Stock Exchange

Key Financials

All values in USDbn, except EPS (USD)

| Z013A Z014A Z015A Revenue 1,529 2,219 2,991 % growth 57.3 45.1 34.8 EBIT 47.8 36.1 (150.9) % margin 3.1 1.6 (5.0) NI 26.8 (15.7) (166.1) % margin 1.8 (0.1) (0.5) EPS 0.23 (0.13) (1.29) | | | | |
|--|----------|-------|--------|---------|
| % growth 57.3 45.1 34.8 EBIT 47.8 36.1 (150.9) % margin 3.1 1.6 (5.0) NI 26.8 (15.7) (166.1) % margin 1.8 (0.1) (0.5) | | 2013A | 2014A | 2015A |
| EBIT 47.8 36.1 (150.9) % margin 3.1 1.6 (5.0) NI 26.8 (15.7) (166.1) % margin 1.8 (0.1) (0.5) | Revenue | 1,529 | 2,219 | 2,991 |
| % margin 3.1 1.6 (5.0) NI 26.8 (15.7) (166.1) % margin 1.8 (0.1) (0.5) | % growth | 57.3 | 45.1 | 34.8 |
| NI 26.8 (15.7) (166.1) % margin 1.8 (0.1) (0.5) | EBIT | 47.8 | 36.1 | (150.9) |
| % margin 1.8 (0.1) (0.5) | % margin | 3.1 | 1.6 | (5.0) |
| | NI | 26.8 | (15.7) | (166.1) |
| EPS 0.23 (0.13) (1.29) | % margin | 1.8 | (0.1) | (0.5) |
| | EPS | 0.23 | (0.13) | (1.29) |

News prior to Transaction

- 11/2016 Microsoft-LinkedIn deal raises new competition concerns
- 08/2016 LinkedIn recovery continues ahead of Microsoft deal
- 07/2016 Bidding war drove up Microsoft's LinkedIn bill
- 06/2016 LinkedIn finds its greatest endorsement in Microsoft deal
- 04/2016 LinkedIn shares rise as profits top estimates

Sources:

Financial Times, Thomson Reuters Eikon

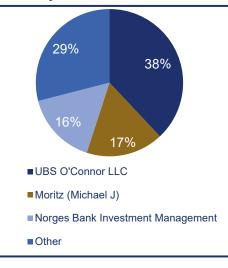
Key Management & Ownership Structure



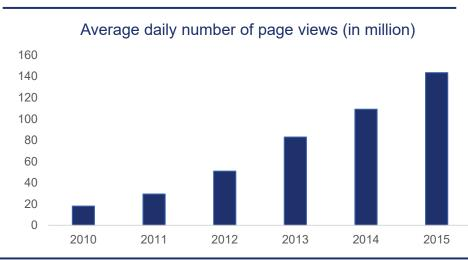
Jeff Weiner CEO Since 2009



Steve Sordello CFO Since 2007



User Traffic



Disclaimer

PRIVATE AND CONFIDENTIAL

This document is being sent to you for your information only by the WHU Finance Society e.V. ("WHU FS") and should not be forwarded to any third party. This document should not be used as a basis for trading in the securities or loans of the companies named herein or for any other investment decision. This document does not constitute an offer to sell the securities or loans of the companies named herein or a solicitation of praxis or votes and should not be contrived as commenting of investment or tax advice. Past performance is not indicative of future results.

The views and opinions expressed may differ from the views and opinions expressed by WHU FS or other departments or divisions of WHU FS and its affiliates. Investors are urged to consult with their financial advisors before buying or selling any securities. WHU FS has no obligation to provide any updates or changes.

Any reference to a specific company or security listed herein does not constitute a recommendation to buy, sell or hold securities of such company nor does it constitute a recommendation to invest directly in any such company. This information should not be construed as research or investment advice regarding a particular security and should not be relied upon in whole or in part in making an investment decision.

Although certain information has been obtained from sources believed to be reliable, we do not guarantee its accuracy, completeness or fairness. We have relied upon and assumed without independent verification, the accuracy and completeness of all information available from public and non-public sources.

Views and opinions expressed are for informational purposes only and do not constitute a recommendation by WHU FS to buy, sell, or hold any security. Views and opinions are current as of the date of this document and may be subject to change, they should not be construed as investment advice.

Certain information set forth in this document contains "forward-looking information", including "future oriented financial information" and "financial outlook", under applicable securities laws (collectively referred to herein as forward-looking statements). Except for statements of historical fact, information contained herein constitutes forward-looking statements and includes, but is not limited to, the (i) projected financial performance of WHU FS; (ii) completion of, and the use of proceeds from, the sale of the shares being offered hereunder; (iii) the expected development of WHU FS's business, projects and joint ventures; (iv) execution of WHU FS's vision and growth strategy, including with respect to future M&A activity and global growth; (v) sources and availability of third-party financing for WHU FS's projects; (vi) completion of WHU FS's projects that are currently underway, in development or otherwise under consideration; (vi) renewal of WHU FS's current customer, supplier and other material agreements; and (vii) future liquidity, working capital, and capital requirements. Forward-looking statements are provided to allow potential investors the opportunity to understand management's beliefs and opinions in respect of the future so that they may use such beliefs and opinions as one factor in evaluating an investment.

These statements are not guarantees of future performance and undue reliance should not be placed on them. Such forward-looking statements necessarily involve known and unknown risks and uncertainties, which may cause actual performance and financial results in future periods to differ materially from any projections of future performance or result expressed or implied by such forward-looking statements.

Although forward-looking statements contained in this document are based upon what management of WHU FS believes are reasonable assumptions, there can be no assurance that forward-looking statements will prove to be accurate, as actual results and future events could differ materially from those anticipated in such statements. WHU FS undertakes no obligation to update forward-looking statements if circumstances or management's estimates or opinions should change except as required by applicable securities laws. The reader is cautioned not to place undue reliance on forward-looking statements.

® Allianz Endowed Chair of Finance & WHU Finance Society e.V. All rights reserved.