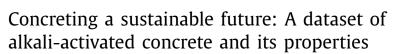


Data Article

Contents lists available at ScienceDirect

Data in Brief

journal homepage: www.elsevier.com/locate/dib





Benjamin Moreno Torres^{a,*}, Christoph Völker^b, Rafia Firdous^c

^a Bundesanstalt für Materialforschung und -prüfung, Technische Universität, Berlin, Germany

^b Bundesanstalt für Materialforschung und -prüfung, Berlin, Germany

^c Technische Universität, Berlin, Germany

ARTICLE INFO

Article history: Received 12 April 2023 Revised 26 July 2023 Accepted 22 August 2023 Available online 28 August 2023

Dataset link: An Alkali-Activated Concrete Dataset for Sustainable Building Materials (Original data)

Keywords: Alkali activated concrete Compressive strength Carbon footprint Fly ash Ground granulated blast furnace slag

ABSTRACT

This data article introduces a dataset comprising 1630 alkaliactivated concrete (AAC) mixes, compiled from 106 literature sources. The dataset underwent extensive curation to address feature redundancy, transcription errors, and duplicate data, yielding refined data ready for further data-driven science in the field of AAC, where this effort constitutes a novelty. The carbon footprint associated with each material used in the AAC mixes, as well as the corresponding CO₂ footprint of every mix, were approximated using two published articles. Serving as a foundation for future expansions and rigorous data applications, this dataset enables the characterization of AAC properties through machine learning algorithms or as a benchmark for performance comparison among different formulations. In summary, the dataset provides a resource for researchers focusing on AAC and related materials and offers insights into the environmental benefits of substituting traditional Portland concrete with AAC.

> © 2023 The Authors. Published by Elsevier Inc. This is an open access article under the CC BY license (http://creativecommons.org/licenses/by/4.0/)

Corresponding author.
E-mail address: benjami.moreno-torres@bam.de (B.M. Torres).
Social media: y @srtoshi (B.M. Torres), g @ChristophVoelk2 (C. Völker)

https://doi.org/10.1016/j.dib.2023.109525

2352-3409/© 2023 The Authors. Published by Elsevier Inc. This is an open access article under the CC BY license (http://creativecommons.org/licenses/by/4.0/)

Specifications Table

Subject	Material Characterization
Specific subject area	Alkali-activated concrete dataset: formulation, material properties, performance metrics.
Type of data	Table
How the data were acquired	The dataset was acquired through a systematic literature review of published studies on alkali-activated concrete (AAC) mixtures by Xi et al. [1] and have been curated and integrated into a singly data set by the authors of this contribution. Data were extracted from experimental results reported in these studies, which were obtained using various instruments and techniques, such as compressive strength tests, flexural strength tests, and material characterization methods. The dataset compilation involved tabular organization of the formulations and their corresponding features. No questionnaires or surveys were used in the data acquisition process.
Data format	Raw
Description of data collection	Data collection involved a systematic literature review of studies on alkali-activated concrete (AAC) mixtures. Formulations and features were extracted from these studies, considering experimental conditions and material properties. Inclusion criteria included relevance, sufficiency, and significance of the studies. Exclusion criteria encompassed interpolated data and inconsistencies. Normalization of data was left to future users.
Data source location	To optimize the space provided in this table, we refer to the raw data in the following link: https://zenodo.org/record/7805018/files/Bibliography.txt?download=1
Data accessibility	Repository name: An Alkali-Activated Concrete Dataset for Sustainable Building
	Materials (Zenodo)
	Data identification number: D.O.I.:10.5281/zenodo.7805018
	Direct URL to data: https://zenodo.org/record/7805018#.ZDUCiXbP2Ul

1. Value of the Data

- The dataset provides a comprehensive and organized compilation of alkali-activated concrete (AAC) formulations and features, serving as a valuable reference for researchers, engineers, and industry professionals.
- The dataset benefits stakeholders in the AAC community, including material scientists, engineers, construction industry professionals, and researchers focusing on sustainable construction materials.
- The data can facilitate the identification of research gaps, serve as input for machine learning algorithms (MLAs) to predict AAC properties, and assist in designing new AAC formulations with enhanced performance.
- Industry professionals can use the dataset as an objective benchmark for comparing the performance of AAC mixtures, thereby promoting consistent advancements in AAC technology.
- The dataset's organization facilitates further analysis and exploration, enabling the development of new experiments, optimization strategies, and environmentally friendly concrete solutions.

As a baseline resource, the dataset has the potential to inspire future revisions and expansions, leading to a continually evolving and up-to-date knowledge base for the AAC community.

2. Objective

Concrete is the most used building material globally, and the production of its main component, cement, accounts for approximately 8% of worldwide CO₂ emissions [2]. In response, the

3

construction industry has pursued sustainable alternatives to building materials to reduce its environmental impact. AAC has emerged as a promising alternative, offering the potential to significantly decrease CO₂ footprint compared to ordinary Portland concrete (OPC) [3]. To harness the advantages of AAC and facilitate its adoption, it is imperative for the research community to understand the relationships among its components, curing processes, and mechanical properties. Data-driven solutions have become crucial in unlocking AAC's potential and fostering innovative, eco-friendly construction practices [4,5]. Although it is explicitly recognized here that the scope of the present compilation does not encompass the latest advancements in this field, the selection criteria for both the compilation and the process that enhances this data publication were carefully considered. While recognizing the important contributions and advancements in the field as indicated by recent studies, the scope of the present compilation is primarily focused on optimizing data utility for the AAC research community. This involves careful curation, standardization, and presentation of a comprehensive dataset, rather than providing a comparison of our results with the latest research findings. We believe that this clear focus adds value to our publication and promotes reproducibility and reusability of the data.

In compliance with the FAIR initiative¹, which delineates the optimal conditions for data utilization in scientific research, this article presents a comprehensive dataset on AAC formulations and properties, acting as a resource for both researchers and industry professionals. Prior to its assembly, a meticulous survey was conducted to ascertain the existence of analogous datasets, and the absence thereof substantiated the need for this compilation. The dataset is designed to bridge the gap between experimental observations and practical applications of AAC by offering an interoperable dataset that overcomes challenges posed by the diversity of testing methods and research objectives. It encourages the use of MLA to predict AAC properties, streamlining the design process, optimizing material selection, and facilitating AAC integration into construction projects. The dataset enables AAC formulation comparison and promotes the use of these materials. It also lays the groundwork for future research in the AAC field and fosters collaboration among researchers, material scientists, and industry stakeholders. This study holds importance in its provision of a high-quality, ready-to-use dataset for the AAC research community, requiring minimal manipulation for application in various data-intensive research areas, including but not limited to, algorithm development, machine learning model training, and theoretical validation.

3. Data Description

The data used in this work is a compilation of alkali-activated concrete formulations and corresponding compressive strengths from [1]. The underlying data have been integrated into a single table and has been enriched with CO_2 footprints calculated from CO_2 values of constituents obtained from the literature. Compressive strength and CO_2 emissions are critical properties for selecting concrete for various applications. While the dataset primarily focuses on strength measures, it also includes additional properties where available. Several studies in our dataset have investigated other crucial characteristics of alkali-activated concrete such as porosity, abrasion, and workability. These attributes are included wherever possible to enrich the dataset, albeit their representation may not be as extensive as desired. Increased focus on these properties in future research would certainly contribute to a more comprehensive understanding of the material. The data can be accessed in [6].

Table 1 provides an overview of the dataset, including the original references, number of mixes, binder types, shape of specimens, and their age at compression test. The dataset comprises over 1630 materials, each described by common features, corresponding compressive strength values from the laboratory, and the calculated carbon footprint. The features can be grouped into nine categories, presented in the format (Number of features of the category) Name of the category: Description of the category:

¹ https://www.go-fair.org/fair-principles/.

Table 1

Brief summary of the number and type of AAC mixes provided by each reference.

ldx Range	Authors & Year	Nr of mixes	Types of Mixing	ł	GGBFS	SF	MK	OSCM	EA+OSCM	GGBF5+MK	FA+SF	GGBFS+OSCM	OPC+FA	FA+MK	FA+GGBFS+OSC M	FA+GGBFS+MK	GGBF5+SF	Specimen shapes	Age at compression test
{1,128}	Hardjito and Rangan, 2005	126	FA	126			Ì	Ì	Í	Ĺ	Ĺ		Ĺ					Cylinder	various
129	Fernandez-Jimenez et al., 2006	1	FA	1			4	_	÷	1	⊢							Cube	28 days
(130,132) (133,14)	Sumajouw and Rangan, 2006 Olivia et al., 2008	3	FA FA	3		-	+	-	÷	÷	-	-	-	-	-			Cylinder Cylinder	min. 5 days 7 and 28 days
(133,14) (141,146)	Adam, 2009	6	FA // GGBFS // FA+GGBFS	8	3		+		÷	÷	-		⊢					Cylinder	7 and 28 days various
(147,15)	Reddy, 2010	4	FA	4	H		T	T	T	T	E		F					Cube	various
(151,156)	Wongpa et al., 2010	6	FA+OSCM						e		h		h					Cylinder	various
(157,166)	Ahmed et al., 2011	10	FA	10					Т	T								Cube	3 days
(167,191)	Diaz-Loya et al., 2011	25	FA	25														Cylinder	3days
(192,199)	Memon et al., 2011	8	FA	8			4	_	÷	1	⊢							Cube	various
(200,209) (218,226)	Nuruddin et al., 2011 Olivia and Nikraz, 2011	10 9	FA FA	10 9	-	-	-	-	۳	+-	-	-	-	-	-	-		Cube	3 days various
(227,229)	Pan et al., 2011	3	FA	3	H		+	-	÷	÷	⊢		⊢					Cylinder	28 days
(230,238)	Bernal et al., 2012	9	GGBFS // GGBFS+MK	H	3		T	T	T	6	E		F					Cylinder	various
(239,244)	Chi, 2012	6	GGBFS		6				t	t	t		h					Cylinder	various
(245,332)	Joseph and Mathew, 2012	88	FA	88					Ι									Cube	7 days
(333,341)	Kusbiantoro et al., 2012	9	FA // FA+OSCM	3					e									Cylinder	various
(342,35)	Olivia and Nikraz, 2012	9	FA	9			4	_	÷	-	1		L					Cylinder	7 and 28 days
(361,365) (366,377,1)*	Demie et al., 2013 Jevasebar et al., 2013	5	FA FA	5				-	P	۳	F		F	P			P	Cube Cylinder + Cube	various 7 days
(366,377_1)*	Jeyasehar et al., 2013 Kar and Halabe, 2013	24	FA // GGBFS // FA+GGBFS	24	3			- 1	5									Cylinder + Cube Cylinder	7 days various
(378,398) (399,405)	Sundar Kumar et al., 2013	7	FA // GGBFS // FA+GGBFS	2	2		1		_	f	۲		F	F			Ħ	Cube	28 days
(406,411)	Lee and Lee, 2013	6	FA+GGBFS	É					5	t	t		t				t	Cylinder	various
(412,415)	Memon et al., 2013a	4	FA	4					T	Ē	Ē							Cube	various
(416,419)	Memon et al., 2013b	4	FA // FA+SF	1							3							Cube	various
(420,424)	Patankar et al., 2012	5	FA	5					Ľ									Cube	7 days
(425,428)	Rashad, 2013	4	FA // FA+GGBFS	1			-			+	-		-					Cube	various
(429,431)	Sarker et al., 2013	3	FA FA	3	-		-	-	÷	-	-		-	-		_	-	Cylinder	28 days
(432,48)	Shrestha, 2014 Vora and Dave, 2013	49	FA FA	49 17			-	-1-	÷	17	-	-	H	H	-			Cylinder Cube	various 1 day
(498,538)	Barnard, 2014	41	FA // FA+GGBFS	1	Η			4	0	-	-		H	H				Cube	7 and 28 days
(539,545)	Brandão Ferreira et al., 2014	7	FA	7			Т	T	T	T	E		Г					Cube	28 days
(546,551)	Krishnaraja et al., 2014	6	FA // FA+GGBFS	1					t	t			h					Cylinder + Cube	7 and 28 days
(552,575)	Kumar, C., 2014	24	FA	24					Τ									Cube	1 day
(576,585)	Nagral et al., 2014	10	FA+GGBFS					1										Cube	3 and 7 days
(586,593)	Nath and Sarker, 2014	8	FA // FA+GGBFS GGBFS	1	12		-			-	-		_	_			-	Cylinder	various
(594,605) (606,611)	Kathirvel and Saravana, 2014 Yusuf et al., 2014a	12	GGBFS GGBFS+OSCM		12		-	-	۲	+-	-	6	H	-	-	-	-	Cube Cube	various 3 days
(612,625)	Yusuf et al., 2014b	14	GGBFS+OSCM						t	t		14	h					Cube	3 days
(626,63)	Yusuf et al, 2014	5	GGBFS+OSCM				П	Т	Т	Т	Г	5	Г				Г	Cube	various
(631,647)	Albitar et al, 2015	17	FA	17					Τ									Cylinder	3 days
(656,659)	Aravindan, S, 2015	4	FA+GGBFS					_	1									Cube	various
(660,668)	Behfarnia et al, 2015	9	GGBFS		9		-	-	÷	+	-		-	-			-	Cube	7 and 28 days
(669,677) (678,696)	Bidwe and Hamane, 2015 Gunasekara et al, 2015	9	FA	9 19			-	-	÷	÷	-		H	-			-	Cube	3 and 28 days
(717.723)	Nath and Sarker. 2015	7	FA // OPC+FA	19			-		Ŧ.	t.	17		6	H				Cylinder Cylinder	28 days various
(724,73)	Okoye et al, 2015	7	FA // MK // FA+MK	1			1		t	÷			Ť	5				Cube	various
(734,757)	Omar and Abd Elhameed, 2015	24	FA	24				Т	Т	Т	Г		Г				Г	Cube	various
(758,769)	Kathirvel and Vaithianathan, 2015	12	GGBFS // GGBFS+MK	3					Τ	9								Cube	7 and 28 days
(770,773)	Ramani and Chinnaraj, 2015	4	GGBFS // GGBFS + OSCM		1							3						Cube	various
(774,782)	Shojaei et al, 2015	9	GGBFS		9				Ψ	۳	P		P	P			P	Cube	7 and 28 days
(783,794) (795,799)	Topark-Ngarm et al, 2015 Vignesh and Vivek, 2015	12	FA FA // FA+GGBFS	12	H		-		÷	÷								Cylinder Cube	7 and 28 days 7 and 28 days
(795,799) (800,801)	Wardhono, A, 2014	2	FA // FAHGUBES	1	1				Ŧ	۲	۲	-	F	F			۲	Cylinder	7 and 28 days various
(802,805)	Xie and Ozbakkaloglu, 2015	4	FA	4					t				h					Cylinder	various
(806808)	Abhilash et al, 2016	3	FA+GGBFS					T		Ē	Г		Г					Cube	various
(809,825)	Aliabdo et al, 2016 (a)	17	FA // OPC+FA	5									12					Cube	7 and 28 days
(826,839)	Aliabdo et al, 2016 (b)	14	FA	14					Г	Г	Ē		Ľ					Cube	7 and 28 days
(840,842)	Assi et al, 2016	3	FA	3					Ŧ	Į.	F		P					Cylinder	7 days
(843,846)	Castel et al, 2015 Haddad and Alshbuol, 2016	4 25	FA+GGBFS+OSCM OSCM		H		-	25	÷	÷					4			Cylinder	28 days
(847,871)	Haddad and Alshbuol, 2016 Jawahar and Mounika, 2016	25	GGBFS // FA+GGBFS	۲	1					F	۲		F	F			F	Cube Cube	various various
(875,879)	Muthadhi et al, 2016	5	FA	5	÷					Þ	t							Cube	various
(880,897)	Nagalia et al, 2016	18	FA	18				T	T	T	Г		Г	F			П	Cylinder	7 days
(898,906)	Nguyen et al, 2016	9	FA	9														Cylinder	7 days
(907,919)	Noushini et al, 2016a	13	FA+GGBFS+MK						Τ	Γ						13		Cylinder	various
(921,932)	Noushini and Castel, 2016b	12	FA+GGBFS+MK						Į.	F						12		Cylinder	28 days
(933,937)	Okoye et al, 2016	5	FA // FA+SF	1			_	-	÷	Ŀ	4							Cube	various
(938,942) (943,951)	Pavithra et al, 2016	5	FA MK	5			9		۳	۳	P		P	P			P	Cube Cube	28 and 90 days 7 days
(943,951) (952,978)	Pouhet and Cyr, 2016 Rajarajeswari and Dhinakaran, 2016	9 27	GGBFS		27		9		÷	t.								Cube	7 days various
					11				44				12						
(952,978) (979,994)	Shehab et al, 2016	16	OPC+FA				1	- L					16	I .		I	1.1	Cube	7 and 28 days
	Shehab et al, 2016 Shinde and Kadam, 2016	16 9	OPC+FA FA	9					þ	h			16				┢	Cube Cube	7 and 28 days 28 days

(continued on next page)

Table 1 (continued)

ldx Range	Authors & Year	Nr of mixes	Types of Mixing	FA	GGBFS	s	MK	OSCM	FA+GGBFS	FA+OSCM	GGBFS+MK	FA+SF	GGBFS+OSCM	OPC+FA	FA+MK	FA+GGBFS+OSC M	FA+GGBFS+MK	GGBFS+SF	Specimen shapes	Age at compression test
(1009,102)	Venkatesan and Pazhani, 2016	12	GGBFS // GGBFS+OSCM	3	Γ	Γ							9						Cube	various
(1021,1038)	Vinai et al, 2016	18	FA+GGBFS	Г	Γ	Γ	П		18									П	Cube	various
(1039,1042)	Gunasekara et al, 2016	4	FA	4															Cylinder	various
(1043,107)	Hadi et al, 2017	28	GGBFS // GGBFS+FA // GGBFS+MK // GGBFS+SF	Г	10	Γ	П		6		6							6	Cylinder	-1043.107
(1071,1073)	Hung, 2017	3	FA	3														П	Cylinder	28 days
(1074,1145)	Ibrahim et al, 2017	72	OSCM	Г	Г	Г	П	72										П	Cube	1 day
(1146,1153)	Manickavasagam and Mohankumar, 2017	8	FA	8	Γ	Γ												П	Cube	28 days
(1154,1196_1)*	Mehta and Siddique, 2017a	50	FA // OPC+FA	38	Γ		П							12				П	Cylinder + Cube	various
(1197,12)	Mehta and Siddique, 2017b	4	FA // OPC+FA	1										3				П	Cube	various
(1201,1216)	Mehta et al, 2017	16	OPC+FA	Г	Г	Г	П							16				П	Cube	7 days
(1217,1221)	Nath and Sarker, 2017a	5	FA // OPC+FA // FA +GBFS	1					1					3				П	Cylinder	28 and 90 days
(1222,1224)	Nath and Sarker, 2017b	3	FA // FA+GGBFS	1	Г	Г	П		2									П	Cylinder	28 and 90 days
(1227,123)	Prakash, 2017	4	FA	4														П	Cylinder	28 days
(1231,1269)	Rafeet et al, 2017	39	FA // FA+GGBFS	9	Г	Г	П		30									П	Cube	various
(1270,1272)	Ramujee and PothaRaju, 2017	3	FA	3															Cube	28 days
(1273,1296)	Sharma et al, 2017	24	FA	24	Г	Г	П						_					П	Cube	7 days
(1297,1306_1)*	Takekar and Patil, 2017	20	FA // GGBFS // FA+GGBFS	4	4				12										Cylinder + Cube	various
(1307,1308)	Wardhono et al, 2017	2	FA // GBFS	1	1	Г	П						_					П	Cylinder	various
(1309,1314)	Hongen et al, 2017	6	FA // OPC+FA	2										4					Cylinder	various
(1321,1336)	Al-Tais and Annapurna, 2018	16	FA+OSCM // GGBFS+OSCM	Г	Г	Г	П			11			5					П	Cube	28 days
(1337,1376)	Chithambaram et al, 2018	40	FA	40															Cube	various
(1377,1385)	Ding et al, 2018	9	GGBFS // FA+GGBFS	Г	1	Г	П		8				_					П	Cylinder	various
(1386,1398)	Fang et al, 2018	13	FA+GGBFS	t		h			13									H	Cube	various
(1399,1595)**	Mallikarjuna Rao and Gunneswara Rao, 2018	86	FA+GGBFS	Г	Г	Г	П		86							_		П	Cube	28 days
(1597,1603)	Mehta and Siddique, 2018	7	GGBFS+OSCM	t									7						Cylinder	various
(1604,1639)	Nagaraj V. K. and Venkatesh Babu, 2018	36	FA+GGBFS	Г	Г	Г	П		36							_		П	Cube	various
(1640,1657_1)*	Oyebisi et al, 2018	36	GGBFS // OSCM // GGBFS+OSCM	t	6			6					24						Cylinder + Cube	7 and 28 days
(1658,1681)	Phoo-ngernkham et al, 2018	24	FA	24	Г	Г	П						_			_		П	Cylinder	28 days
(1682,1712)	Rai et al, 2018	31	FA	31															Cube	28 days
(1713,1717)	Reddy et al, 2018	5	FA+GGBF5	Г	Г	Г	П		5				_					П	Cube	28 and 56 days
(1718,1729)	Zhang et al, 2018	12	FA // OPC+FA	6										6					Cube	various
(1730,1756)	Aliabdo et al, 2019	27	GGBFS	T	27	Г	П						_			_		П	Cube	7 and 28 days
				1														H		
	TOTAL	1630		825	124	•	10	103	326	23	21	~	73	78	2	4	25	9		
* In the orig tests and cy	ns: FA- Fly Ash // GGBFS- Ground Granulated Bli inal indices, it occasionally occurred that a sing lindrical specimens for tensile tests). To facilitat d to exclude formulations with features derived	e formulation e the future i	n (row) included both cylindrical and cubic sp use of this data, we decided to duplicate thes	ecim e ind	ens, ices	eac by i	:h co appe	rres ndii	pon ng "	ding	; to i	diffe	rent f	type	s of	tests	(e.g.	cubi	specimens for	compression

- 1- (3 features) Identification Features. Idx_Sample corresponds exactly with the same numeration used by [6] and acts as universal identifier for every AAC formulation. Ref. corresponds to the reference number used in this document where the mix is sourced. Should there be any internal identifier for the AAC mix in the reference, it is recorded in the Mixture Code in Ref.
- 2- **(98 features) Binder Oxides Composition**. Molecular composition of the binder powder given in weight percent, providing information on the chemical reactivity of the constituents. In instances where more than one binder is employed, the weighted ratio is computed for each oxide molecule, and the breakdown for every type of molecule is presented for each binder source. These breakdowns employ the 13 more common oxides to describe the chemical composition for the binder, together with the Loss on Ignition when available.
- 3- **(14 features) Binder Structure, Content and Density**. This category covers the specific surface area and specific gravity of the precursors. Weights and density of each type of precursor, namely fly ash (FA), ground granulated blast furnace slag (GGBFS), metakaolin (MK), silica fume (SF), other supplementary cementitious materials (SCM) and ordinary Portland concrete (OPC), are included.
- 4- (5 features) Aggregate Amount and Density. This category includes the weights and density of coarse and fine aggregates as well as their quantity per cubic meter of concrete. The Total aggregates (kg in 1m3 mix) feature, although redundant, is preserved to avoid an extra step in case this feature is of interest.

- 5- (13 features) Alkali Activator Content and Concentration. Across all reference sources, the activator is a mix of sodium hydroxide [Na(OH)] solution and sodium silicate [Na₂SiO₃] solution. The specific gravity of both, the amount (kg per 1m3 of AAC mix) and chemical percentage composition of the activator constituents are described, together with the molar concentration of the Na(OH) solution.
- 6- (3 features) Workability Features. Amount of additional water and/or superplasticizer indicated. This includes the total amount of water in the concrete mix.
- 7- **(4 features) Curing Features**. Curing process described quantitatively, with nonquantitative characteristics discarded except for Final curing temperature where values like "Oven", "Ambient", "External exposure" or "Sealed outdoor" are preserved.
- 8- (3 features) Sample Dimensions. This category specifies the side length for cubic specimens and height and diameter for cylindrical specimens.
- 9- (108 features) Properties of Fresh Mix and AAC Specimens. This category includes mechanical and structural properties of the cured specimen, as well as workability, porosity measures and setting time of fresh mix.
- 10- (1 feature) CO₂ footprint. The carbon dioxide (CO₂) footprint for each mixture has been quantified using the methodology outlined in [7] and further augmented by integrating a linear regression analysis of the CO₂ footprint attributed to oven curing, as derived from [3].

4. Experimental Design, Materials and Methods

Data validation and curation. The methodology employed in the data validation and curation process involved a carefully executed workflow that ensured the creation of a comprehensive, accurate, and user-friendly dataset for further research and analysis in the field of AAC. Several methodological aspects were adopted from the original compilation by [1], including the selection of relevant papers and the time period determining that selection. This work enhances the approach of [1] by refining the dataset and addressing any inconsistencies, thereby amplifying its utility and value for the research community. The process aimed to develop a unified approach for assessing influential factors on the hardened properties of AAC in an assigned curing regime, using both sufficiency (quantity) and significance (quality) as selection factors for choosing pertinent AAC studies.

The process began with the elimination of redundant features such as columns representing equivalent information, simplifying the dataset and discarding unnecessary data points. Fields facilitating future use, such as "Total Aggregate" and complementary percentages, were preserved to ensure that the dataset remains user-friendly and informative.

Outliers were subsequently identified and carefully examined in the original reference source, with potential transcription errors corrected to maintain accuracy throughout the dataset. In cases where multiple binders were used, the molecular compositions were reviewed, and the weighted sum was calculated to provide a comprehensive understanding of the binder's impact on the AAC properties.

As the process unfolded, repeated mixtures appearing in different studies were detected, and duplicate entries removed to avoid redundancy. This step was essential in preserving the dataset's integrity and ensuring the uniqueness and value of the information provided.

The dataset's accuracy was further improved by inspecting specimen dimensions and the timing of compression tests, ensuring data consistency and reliability. Additionally, all unit consistency was verified, ensuring uniformity across the dataset and facilitating ease of use for future researchers and industry professionals.

Finally, mixtures resulting from numerical interpolations were excluded from the dataset, as they may not accurately represent real-world applications and could potentially skew the dataset's overall relevance and applicability.

By executing this extensive workflow as a fluent process, the data validation and curation methodology resulted in a dataset that is not only comprehensive and accurate but also provides

Table 2

CO₂ footprint for constituent materials in (tones of CO2)/(tones of constituent material).

	OPC	Fly Ash	GGBFS	Silica Fume	Metakaolin	Aggregates	Superpla- sticizer			Sodium silicate dry
w (t/t)	0.84	0.004	0.052	0.014	0.33	0.0048	1.88	1.915	0.36	1.222

valuable insights and information for the ongoing research and development efforts in the field of AAC.

For the calculation of the carbon footprint of each AAC mixture, the footprint associated with both the production/extraction of the constituent materials and the oven curing of some mixtures has been considered. Both factors are summarized according to the following heuristic equation:

$$CO_2 \text{ emissions } \left(\frac{t}{m^3}\right) = \sum_i w_i \cdot m_i + (0.6417 \cdot T - 16.0417) \cdot t$$

where:

 w_i CO₂ emissions (t) to produce 1 ton of the mix component i

m_i Mass of a mix component i in t/m3 of fresh mix

T Heat curing temperature if higher than 25°C; otherwise, t is set to zero

t Curing time expressed in days

The first part of the equation sums the carbon footprint \mathbf{w}_i weighted with the mass of the individual precursor materials \mathbf{m}_i . [7] provide the values shown in Table 2.

Limitations. The compilation, which covers a limited time period, is not exhaustive and might inadvertently omit relevant studies. The publication of this dataset is expected to prompt its review and augmentation by the research community.

Representing the curing process of alkali-activated concrete mixtures in a tabular form is challenging due to the absence of a universally accepted sequence of curing steps and the complexity of tabular representation. The approach adopted in this dataset is streamlined, concentrating on temperature and duration as the principal factors affecting curing, but it might entail notable omissions. While the detailed descriptions of the curing process in most studies facilitate repeatability, they also accentuate the significant variation in the presentation of curing procedures, which is critical for ensuring the performance attributes of the construction material. Consequently, certain specific elements of the curing process, such as the resting phase prior oven inclusion or the conditions during the resting phase, may not be comprehensively represented in the dataset.

The dataset incorporates estimated carbon footprint calculations for each specimen drawing on existing sources [7] and [2]. Nonetheless, this simplified model does not consider certain factors, such as the influence of material transportation or the disparities between mass production and controlled laboratory production, due to the lack of pertinent data. Future research could concentrate on refining the modeling and computation of these factors, along with other environmentally significant aspects concerning the features of each mixture, to yield a more holistic understanding of the environmental ramifications (Figs. 1 and 2)

Data usage. This dataset is a crucial element in the effort to create a fundamental benchmark for use by diverse stakeholders within the AAC community. In material characterization, the dataset serves two main purposes: facilitating the identification of research gaps and supplying input for algorithms dedicated to developing predictive models. For the industrial sector, the dataset acts as an objective standard for comparing the performance of AAC concretes, thereby encouraging consistent progress across diverse domains.

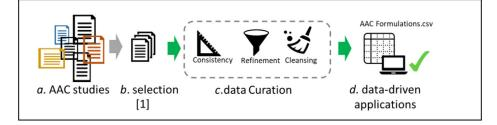


Fig. 1. Graphical Abstract. From left to right: **a.** represents the set of research papers that study the different features of AAC. [1] Selected in **b.** a subset of these papers that served their research goals. The interest of this compilation in the AAC community made the **c.** data curation process worth the effort. The format of the data is ready for the **d.** data-driven applications.

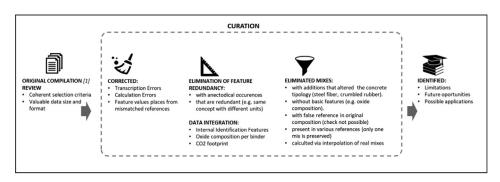


Fig. 2. Flowchart. From left to right: The original compilation has desirable characteristics but is not directly re-usable. Into the curation concept we include, from a general overview, the steps present in the area of the figure marked as "curation". This process allowed the identification of the limitations of the curation process (in terms of time and resources and final degree of reliability), the opportunities that the publication of the data can provide in terms of the inclusion of new mixes, and also the possible application of the data into data analysis / machine learning workflows.

The dataset ensures uniformity in the presentation of each feature by adhering to consistent units of measurement. However, it is recommended that future users of this dataset normalize the features to mitigate any bias in their significance when employed in predictive models. Within concrete production, kilograms per cubic meter is the prevalent unit for denoting material quantities in mix formulations, and this dataset conforms to this practice while utilizing the international metric system for all other units. The dataset is primarily an accumulation, so not all features are present for every formulation. To achieve internal consistency, users of the dataset need to conduct a filtering and selection process according to their specific needs.

Ethics Statements

Not applicable.

Statement

During the preparation of this work the author(s) used ChatGPT in order to improve the English grammar and avoid spelling mistakes. After using this tool/service, the author(s) reviewed and edited the content as needed and take(s) full responsibility for the content of the publication.

Data Availability

An Alkali-Activated Concrete Dataset for Sustainable Building Materials (Original data) (Zenodo).

CRediT Author Statement

Benjamin Moreno Torres: Methodology, Validation, Data curation, Writing – original draft, Writing – review & editing; **Christoph Völker:** Conceptualization, Writing – review & editing, Supervision, Project administration; **Rafia Firdous:** Data curation, Writing – review & editing.

Acknowledgments

We would like to extend our sincere gratitude to research group led by Xie in [1] for their initial efforts that were the inspiration for the data presented in this dataset. Their rigorous work has significantly contributed to the advancement of research in alkali-activated concrete and has provided a solid foundation for our study. We truly appreciate their dedication to the alkali activated concrete research.

This research receive grant from funding of the European Union's Horizon Europe research and innovation programme under grant agreement N° 101056773, REINCARNATE.

Declaration of Competing Interest

The authors declare that they have no known competing financial interests or personal relationships that could have appeared to influence the work reported in this paper.

References

- T. Xie, P. Visintin, X. Zhao, R. Gravina, Mix design and mechanical properties of geopolymer and alkali activated concrete: review of the state-of-the-art and the development of a new unified approach, Construct. Build. Mater. 256 (2020) 119380, doi:10.1016/j.conbuildmat.2020.119380.
- [2] R.M. Andrew, Global CO₂ emissions from cement production, Earth Syst. Sci. Data 10 (1) (2018) 195–217, doi:10.5194/ essd-10-195-2018.
- [3] K.-H. Yang, J.-K. Song, K.-I. Song, Assessment of CO2 reduction of alkali-activated concrete, J. Clean. Prod. 39 (2013) 265–272, doi:10.1016/j.jclepro.2012.08.001.
- [4] Z. Li, et al., Machine learning in concrete science: applications, challenges, and best practices, npj Comput. Mater. 8 (1) (2022) Art. no. 1, doi:10.1038/s41524-022-00810-x.
- [5] C. Völker et al., Green building materials: a new frontier in data-driven sustainable concrete design. 2023. doi:10.13140/ RG.2.2.29079.85925.
- [6] B.M. Torres, C. Völker, R. Firdous, An alkali-activated concrete dataset for sustainable building materials, Zenodo (2023), doi:10.5281/zenodo.7805018.
- [7] A. Alsalman, L.N. Assi, R.S. Kareem, K. Carter, P. Ziehl, Energy and CO₂ emission assessments of alkali-activated concrete and ordinary Portland cement concrete: a comparative analysis of different grades of concrete, Clean. Environ. Syst. 3 (2021) 100047, doi:10.1016/j.cesys.2021.100047.